



RoHS Compliant

Model RFP-20-50TPC-S

Half Flange Termination 20 Watts, 50Ω



Features:

- DC 6.0 GHz
- 20 Watts
- BeO Ceramic
- Welded Silver Leads
- Non-Nichrome Resistive Element
- Low VSWR
- 100% Tested
- RoHS Compliant

General Specifications

Resistive Element Thick film

Substrate Beryllium oxide ceramic

Cover Alumina Ceramic

Mounting Flange Copper, Nickel plated per QQ-N-290

Lead(s): 99.9% pure silver (.006 thick)

Operating Temperature -55 to +150°C (see chart)

Electrical Specifications

V.S.W.R:

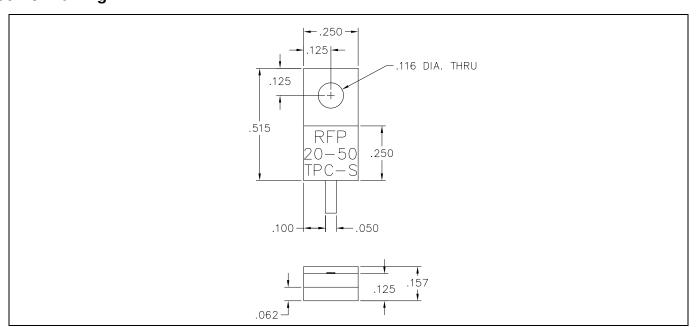
Resistance Value:50 ohms, \pm 5%Frequency Range:DC - 6.0 GHzPower:20 Watts

Notes: Tolerance is ± 0.010 ", unless otherwise specified. Designed to meet of exceed applicable portions of MIL-E-5400. All dimensions in inches. Lead length 0.150" minimum.

1.25:1

Specifications subject to change without notice.

Outline Drawing



20-50TPC-S (097) Rev B



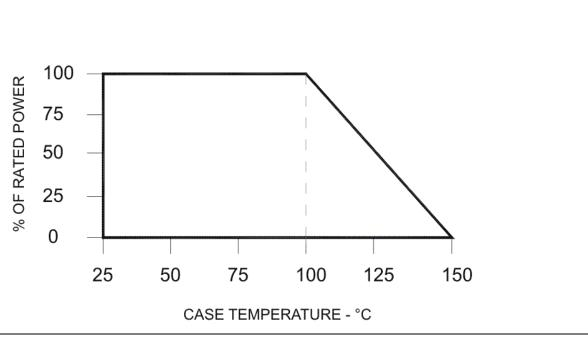
USA/Canada: Toll Free: Europe: (315) 432-8909 (800) 544-2414 +44 2392-232392

Model RFP-20-50TPC-S

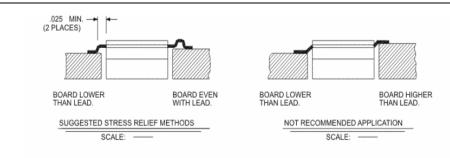








Suggested Mounting Procedures



- 1. Make sure that the devices are mounted on flat surfaces (0.001" under the device) to optimize the heat transfer.
- 2. Drill & tap the heatsink for the appropriate thread size to be used.
- 3. Coat the heatsink with a minimum amount of high quality silicone grease (0.001" max. thickness).
- 4. Position the device on mounting surface and secure using socket head screws, flat & split washers. Torque screws to the appropriate value. Make sure that the device is flat against the heatsink. (Care should be taken to avoid upward pressure of the leads toward the lid.
- 5. Solder leads in place using an adequate solder with a controlled temperature iron.

20-50TPC-S (097) Rev B



(315) 432-8909 (800) 544-2414 +44 2392-232392

