


# 2-Pol Filter for GPS

**Data Sheet** 

Filter B69812N1577C403



## Features

- SMD filter consisting of coupled resonators with stepped impedances
- (NdBa)TiO<sub>3</sub> ( $\varepsilon_r = 88 / TC_f = 0 \pm 10 \text{ ppm/K}$ ) with a coating of copper (10µm) and tin (>5µm)
- Excellent reflow solderability, no migration effect due to copper/tin metallization

### Index

Page 2	<ul> <li>Component drawing</li> </ul>
	Recommended footprint
Page 3	Characteristics
	<ul> <li>Maximum ratings</li> </ul>
	Typical passband characteristic
Page 4	Processing information
	<ul> <li>Soldering requirements</li> </ul>
	Delivery mode

ISSUE DATE	03.03.04	ISSUE	В	PUBLISHER	SAW MWC PD	PAGE	1/4
ICCOL DATE	00.00.04	ICCOL	D	I ODEIONEIX		TAOL	1/4



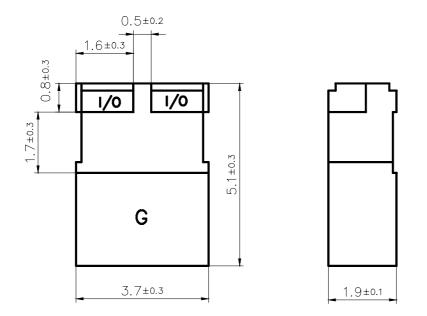
# 2-Pol Filter for GPS

B69812N1577C403

Filter

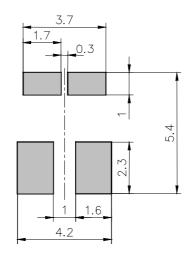
## Data Sheet

**Component drawing** 



View from below onto the solder terminals and view from beside

## **Recommended footprint**



	r		-			•	-
ISSUE DATE	03.03.04	ISSUE	В	PUBLISHER	SAW MWC PD	PAGE	2/4



# 2-Pol Filter for GPS

B69812N1577C403

Filter

# Data Sheet

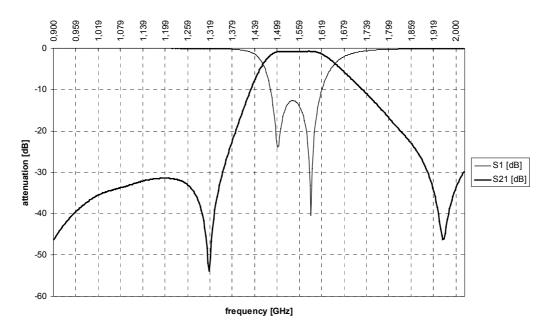
## Characteristics

		min.	typ.	max.	
Center frequency	f <sub>C</sub>	-	1575	-	MHz
Insertion loss	αιΓ		0.65	0.9	dB
Passband	В	3			MHz
Amplitude ripple (peak - peak)				0.5	dB
Standing wave ratio			1.2	1.8	
Impedance	Ζ		50		Ω
Attenuation	α				
at 900 MHz		20			dB
at 1850 to 1990 MHz		20			dB

### Maximum ratings

IEC climatic category (IEC 68-1)	- 40/+ 90/56	
Operating temperature	T <sub>op</sub> - 30/+ 85	°C

# **Typical Passband Characteristics**



ISSUE DATE	03.03.04	ISSUE	В	PUBLISHER	SAW MWC PD	PAGE	3/4



## 2-Pol Filter for GPS

# B69812N1577C403

Filter

Data Sheet

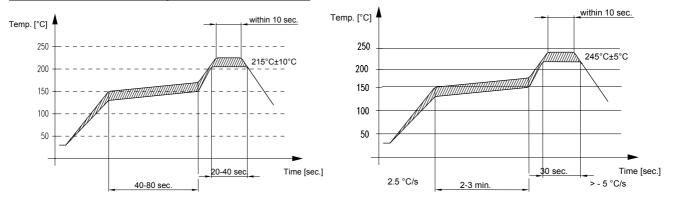
## **Processing information**

● Wettability acc. to IEC 68-2-58: ≥ 75% (after aging)

### **Soldering Requirements**

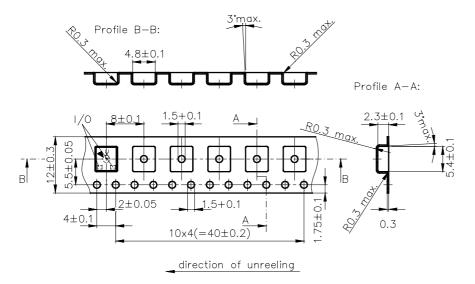
	Profile for eutectic SnPb solder paste	Profile for leadfree solder paste	
Soldering type	reflow	reflow	
		260 (max. 2 sec.)	°C
(measuring point on top surface of the component)	225 (max. 10 sec.)	250 (max. 10 sec.)	10

Recommended soldering conditions (infrared):



### **Delivery mode**

- Blister tape acc. to IEC 286-3, grey
- Pieces/tape: 3000



© EPCOS AG 2001. All Rights Reserved. Reproduction, publication and dissemination of this data sheet, enclosures hereto and the information contained therein without EPCOS' prior express consent is prohibited.

The information contained in this data sheet describes the type of component and shall not be considered as guaranteed characteristics. Purchase orders are subject to the General Conditions for the Supply of Products and Services of the Electrical and Electronics Industry recommended by the ZVEI (German Electrical and Electronic Manufacturers' Association). unless otherwise agreed.

ISSUE DATE 03.03.0	ISSUE	В	PUBLISHER	SAW MWC PD	PAGE	4/4
--------------------	-------	---	-----------	------------	------	-----