

EMIF04-MMC02F2

4-line IPAD™, EMI filter including ESD protection

Features

- EMI symmetrical (I/O) low-pass filter
- High efficiency in EMI filtering
- Lead-free package
- Very low PCB space occupation: 1.57 mm x 2.07 mm
- Very thin package: 0.65 mm
- High efficiency in ESD suppression
- High reliability offered by monolithic integration
- High reduction of parasitic elements through integration and wafer level packaging

Complies with the standards:

- IEC 61000-4-2 Level 4
 - 15 kV (air discharge)
 - 8 kV (contact discharge)

Application

Where EMI filtering in ESD sensitive equipment is required:

MultiMediaCard for mobile phones, personal digital assistant, digital camera, MP3 players...

Description

The EMIF04-MMC02 is a highly integrated device designed to suppress EMI/RFI noise for a MultiMediaCard port. The EMIF04 Flip Chip packaging means the package size is equal to the die size.

This filter includes ESD protection circuitry, which prevents damage to the application when it is subjected to ESD surges up to 15 kV.

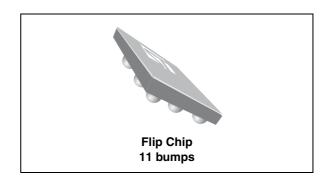


Figure 1. Pin layout (bump side)

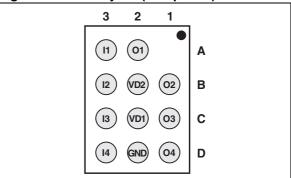
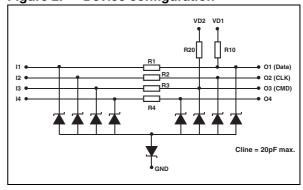


Figure 2. Device configuration



TM: IPAD is a trademark of STMicroelectronics.

Electrical characteristics EMIF04-MMC02F2

1 Electrical characteristics

Table 1. Absolute maximum ratings ($T_{amb} = 25 \, ^{\circ}C$)

Symbol	Parameter	Value	Unit
P_{R}	DC power per resistor	70	mW
Tj	Junction temperature	125	°C
T _{op}	Operating temperature range	-40 to + 85	°C
T _{stg}	Storage temperature range	-55 to +150	°C

Table 2. Electrical characteristics ($T_{amb} = 25$ °C)

Electrical characteristics (Tamb - 20				
Parameters				
Breakdown voltage	<u> </u>			
Leakage current @ V _{RM}				
Stand-off voltage				
Clamping voltage	V _{CL} V _{BR} V _{RM}			$\stackrel{\textstyle J}{\longrightarrow}$ $_{ m V}$
Dynamic impedance	I _{RM}		·	
Peak pulse current				
Series resistance between input and output	slope	: 1 / R _d	· I _{PP}	
Input capacitance per line				
Test conditions	Min	Тур	Max	Unit
I _R = 1 mA	6			V
V _{RM} = 3 V		0.1	0.5	μΑ
@ 0 V			20	pF
Tolerance ± 5%		47		Ω
Tolerance ± 5%		13		kΩ
Tolerance ± 5%		56		kΩ
	Parameters Breakdown voltage Leakage current @ V _{RM} Stand-off voltage Clamping voltage Dynamic impedance Peak pulse current Series resistance between input and output Input capacitance per line Test conditions I _R = 1 mA V _{RM} = 3 V @ 0 V Tolerance ± 5% Tolerance ± 5%	Parameters Breakdown voltage Leakage current @ V _{RM} Stand-off voltage Clamping voltage Dynamic impedance Peak pulse current Series resistance between input and output Input capacitance per line Test conditions Min I _R = 1 mA 6 V _{RM} = 3 V @ 0 V Tolerance ± 5% Tolerance ± 5%	Breakdown voltage Leakage current @ V _{RM} Stand-off voltage Clamping voltage Dynamic impedance Peak pulse current Series resistance between input and output Input capacitance per line Test conditions Min Typ I _R = 1 mA 6 V _{RM} = 3 V @ 0 V Tolerance ± 5% 47 Tolerance ± 5%	Breakdown voltage Leakage current @ V _{RM} Stand-off voltage Clamping voltage Dynamic impedance Peak pulse current Series resistance between input and output Input capacitance per line Test conditions Min Typ Max I _R = 1 mA 6 V _{RM} = 3 V 0.1 0.5 @ 0 V Tolerance ± 5% 13

Figure 3. S21 (dB) attenuation measurement Figure 4. Cross talk measurement and Aplac simulation

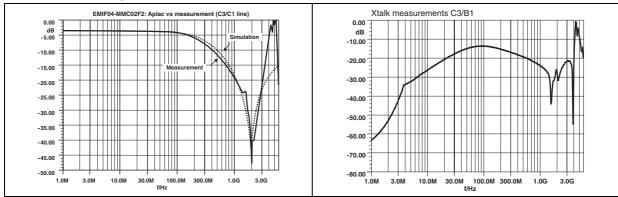


Figure 5. ESD response to IEC 61000-4-2 (+15kV contact discharge) on one input (Vin) and one output (Vout)

Figure 6. ESD response to IEC 61000-4-2 (-15kV contact discharge) on one input (Vin) and one output (Vout)

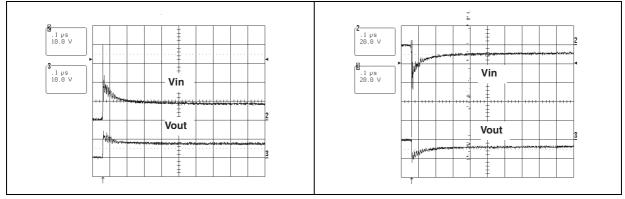
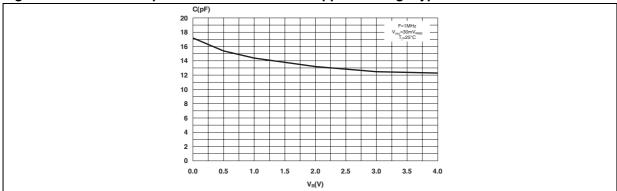


Figure 7. Junction capacitance versus reverse applied voltage typical values



577

2 Application information

Figure 8. Device structure

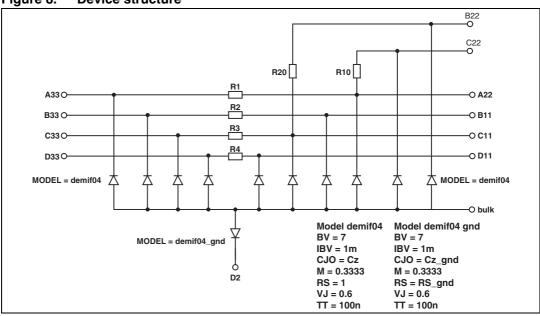
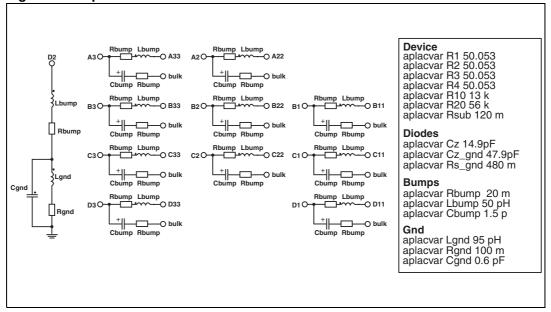


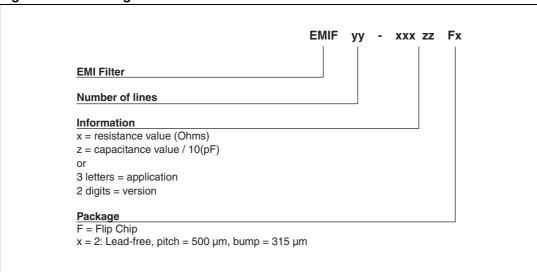
Figure 9. Aplac model connections



577

3 Ordering information scheme

Figure 10. Ordering information scheme



4 Package information

In order to meet environmental requirements, ST offers these devices in ECOPACK[®] packages. These packages have a lead-free second level interconnect. The category of second level interconnect is marked on the inner box label, in compliance with JEDEC Standard JESD97. The maximum ratings related to soldering conditions are also marked on the inner box label. ECOPACK is an ST trademark. ECOPACK specifications are available at www.st.com.

Figure 11. Flip Chip dimensions

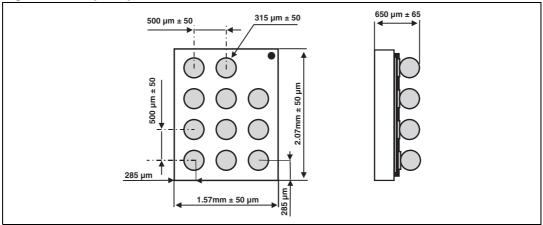


Figure 12. Footprint

Figure 13. Marking

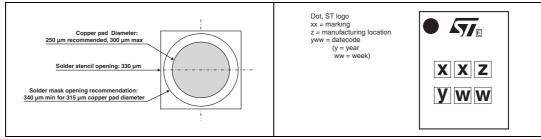
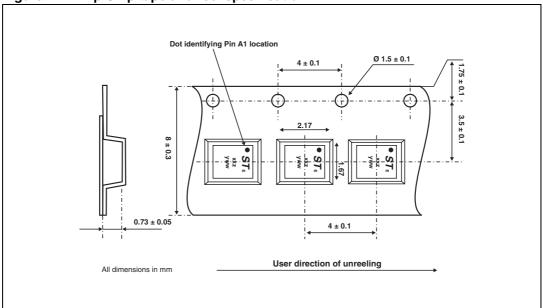


Figure 14. Flip Chip tape and reel specification



5 Ordering information

Table 3. Ordering information

Order code	Marking	Package	Weight	Base qty	Delivery mode
EMIF04-MMC02F2	FH	Flip Chip	4.5 mg	5000	Tape and reel (7")

Note:

More packing information is available in the applications note:

AN1235: "Flip Chip: package description and recommendations for use"

AN 1751: "EMI filters: Recomendations and measurements"

EMIF04-MMC02F2 Revision history

6 Revision history

Table 4. Document revision history

Date	Revision	Changes
14-Oct-2004	1	First issue
06-Apr-2005	2	Minor layout update. No content change.
25-Aug-2005	3	Reformatted to current standard, Aplac model updated in section 2.
28-Apr-2008	4	Updated ECOPACK statement. Updated <i>Figure 10</i> , <i>Figure 11</i> and <i>Figure 14</i> . Reformatted to current standards.

7/8

Please Read Carefully:

Information in this document is provided solely in connection with ST products. STMicroelectronics NV and its subsidiaries ("ST") reserve the right to make changes, corrections, modifications or improvements, to this document, and the products and services described herein at any time, without notice.

All ST products are sold pursuant to ST's terms and conditions of sale.

Purchasers are solely responsible for the choice, selection and use of the ST products and services described herein, and ST assumes no liability whatsoever relating to the choice, selection or use of the ST products and services described herein.

No license, express or implied, by estoppel or otherwise, to any intellectual property rights is granted under this document. If any part of this document refers to any third party products or services it shall not be deemed a license grant by ST for the use of such third party products or services, or any intellectual property contained therein or considered as a warranty covering the use in any manner whatsoever of such third party products or services or any intellectual property contained therein.

UNLESS OTHERWISE SET FORTH IN ST'S TERMS AND CONDITIONS OF SALE ST DISCLAIMS ANY EXPRESS OR IMPLIED WARRANTY WITH RESPECT TO THE USE AND/OR SALE OF ST PRODUCTS INCLUDING WITHOUT LIMITATION IMPLIED WARRANTIES OF MERCHANTABILITY, FITNESS FOR A PARTICULAR PURPOSE (AND THEIR EQUIVALENTS UNDER THE LAWS OF ANY JURISDICTION), OR INFRINGEMENT OF ANY PATENT, COPYRIGHT OR OTHER INTELLECTUAL PROPERTY RIGHT.

UNLESS EXPRESSLY APPROVED IN WRITING BY AN AUTHORIZED ST REPRESENTATIVE, ST PRODUCTS ARE NOT RECOMMENDED, AUTHORIZED OR WARRANTED FOR USE IN MILITARY, AIR CRAFT, SPACE, LIFE SAVING, OR LIFE SUSTAINING APPLICATIONS, NOR IN PRODUCTS OR SYSTEMS WHERE FAILURE OR MALFUNCTION MAY RESULT IN PERSONAL INJURY, DEATH, OR SEVERE PROPERTY OR ENVIRONMENTAL DAMAGE. ST PRODUCTS WHICH ARE NOT SPECIFIED AS "AUTOMOTIVE GRADE" MAY ONLY BE USED IN AUTOMOTIVE APPLICATIONS AT USER'S OWN RISK.

Resale of ST products with provisions different from the statements and/or technical features set forth in this document shall immediately void any warranty granted by ST for the ST product or service described herein and shall not create or extend in any manner whatsoever, any liability of ST.

ST and the ST logo are trademarks or registered trademarks of ST in various countries.

Information in this document supersedes and replaces all information previously supplied.

The ST logo is a registered trademark of STMicroelectronics. All other names are the property of their respective owners.

© 2008 STMicroelectronics - All rights reserved

STMicroelectronics group of companies

Australia - Belgium - Brazil - Canada - China - Czech Republic - Finland - France - Germany - Hong Kong - India - Israel - Italy - Japan - Malaysia - Malta - Morocco - Singapore - Spain - Sweden - Switzerland - United Kingdom - United States of America

www.st.com

57