HPWG-N500 HPWG-N506 HPWG-N501 HPWG-N507 HPWG-N502 HPWG-N508 HPWG-N503 HPWG-N550 HPWG-N504 HPWG-N551 HPWG-N505 HPWG-N552

SnapLED High Mount Stop Light Array

Technical Data DS29

Using Lumiled's patented solderless clinch technology and SnapLED emitters, this six-LED linear assembly is an integrated LED stop-lamp solution complete with control circuitry.


In addition to three types of power connector, the HMSL product line offers vehicle designers a choice of three flux output levels for use on exterior mounts or for implementation behind the rear glass. Furthermore, SnapLED offers two radiation pattern options for use where greater luminous intensity is required. Where enhanced reliability is needed, high-voltage protection circuitry is provided. SnapLED HMSL features a compact and rugged design and provides a cost effective source for vehicle high-mount-stop lamps.

Benefits

- Cost effective LED Solution for
 - **HMSL Applications**
- · Life of Vehicle Light Source
- Standard Design for Multiple Vehicle Applications
- Rugged and Compact

Features

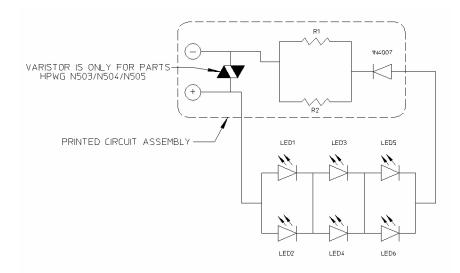
- Drive Circuitry and Connector Included
- · Choice of connector type
- Light Source Sufficient for SAE/ECE/JIS HMSL Requirements



Selection Guide (all lamps are TS AllnGaP Red-Orange and voltage is 12.8 volts)

		Total flux $\Phi_{_{ m V}}$ (Im) $^{{ m [1,2]}}$		Power Input (W)	
PART NUMBER	DESCRIPTION	Min.	Max.	Min.	Max.
HPWG-N500	HMSL WITH PIN CONNECTOR	19.0	30.0	1.6	1.9
HPWG-N50 I	HMSL WITH PIN CONNECTOR	28.0	45.0	3.1	3.5
HPWG-N502	HMSL WITH PIN CONNECTOR	36.0	58.0	3.1	3.5
HPWG-N503	HMSL WITH VARISTOR & HOLE CONNECTOR	19.0	30.0	1.6	1.9
HPWG-N504	HMSL WITH VARISTOR & HOLE CONNECTOR	28.0	45.0	3.1	3.5
HPWG-N505	HMSL WITH VARISTOR & HOLE CONNECTOR	36.0	58.0	3.1	3.5
HPWG-N506	HMSL WITH WIRE CONNECTOR	19.0	30.0	1.6	1.9
HPWG-N507	HMSL WITH WIRE CONNECTOR	28.0	45.0	3.1	3.5
HPWG-N508	HMSL WITH WIRE CONNECTOR	36.0	58.0	3.1	3.5
HPWG-N550	HMSL WITH NARROW ANGLE LIGHT BEAM	19.0	30.0	1.6	1.9
HPWG-N55 I	HMSL WITH NARROW ANGLE LIGHT BEAM	28.0	45.0	3.1	3.5
HPWG-N552	HMSL WITH NARROW ANGLE LIGHT BEAM	36.0	58.0	3.1	3.5

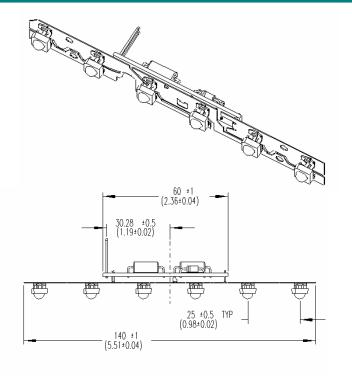
Circuit Schematic

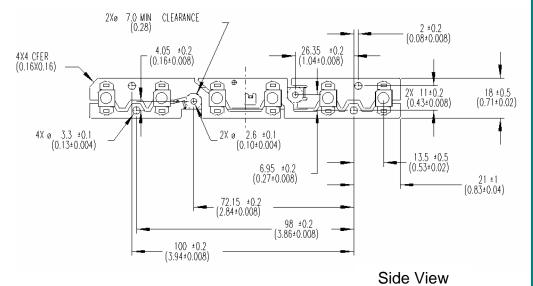


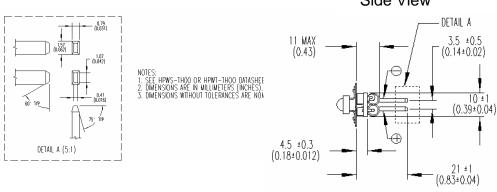
Notes:

- 1.Total integrated flux of the array at $V_{\rm in}=12.8$ V, $R_{\rm th\ junction\ -ambient}=12.9^{\circ}$ C/W, which assumes that the array is attached to a thermally absorbing substrate. To determine junction temperature, multiply $R_{\rm th}$ by power consumption and add to ambient temperature.
- $\mathbf{2}.\Phi_{\mathbf{V}}$ is the total usable flux measured after the lamp has stabilized

Outline Drawing







SNAPLED HIGH MOUNT STOP LIGHT ARRAY (09/01/02)

DOCUMENT #: DS29

Notes:

- 1. See HPWS-TH00 or HPWT-TH00 datasheet for emitter specifications.
- 2. Dimensions are in millimeters (inches).
- 3. Dimensions without tolerances are nominal.

Absolute Maximum Ratings at $T_A = 25^{\circ}C$

Parameter	HPWG-N5xx	Units
DC INPUT OPERATING VOLTAGE[1]	16	V
POWER DISSIPATION	7.0	W
Reverse Voltage ($I_R = 200 \mu_A$)	500	V
OPERATING TEMPERATURE RANGE(12.8V-13.5V) [2]	- 40 to +85	°C
STORAGE TEMPERATURE RANGE	-55 то +100	°C
LED JUNCTION TEMPERATURE	125	°C
HIGH TEMPERATURE CHAMBER	125 (2 HRS.)	°C

Notes:

- 1. 16V operation is allowed at T_{ambient}=25°C only.
- 2. Temperature range for sustained operation based on Rth-junctionambient=12.9°C/W.

Optical and Electrical Characteristics

	Operational Forward Voltage $V_{_{ m F}}$ (Volts)		Color Dominant Wavelength λ_d (nm) 11,21		
DEVICE TYPE	Min.	Max.	Min.	Max.	
HPWG-N50x	9	16	611	634	

Notes:

- 1. The dominant wavelength is derived from the CIE Chromaticity Diagram and represents the perceived color of the device.
- 2. The dominant wavelength does not vary between emitters by more than 8nm within the same assembly.

Company Information

Lumileds is a world-class supplier of Light Emitting Diodes (LEDs) producing billions of LEDs annually. Lumileds is a fully integrated supplier, producing core LED material in all three base colors (Red, Green, Blue) and White. Lumileds has R&D development centers in San Jose, California and Best, The Netherlands. Production capabilities in San Jose, California and Malaysia.

Lumileds is pioneering the high-flux LED technology and bridging the gap between solid-state LED technology and the lighting world. Lumileds is absolutely dedicated to bringing the best and brightest LED technology to enable new applications and markets in the Lighting world.

Lumileds may make process or materials changes affecting the performance or other characteristics of our products. These products supplied after such changes will continue to meet published specifications, but may not be identical to products supplied as samples or under prior orders.

LUMILEDS

www.luxeon.com www.lumileds.com

For technical assistance or the location of your nearest Lumileds sales office, call:

Worldwide: +1 408-435-6044 US Toll free: 877-298-9455 Europe: +31 499 339 439 Fax: 408-435-6855 Email us at info@lumileds.com

Lumileds Lighting, LLC 370 West Trimble Road San Jose, CA 95131



©2002 Lumileds Lighting. All rights reserved. Lumileds Lighting is a joint venture between Agilent Technologies and Philips Lighting. Luxeon is a trademark of Lumileds Lighting, LLC. Product specifications are subject to change without notice.