

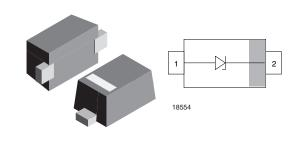
VISHAY.

Vishay Semiconductors

Single ESD Protection Diode in SOD523

Features

- Small SOD-523 package
- Low leakage current
- ESD protection to IEC 61000-4-2 15 kV (air)
- ESD protection to IEC 61000-4-2 8 kV (contact)
- Lead (Pb)-free component
- Component in accordance to RoHS 2002/95/EC and WEEE 2002/96/EC



Mechanical Data

Case: SOD-523 Plastic case

Molding Compound Flammability Rating:

UL 94 V-0

Terminals: High temperature soldering guaranteed:

260 °C/10 sec. at terminals

Weight: approx. 1.6 mg

Packaging Codes/Options:

GS18/10 k per 13" reel (8 mm tape), 10 k/box GS08/3 k per 7" reel (8 mm tape), 15 k/box

Absolute Maximum Ratings

Ratings at 25 °C ambient temperature unless otherwise specified

Parameter	Test condition	Symbol	Value	Unit
ESD air discharge per IEC 61000-4-2		V _{ESD}	15	kV
ESD contact discharge per IEC 61000-4-2		V _{ESD}	8	kV

Thermal Characteristics

Ratings at 25 °C ambient temperature unless otherwise specified

Parameter	Test condition	Symbol	Value	Unit
Operating temperature		TJ	- 40 to + 125	°C
Storage temperature		T _{STG}	- 55 to + 150	°C

VESDxx-02V

Vishay Semiconductors



Electrical Characteristics

Partnumber	Marking Code	Reverse Stand-off Voltage	Max. Reverse Current	Max. Clamping Voltage	Max. Peak Pulse Current	Min. Reverse Breakdown Voltage	Capacitance
		@ I _{Rmax}	@ V _{RWM}	@ I _{PPM} (see Fig. 1)	(see Fig. 1)	@ I _R = 1 mA	@ V _R = 0 V, f = 1 MHZ
		V _{RWM}	I _R	V _C	I _{PPM}	V _{BR}	CD
		V	μA	V	A	V	pF
VESD01-02V	A* ⁾	1	100	9	7	1.5	180
VESD03-02V	B*)	3	20	12	9	4	110
VESD05-02V	C*)	5	0.1	20	6	6.5	55
VESD08-02V	D*)	8	0.1	30	4	9	35
VESD12-02V	E* ⁾	12	0.1	25	2	14	30

*) Number turned by 180°

Typical Characteristics

Tamb = 25 °C unless otherwise specified

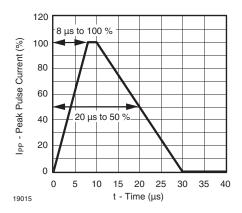


Figure 1. Pulse Waveform 8/20 μs acc. IEC 61000 - 4 - 5

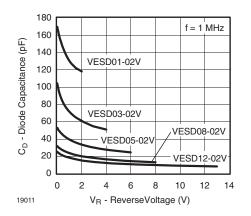


Figure 2. Typ. Diode Capacitance vs. Reverse Voltage

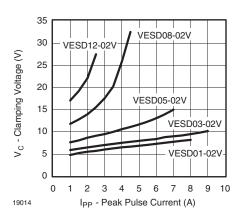


Figure 3. Clamping Voltage vs. Peak Pulse Current

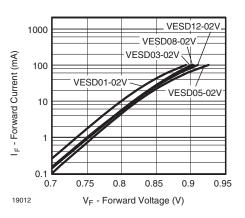
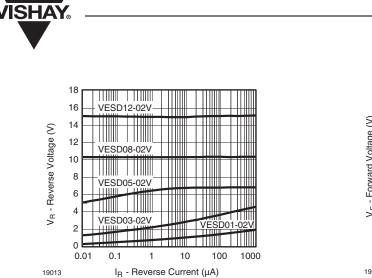
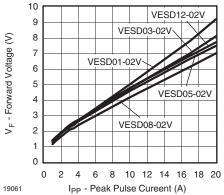


Figure 4. Forward Current vs. Forward Voltage





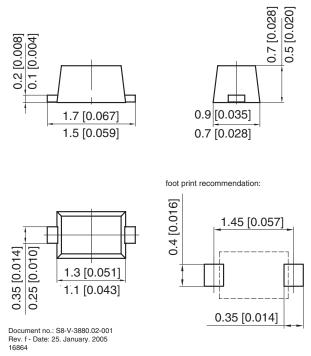


VESDxx-02V

Vishay Semiconductors

Figure 6. Typical Forward Voltage vs. Peak Pulse Current

Package Dimensions in mm (Inches): SOD523



VESDxx-02V

Vishay Semiconductors



Ozone Depleting Substances Policy Statement

It is the policy of Vishay Semiconductor GmbH to

- 1. Meet all present and future national and international statutory requirements.
- 2. Regularly and continuously improve the performance of our products, processes, distribution and operating systems with respect to their impact on the health and safety of our employees and the public, as well as their impact on the environment.

It is particular concern to control or eliminate releases of those substances into the atmosphere which are known as ozone depleting substances (ODSs).

The Montreal Protocol (1987) and its London Amendments (1990) intend to severely restrict the use of ODSs and forbid their use within the next ten years. Various national and international initiatives are pressing for an earlier ban on these substances.

Vishay Semiconductor GmbH has been able to use its policy of continuous improvements to eliminate the use of ODSs listed in the following documents.

- 1. Annex A, B and list of transitional substances of the Montreal Protocol and the London Amendments respectively
- 2. Class I and II ozone depleting substances in the Clean Air Act Amendments of 1990 by the Environmental Protection Agency (EPA) in the USA
- 3. Council Decision 88/540/EEC and 91/690/EEC Annex A, B and C (transitional substances) respectively.

Vishay Semiconductor GmbH can certify that our semiconductors are not manufactured with ozone depleting substances and do not contain such substances.

We reserve the right to make changes to improve technical design and may do so without further notice.

Parameters can vary in different applications. All operating parameters must be validated for each customer application by the customer. Should the buyer use Vishay Semiconductors products for any unintended or unauthorized application, the buyer shall indemnify Vishay Semiconductors against all claims, costs, damages, and expenses, arising out of, directly or indirectly, any claim of personal damage, injury or death associated with such unintended or unauthorized use.

Vishay Semiconductor GmbH, P.O.B. 3535, D-74025 Heilbronn, Germany

4



Vishay

Disclaimer

All product specifications and data are subject to change without notice.

Vishay Intertechnology, Inc., its affiliates, agents, and employees, and all persons acting on its or their behalf (collectively, "Vishay"), disclaim any and all liability for any errors, inaccuracies or incompleteness contained herein or in any other disclosure relating to any product.

Vishay disclaims any and all liability arising out of the use or application of any product described herein or of any information provided herein to the maximum extent permitted by law. The product specifications do not expand or otherwise modify Vishay's terms and conditions of purchase, including but not limited to the warranty expressed therein, which apply to these products.

No license, express or implied, by estoppel or otherwise, to any intellectual property rights is granted by this document or by any conduct of Vishay.

The products shown herein are not designed for use in medical, life-saving, or life-sustaining applications unless otherwise expressly indicated. Customers using or selling Vishay products not expressly indicated for use in such applications do so entirely at their own risk and agree to fully indemnify Vishay for any damages arising or resulting from such use or sale. Please contact authorized Vishay personnel to obtain written terms and conditions regarding products designed for such applications.

Product names and markings noted herein may be trademarks of their respective owners.