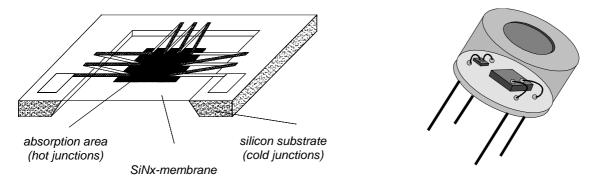
THERMOPILES are used for non-contact surface temperature measuring.

Any object emits infrared radiation. The radiation power is increasing with growing surface temperatures. Based on this relation, THERMOPILES measure the emitted power and determine the object's temperature precisely.

Function Principle

THERMOPILES are based on the Seebeck effect, which is used since a long time for conventional thermocouples. The application of micromechanics and thin film technology allows the production of miniaturized and cost effective sensor elements.

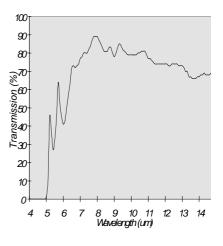


A multitude of thermojunctions deposited on a silicon substrate is connected in series to form a THERMOPILE. The hot junctions are thermally insulated from the cold junctions on the substrate by etching a self-supporting extremly thin membrane. An absorbing layer on the hot junctions transforms the incoming radiation into heat. A voltage proportional to the radiation is generated by the thermoelectric effect. The sensors are delivered in TO5-packages. Different housings and filter types can be selected to find an optimal solution for each application. Chips without housing are available as well.

Technical Data

Parameter	Symbol	Unit	Value	Condition
Number of thermojunctions	n		100	
Material			BiSb, NiCr	
Active Area	A _A	mm²	0.7 * 0,7	
Chip Size	A _C	mm²	2.0 * 2.0	
Resistance of Thermopiles	R	kΩ	50 ± 15	25 °C
TC of resistance	TCR	%/K	-0.03 ±0.02	+25+75 °C
Sensitivity of sensor	Sc	V/W	typical 110	25°C, 500 K, DC
TC of sensitivity	TCS	%/K	-0.52 ± 0.08	+25+75 °C
Specific detectivity	D*	cm*Hz ^{1/2} / W	2.1 * 10 ⁸	500 K, DC
Noise equivalent power	NEP	nW	0.35	500 K, 1 Hz
Noise voltage	U _N	nV / Hz ^{1/2}	37	500 K, 1 Hz
Time constant	<i>t</i> 63	ms	<i>40</i> ± 10	500 K, 1 Hz
Operation temperature	Т	C°	-20 100	
Storage temperature	Т	°C	-40 100	
Reference Resistor				
Resistance	R _{Ni}	Ω	1000 ± 0.4%	0°C
TC of resistance	TCR _{Ni}	ppm / K	6178 ±1%	0 °C…100 °C
Function: $R(T) = 1000\Omega + 6,17^*T^*\Omega$, for detailled information see data sheet of reference resistor				

<u>Filter</u>



Sensors in thin film technology

HL-Planartechnik GmbH Hauert 13 44 227 Dortmund Tel.: ++49 / (0)231 / 97400 Fax.: ++49 / (0)231 / 974020 ^{105_12_e_01} March 1999

Thermosensors TS105-1 / TS105-2

NC

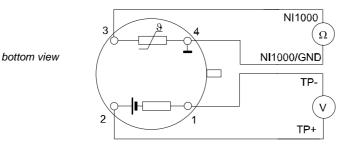
GND

TP-

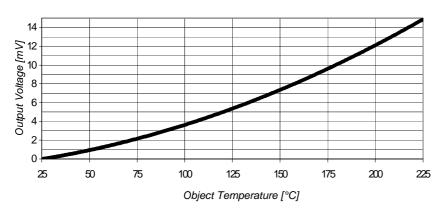
TP+

ν

Connecting Diagramm TS105-1



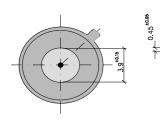
Output Voltage versus Objekt Temperature

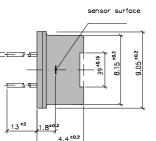


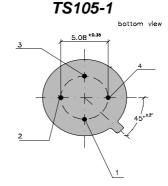
Conditions: Distance Thermopile/Black Body 5 cm, emissivity= 1, surrounding temperature 25°C

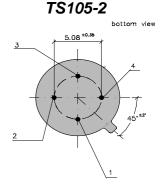
Tables with emissivity of different materials and surfaces are available.

Housing TO 5









Applications

- contactless measurement of surface temperatures or IR-Radiation
- temperature measurement at moving objects
- continous temperature control in manufacturing processes
- thermal alarm systems
- further applications in safety-, consumer-, environmental technics and automotive systems
- absorbing measurement for gas analysis (see special data sheet)
- climate control systems
- medical instruments

Further products with different filters and packages are available, see separate data sheets

Technical data are subject to change without notice

Sensors in thin film technology

HL-Planartechnik GmbH Hauert 13 44 227 Dortmund Tel.: ++49 / (0)231 / 97400 Fax.: ++49 / (0)231 / 974020 ^{105_12_e_01} March 1999

TS105-2

3

2