





RoHS Compliant

Full Flange Resistor 100 Watts, 100Ω



Features:

- DC 3.0 GHz
- 100 Watts
- BeO Ceramic
- Welded Silver Leads
- Non-Nichrome Resistive Element
- 100% Tested
- RoHS Compliant

General Specifications

Resistive Element Thick film

Substrate Beryllium oxide ceramic

Cover Alumina Ceramic

Mounting Flange Copper, Nickel plated per QQ-N-

290

Lead(s): 99.99% pure silver (.006" thick)

Operating Temperature -55 to +150°C (see chart)

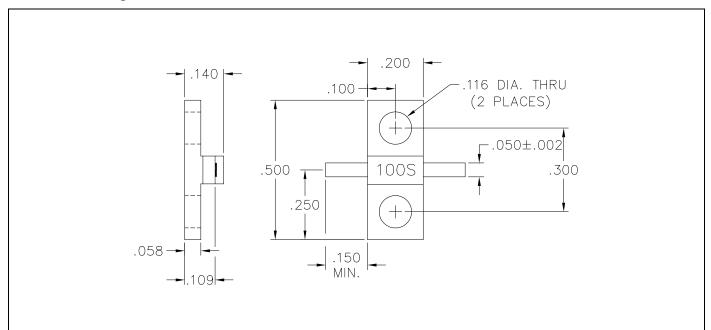
Electrical Specifications

Resistance value: $100 \text{ Ohms } \pm 5\%$ Frequency Range:DC - 3.0 GHzPower:100 WattsCapacitance:1.5 pF

Notes: Tolerance is ± 0.010 ", unless otherwise specified. Designed to meet of exceed applicable portions of MIL-E-5400. All dimensions in inches. Lead length 0.150" minimum.

Specifications subject to change without notice.

Outline Drawing



100-100RW-S (097) Rev B



USA/Canada: Toll Free: Europe: (315) 432-8909 (800) 544-2414 +44 2392-232392

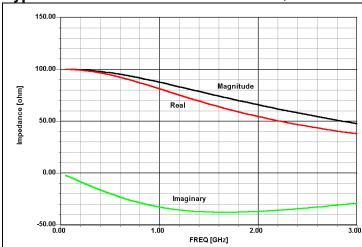
Model RFP-100-100RW-S

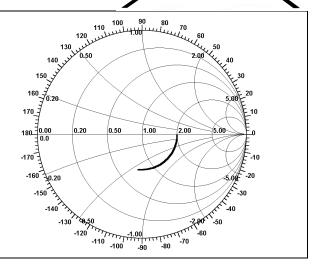




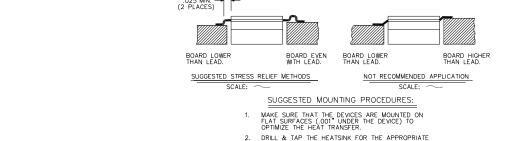


Typical Performance





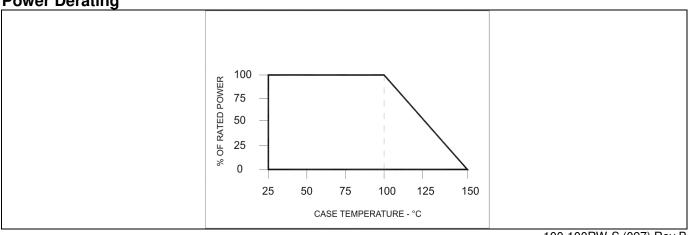
Suggested Mounting Procedure



- DRILL & TAP THE HEATSINK FOR THE APPROPRIATE THREAD SIZE TO BE USED.
- COAT HEATSINK WITH A MINIMUM AMOUNT OF HIGH QUALITY SILICONE GREASE (.001" MAX. THICKNESS)
- POSITION DEVICE ON MOUNTING SUPFACE & SECUPE USING SOCKET HEAD SCREWS TLAT & SPLIT WASHER. TOROUS SCREWS TO THE APPROPRIATE VALUE MAKE SUPE THAT THE DEVICE IS FLAT AGAINST THE HEATSINK. (CARE SHOULD BE TAKEN TO AVOID UPWARD PRESSURE OF THE LEADS TOWARDS THE LID).
- SOLDER LEADS IN PLACE USING SN96 TYPE SOLDER WITH A CONTROLLED TEMPERATURE IRON.

** FOR MORE DETAILS CONTACT FACTORY **

Power Derating



100-100RW-S (097) Rev B

USA/Canada: Toll Free: Europe:

(315) 432-8909 (800) 544-2414 +44 2392-232392

