EVERLIGHT

**Technical Data Sheet** 

# <u>333/R2C1-ATWB</u>

#### Features

- Popular T-1 3/4package.
- High efficiency.
- General purpose leads.
- Selected minimum intensities
- Available on tape and reel.
- ESD-withstand voltage: up to 4KV
- The product itself will remain within RoHS compliant version.

#### Descriptions

- The series is specially designed for applications requiring higher brightness.
- The LED lamps are available with different colors, intensities, epoxy colors, etc.

## Applications

- Status indicators.
- Commercial use.
- Advertising Signs.
- Back lighting.

### **Device Selection Guide**

	Cl		
LED Part No.	Material	Emitted Color	Lens Color
333/R2C1-ATWB	AlGaInP	Hyper Red	Water Clear

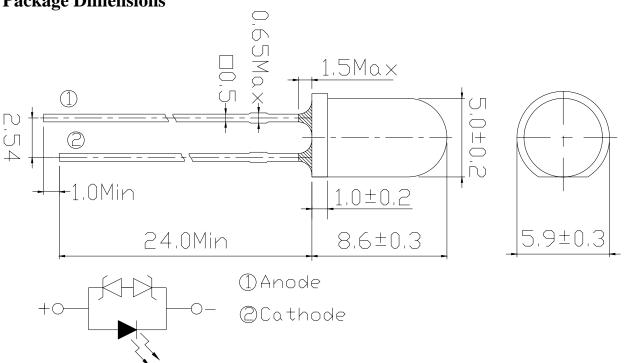
Everlight Electronics Co., Ltd. Device Number : DLE-033-B22 http\\:www.everlight.com Prepared date:05-11-2006 Rev 1Page: 1 of 7Prepared by: Grace Shen





# Package Dimensions

333/R2C1-ATWB



#### Notes:

- Other dimensions are in millimeters, tolerance is 0.25mm except being specified.
- Protruded resin under flange is 1.5mm Max LED.
- Bare copper alloy is exposed at tie-bar portion after cutting.

# Absolute Maximum Rating (T<sub>a</sub>=25°C)

Parameter	Symbol	Absolute Maximum Rating	Unit
Forward Current	I <sub>F</sub>	50	mA
Pulse Forward Current (Duty1/10@ 1KHz)	I <sub>FP</sub>	100	mA
Operating Temperature	T <sub>opr</sub>	-40 ~ +85	°C
Storage Temperature	T <sub>stg</sub>	-40 ~ +100	°C
Electrostatic Discharge	ESD	4K	V
Soldering Temperature	T <sub>sol</sub>	260 ±5	°C
Power Dissipation	P <sub>d</sub>	130	mW
Zener Reverse Current	Iz	100	mA
Reverse Voltage	VR	5	V

Notes: Soldering time  $\leq$  5 seconds.

http\\:www.everlight.com Prepared date:05-11-2006 Rev 1Page: 2 of 7Prepared by: Grace Shen

# **Technical Data Sheet**

# 333/R2C1-ATWB

1

Parameter	Symbol	Min.	Тур.	Max.	Unit	Condition
Luminous Intensity	$I_V$	7150		18000	mcd	
Viewing Angle	$2\theta_{1/2}$		15		deg	
Peak Wavelength	λp		632			L 20m A
Dominant Wavelength	$\lambda_d$		624		nm	I <sub>F</sub> =20mA
Spectrum Half width	Δλ		20			
Forward Voltage	V <sub>F</sub>	1.8		2.6	V	
Zener Reverse Voltage	Vz	5.2			V	Iz=5mA
Reverse Current	I <sub>R</sub>			50	$\mu A$	V <sub>R</sub> =5V

### Electro-Optical Characteristics ( $T_a=25^{\circ}C$ )

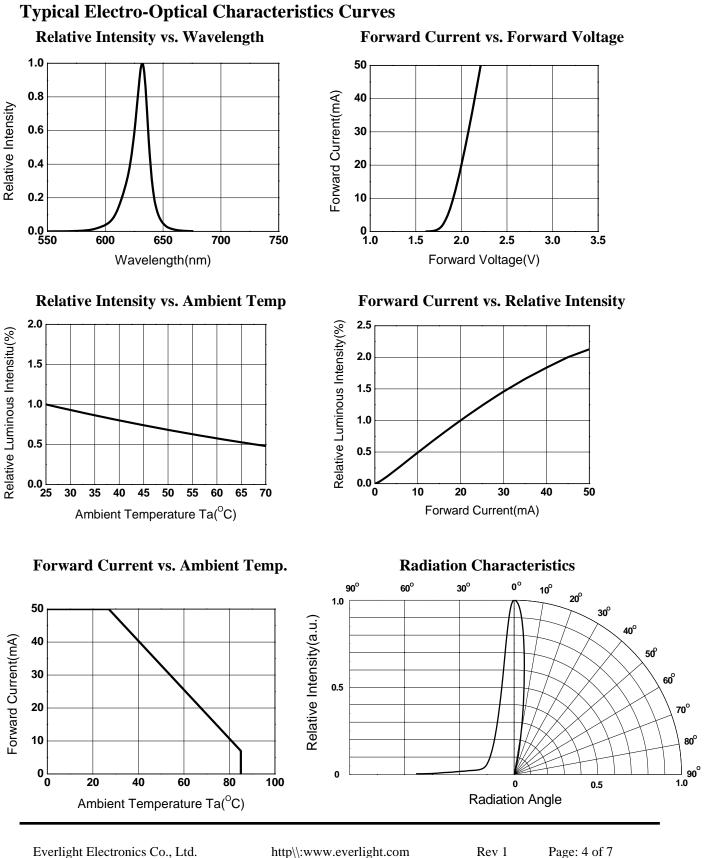
# **Rank Combination (I<sub>F</sub>=20mA)**

Rank	Т	U	V	W			
Luminous Intensity	7150~9000 9000~11250		11250~14250	14250~18000			
*Measurement Uncertainty	Unit:mcd						
Rank	1 2		3	4			
Forward Voltage	1.8~2.0	1.8~2.0 2.0~2.2 2.2~		2.4~2.6			
*Measurement Uncertainty	Unit:V						
Rank	1		2	3			
Dominant Wavelength	618~620	620	~624	624~628			
*Measurement Uncertainty	Unit:nm						

\*The quantity ratio of the ranks is decided by EVERLIGHT.

Everlight Electronics Co., Ltd. Device Number : DLE-033-B22 http\\:www.everlight.com Prepared date:05-11-2006 EVERLIGHT Technical Data Sheet

## 333/R2C1-ATWB



Device Number : DLE-033-B22

http\\:www.everlight.com Prepared date:05-11-2006 Rev 1Page: 4 of 7Prepared by: Grace Shen



# **Technical Data Sheet**

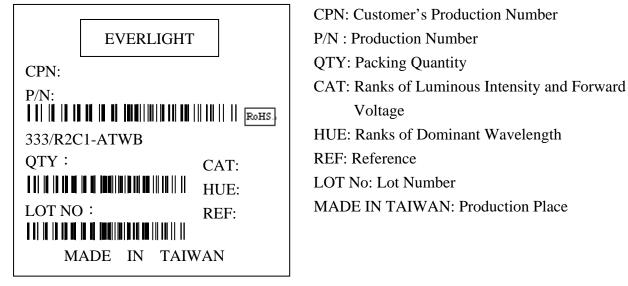
# 333/R2C1-ATWB

### **Packing Quantity Specification**

1.500PCS/1Bag , 5Bags/1Box

2.10Boxes/1Carton

### Label Form Specification



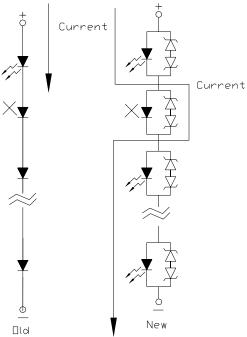
EVERLIGHT

# **Technical Data Sheet**

# 333/R2C1-ATWB

#### Notes

- 1. Above specification may be changed without notice. EVERLIGHT will reserve authority on material change for above specification.
- 2. When using this product, please observe the absolute maximum ratings and the instructions for using outlined in these specification sheets. EVERLIGHT assumes no responsibility for any damage resulting from use of the product which does not comply with the absolute maximum ratings and the instructions included in these specification sheets.
- 3. These specification sheets include materials protected under copyright of EVERLIGHT corporation. Please don't reproduce or cause anyone to reproduce them without EVERLIGHT's consent.
- 4. Below the zener reference voltage Vz, all the current flows through LED and as the voltage rises to Vz, the zener diode "breakdown." If the voltage tries to rise above Vz current flows through the zener branch to keep the voltage at exactly Vz.
- 5. When the LED is connected using serial circuit, if either piece of LED is no light up but current can't flow through causing others to light down. In new design, the LED is parallel with zener diode. if either piece of LED is no light up but current can flow through causing others to light up.



Everlight Electronics Co., Ltd. Device Number : DLE-033-B22 http\\:www.everlight.com Prepared date:05-11-2006 Rev 1Page: 6 of 7Prepared by: Grace Shen



# **Technical Data Sheet**

# 333/R2C1-ATWB

#### 6. Soldering Condition

Careful attention should be paid during soldering. When soldering, leave more then 3mm from solder joint to case, and soldering beyond the base of the tie bar is recommended.

Avoiding applying any stress to the lead frame while the LEDs are at high temperature particularly when soldering.

Recommended soldering conditions:

Hand Soldering		DIP Soldering		
Temp. at tip of iron	400°C Max. (30W Max.)	Preheat temp.	100°C Max. (60 sec Max.)	
Soldering time	3 sec Max.	Bath temp.	265 Max.	
Distance	3mm Min.(From solder joint to case)	Bath time.	5 sec Max.	
		Distance	3mm Min.	

**EVERLIGHT ELECTRONICS CO., LTD.** Office: No 25, Lane 76, Sec 3, Chung Yang Rd, Taipei 236, Taiwan, R.O.C *Tel:* 886-2-2267-2000, 2267-9936 *Fax:* 886-2267-6244, 2267-6189, 2267-6306 *Tucheng, http:\\www.everlight.com* 

Everlight Electronics Co., Ltd. Device Number : DLE-033-B22 http\\:www.everlight.com Prepared date:05-11-2006 Rev 1Page: 7 of 7Prepared by: Grace Shen