

FEATURES

- Medical Application
- Compact Size, Light Weight
- 100% Full Load Burn-In Test
- Universal AC Input/ Full Range
- UL2601-1, EN60601-1 Approved
- Built-In EMI Filter, Low Ripple Noise
- High Efficiency, Low Working Temperature
- Soft-Start Circuit, Limiting AC Surge Current
- Short Circuit, Overload, and Over Voltage Protected





SPECIFICATIONS: PSMPD65 Seri	es
	ed on 25°C, Nominal Input Voltage, and Maximum Output Current unless otherwise noted.
We res	serve the right to change specifications based on technological advances.
INPUT SPECIFICATIONS	
Input Voltage	90 – 264VAC (127 – 370VDC)
Input Frequency	47 to 440Hz
AC Current (typical)	1.6A @ 115VAC / 1A @ 230VAC
Inrush Current	20A @ 115VAC cold start / 40A @ 230VAC cold start.
Leakage Current	Less than 0.3mA @ 264VAC
OUTPUT SPECIFICATIONS	
Output Voltage	See Table
Output Voltage Tolerance	±4.0% (CH.1) and ±7.0% (CH.2)
Output Adjustment Range	CH1: ±10% rated output voltage.
Output Power (max)	72 Watts with 18CFM min. forced air.
Line Regulation	±1% (CH.1) and ±2% (CH.2)
Load Regulation	±3% (CH.1) and ±4% (CH.2)
Output Current	See Table
Ripple & Noise (20MHz BW)	See Table
Setup, Rise Time	800ms and 20ms at full load and 230VAC.
Hold-Up Time	80ms at full load and 230VAC.
Temperature Coefficient	±0.04%/°C (0~50°C) on +5V output.
PROTECTION	
Over Voltage Protection	CH.1 115~135% rated output voltage.
Overload Protection	73~105W hiccup mode, auto-recovery.
GENERAL SPECIFICATIONS	· · · · · · · · · · · · · · · · · · ·
Switching Frequency (fixed)	45KHz
Efficiency	PSMPD-65A: 75% PSMPD-65B: 78%
Isolation Voltage (input to output)	4000VAC for 1 min.
Isolation Voltage (input to field ground)	1500VAC for 1min.
Isolation Resistance	100M/500VDC ohms
ENVIRONMENTAL SPECIFICATIONS	
Operating Temperature	-10°C to +55°C (refer to derating curve)
Storage Temperature	-20°C to +85°C (10%~95% RH)
Humidity (non-condensing)	20% to 90% RH
Vibration	10~500Hz, 2G 10min./1cycle, Period for 60 minutes each along X, Y, and Z axes.
MTBF	291,300 hours min. MIL-HDBK-217 (25°C)
PHYSICAL SPECIFICATIONS	
Weight	280g
Dimensions	127(L) x 76(W) x 42(H) mm
SAFETY & EMC	
Agency Approvals	UL/ CUL/ TUV/ CB/ CE
Safety Standards	UL2601-1, TUV EN60601-1, IEC601-1 Approved
EMC Standards	EN55011 class B, EN61000-4-2,3,4,5,6,8,11, EN61000-3-2,3, EN60601-1-2, ENV50204



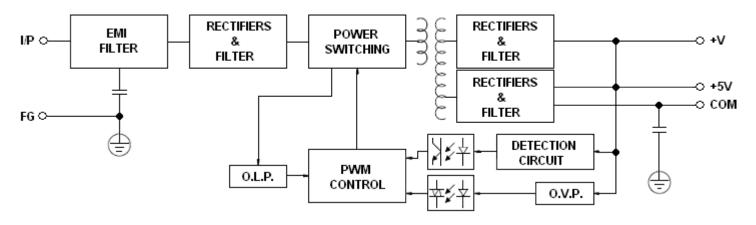
OUTPUT VOLTAGE / CURRENT RATING CHART

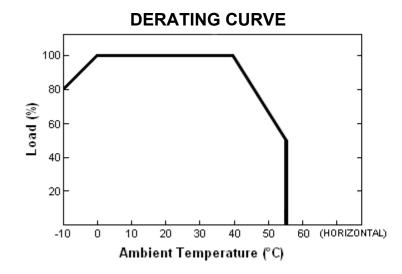
Mod	iel	Input Voltage	Output Voltage	Output Current Range	Output Current	Ripple & Noise	Output Power
PSMPD65A	Channel 1		5 VDC	0.4 ~ 7.0A	5.5A	60mVp-p	61W
FSWIFDOSA	Channel 2	90~264VAC	12 VDC	0.2 ~ 3.2A	2.8A	150mVp-p	OTVV
PSMPD65B	Channel 1	127~370VDC	5 VDC	0.4 ~ 6A	3.5A	60mVp-p	66W
F SIMIT DOSB	Channel 2		24 VDC	0.2 ~ 2.6A	2A	150mVp-p	OOVV

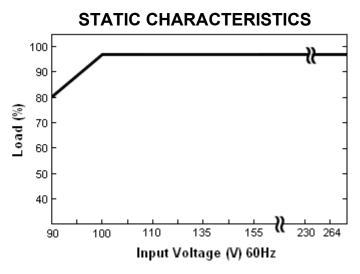
NOTES

- 1. All parameters are specified at 230VAC input, rated load, 25°C ambient.
- 2. Tolerances include set up tolerance, line regulation, load regulation.
- 3. Line regulation is measured from low line to high line at rated load.
- 4. Mounting holes M1 and M2 should be grounded for EMI purposes.
- 5. Ripple & noise are measured at 20MHz by using a 12" twisted pair terminated with a 0.1uF & 47uF capacitor.

BLOCK DIAGRAM



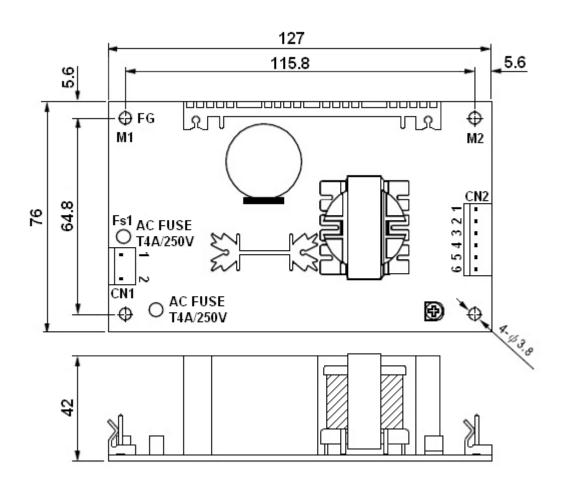






MECHANICAL DRAWING

Unit: mm



AC Input Connector (CN1): Molex 5277-02 or equivalent

Pin. No	Assignment	Mating Housing	Terminal	
1	AC/N	Molex 5195	Molex 5194	
2	AC/L	or equivalent	or equivalent	

DC Output Connector (CN2): Molex 5273-06 or equivalent

Pin No.	Assignment	Mating Housing	Terminal	
1	+V			
2,3	+5V	Molex 5195	Molex 5194 or equivalent	
4,5	СОМ	or equivalent		
6	NC			