


3-Pole Filter for WLL Base Station TX Filter

B69843N3457A120

Filter

Data Sheet



Application

• RF filter for WLL (Wireless Local Loop)

Features

- SMD filter consisting of coupled resonators with stepped impedances
- MgTiO₃-CaTiO₃ ($\epsilon_r = 21 / TC_f = 0 \pm 10 \text{ ppm/K}$) with a coating of copper (10µm) and tin (>5µm)
- Excellent reflow solderability, no migration effect due to copper/tin metallization
- ESD insensitivity and ESD protecting due to filter characteristics

Index

Page 2	 Component drawing 					
	• Footprint					
Page 3	Characteristics					
	 Maximum ratings 					
	• Typical passband characteristic					
Page 4	 Processing information 					
	 Soldering requirements 					
	 Delivery mode 					

ISSUE DATE	05.07.04	ISSUE	P1	PUBLISHER	SAW MWC PD	PAGE	1/4
------------	----------	-------	----	-----------	------------	------	-----



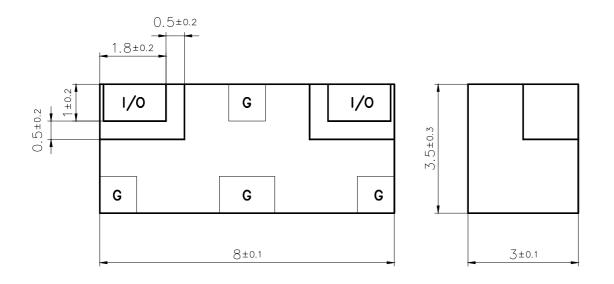
3-Pole Filter for WLL Base Station TX Filter

B69843N3457A120

Filter

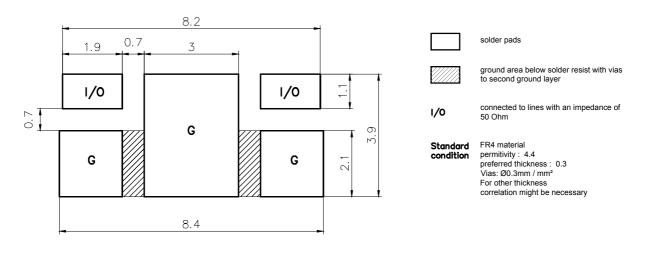
Data Sheet

Component drawing



View from below onto the solder terminals and view from beside

Recommended Footprint



ISSUE DATE 05.07.04	ISSUE	P1	PUBLISHER	SAW MWC PD	PAGE	2/4
---------------------	-------	----	-----------	------------	------	-----



3-Pole Filter for WLL Base Station TX Filter

B69843N3457A120

Filter

Data Sheet

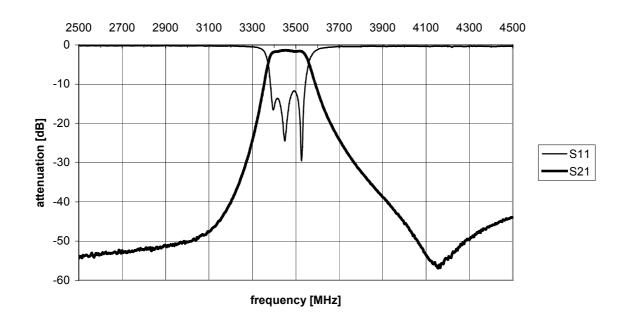
Characteristics

		min.	typ.	max.	
Center frequency	f _C	-	3450.0	-	MHz
Insertion loss	αιΓ		1.6	2.0	dB
Passband	В	120			MHz
Amplitude ripple (peak - peak) at any 10MHz BW				0.4	dB
Standing wave ratio	SWR		1.5	2.0	
Impedance Power	Ζ		50		Ω
	Р			1.0	W
Attenuation	α				
at 2944 to 3044 MHz		45	51		dB
at 3800 to 4200 MHz		20	29		dB

Maximum ratings

IEC climatic category (IEC 68-1)		- 40/+ 90/56	
Operating temperature	$ au_{ m op}$	-40 / + 85	°C

Typical passband characteristic



ISSUE DATE	05.07.04	ISSUE	P1	PUBLISHER	SAW MWC PD	PAGE	3/4
------------	----------	-------	----	-----------	------------	------	-----



3-Pole Filter for WLL Base Station TX Filter

B69843N3457A120

Filter

Data Sheet

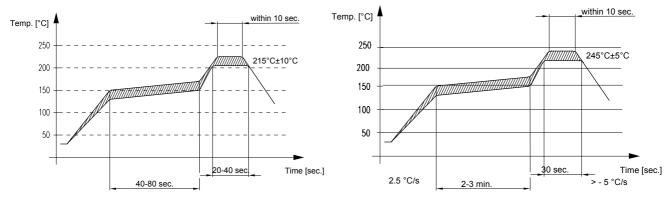
Processing information

• Wettability to IEC 68-2-58: \geq 75% (after aging)

Soldering Requirements

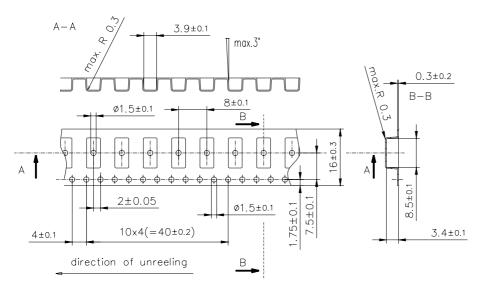
	Profile for eutectic SnPb solder paste	Profile for leadfree solder paste	
Soldering type	reflow	reflow	
Maximum soldering temperature (measuring point on top surface of the component)	235 (max. 2 sec.) 225 (max. 10 sec.)	260 (max. 2 sec.) 250 (max. 10 sec.)	°C °C

Recommended soldering conditions (infrared):



Delivery mode

- Blister tape acc. to IEC 286-3, PS, grey
- Pieces/tape: 2000



© EPCOS AG 2001. All Rights Reserved. Reproduction, publication and dissemination of this data sheet, enclosures hereto and the information contained therein without EPCOS' prior express consent is prohibited.

The information contained in this data sheet describes the type of component and shall not be considered as guaranteed characteristics. Purchase orders are subject to the General Conditions for the Supply of Products and Services of the Electrical and Electronics Industry recommended by the ZVEI (German Electrical and Electronic Manufacturers' Association), unless otherwise agreed.

ISSUE DATE	05.07.04 ISSUE	P1 PUBLISHER	P1	SAW MWC PD	PAGE	4/4	
------------	----------------	--------------	----	------------	------	-----	--