

### **Technical Data Sheet**

# **TOP View LEDs (Preliminary)**

### 67-21BUSOC/S530-XX/TR8

#### **Features**

- PLCC-2 package.
- High flux output.
- High current capability.
- White package.
- Optical indicator.
- Colorless clear window.
- Ideal for backlight and light pipe application.
- Inter reflector.
- Suitable for automatic placement equipment.
- Suitable for reflow and wave solder processes.
- · Available on tape and reel (12mm Tape).
- Pb-free.
- The product itself will remain within RoHS compliant version.



The 67-21B series is available in soft orange, red and yellow. Due to the package design, the LED has wide viewing angle and optimized light coupling by inter reflector. This feature makes the 67-21B series LED ideal for light pipe application. The low current requirement makes this device ideal for portable equipment or any other application where power is at a premium.

#### **Applications**

- Automotive: indoor and outdoor lighting.
- Indicator and backlight for audio and video equipment.
- Indicator and backlight in office and family equipment.
- Flat backlight for LCD's, switches and symbols.
- Light pipe application.
- General use.

#### **Device Selection Guide**

	Chip		
Material	Emitted Color	Lens Color	
AlGaInP	Reddish Orange	Water Clear	

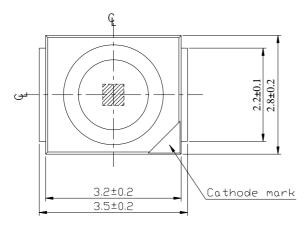


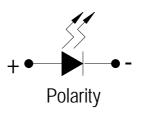
Page: 1 of 9

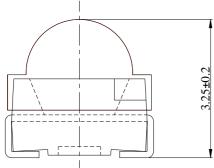
Rev. 1

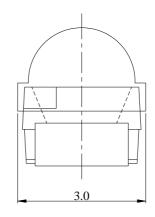
# 67-21BUSOC/S530-XX/TR8

## **Package Dimensions**

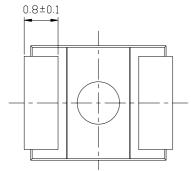


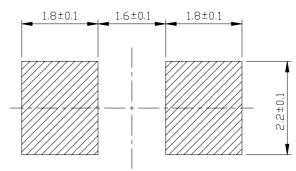






## For reflow soldering (propose)





**Notes:** 1.All dimensions are in millimeters

2.Tolerances Unless Dimension = ±0.1mm



# 67-21BUSOC/S530-XX/TR8

# **Absolute Maximum Ratings (T<sub>a</sub>=25**

Parameter	Symbol	Rating	Unit
Reverse Voltage	$V_R$	5	V
Forward Current	$I_{\mathrm{F}}$	25	mA
Operating Temperature	Topr	-40 ~ +85	
Storage Temperature	Tstg	-40~ +100	
Electrostatic Discharge (HBM)	ESD	2000	V
Power Dissipation	Pd	60	mW
Peak Forward Current(Duty 1/10 @ 1KHz)	$ m I_{FP}$	60	mA
Soldering Temperature	Tsol	Reflow Soldering: 260 Hand Soldering: 350	for 10 sec.

# **Electronic Optical Characteristics (T<sub>a</sub>=25)**:

Parameter	Symbol	Rank	Min.	Тур.	Max.	Unit	Condition
Luminous Intensity	Iv	A3	110	185		mcd	
		A4	135	220			IF=20mA
		A5	170	270			
		A6	220	365			
Viewing Angle	2 1/2			60		deg	IF=20mA
Peak Wavelength	p			621		nm	IF=20mA
Dominant Wavelength	d			615		nm	IF=20mA
Spectrum Radiation Bandwidth				18		nm	I <sub>F</sub> =20mA
Forward Voltage	VF		1.7	2.0	2.4	V	IF=20mA
Reverse Current	Ir				10	μA	V <sub>R</sub> =5V

Everlight Electronics Co., Ltd.

Device No.:

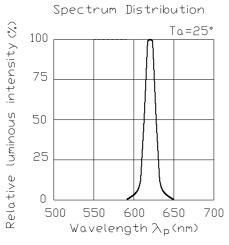
http://www.everlight.com prepared date:23-Sep-2005 Rev. 1

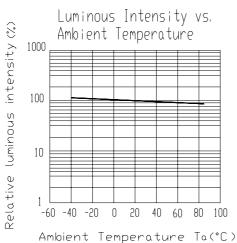
Page: 3 of 9

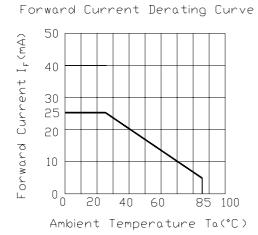
Prepared by:Forrest

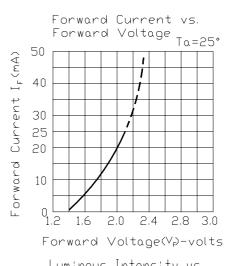
## 67-21BUSOC/S530-XX/TR8

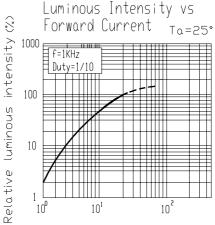
### **Typical Electro-Optical Characteristics Curves**

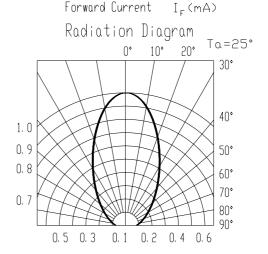












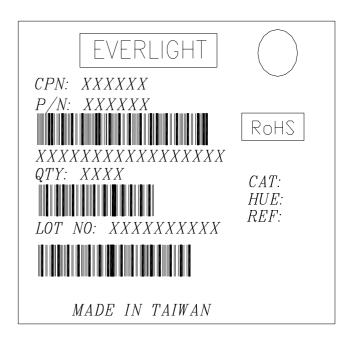
# <u>67-21BUSOC/S530-XX/TR8</u>

## Label explanation

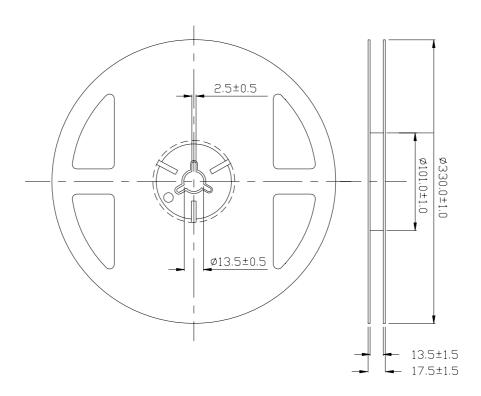
**CAT: Luminous Intensity Rank** 

**HUE: Dom. Wavelength Rank** 

**REF: Forward Voltage Rank** 



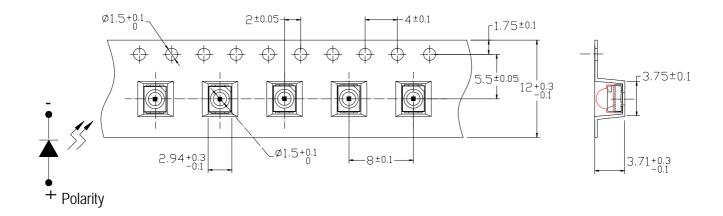
#### **Reel Dimensions**



**Note:** The tolerances unless mentioned is  $\pm 0.1$ mm, Unit = mm

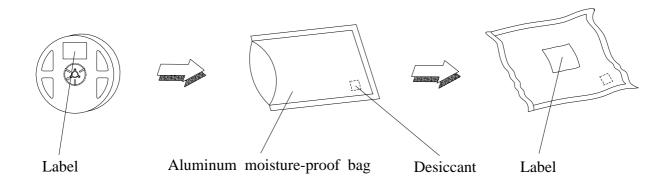
## 67-21BUSOC/S530-XX/TR8

## Carrier Tape Dimensions: Loaded quantity 2000 PCS per reel.



Note: The tolerances unless mentioned is  $\pm 0.1$ mm Unit = mm

### **Moisture Resistant Packaging**



Everlight Electronics Co., Ltd.

Device No.:

http://www.everlight.com prepared date:23-Sep-2005 Rev. 1

Page: 6 of 9

Prepared by:Forrest



# 67-21BUSOC/S530-XX/TR8

## **Reliability Test Items And Conditions**

The reliability of products shall be satisfied with items listed below.

Confidence level: 90%

LTPD: 10%

No.	Items	Test Condition	Test Hours/Cycles	Sample Size	Ac/Re
1	Reflow Soldering	Temp.: 260 ±5 Min. 5sec.	6 Min.	22 PCS.	0/1
2	Temperature Cycle	H: +100 15min 5 min L: -40 15min	300 Cycles	22 PCS.	0/1
3	Thermal Shock	H:+100 5min 10 sec L:-10 5min	300 Cycles	22 PCS.	0/1
4	High Temperature Storage	Temp. : 100	1000 Hrs.	22 PCS.	0/1
5	Low Temperature Storage	Temp. : -40	1000 Hrs.	22 PCS.	0/1
6	DC Operating Life	$I_F = 20 \text{ mA}$	1000 Hrs.	22 PCS.	0/1
7	High Temperature / High Humidity	85 / 85%RH	1000 Hrs.	22 PCS.	0/1

Rev. 1

Prepared by:Forrest

Page: 7 of 9



## 67-21BUSOC/S530-XX/TR8

#### **Precautions For Use**

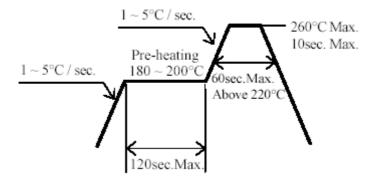
1. Over-current-proof

Customer must apply resistors for protection, otherwise slight voltage shift will cause big current change (Burn out will happen).

- 2. Storage
  - 2.1 Do not open moisture proof bag before the products are ready to use.
  - 2.2 Before opening the package: The LEDs should be kept at 30 or less and 90%RH or less.
  - 2.3 After opening the package: The LED's floor life is 1 year under 30 deg C or less and 60% RH or less. If unused LEDs remain, it should be stored in moisture proof packages.
  - 2.4 If the moisture absorbent material (silica gel) has faded away or the LEDs have exceeded the storage time, baking treatment should be performed using the following conditions.

Baking treatment: 60±5 for 24 hours.

- 3. Soldering Condition
- 3.1 Pb-free solder temperature profile



- 3.2 Reflow soldering should not be done more than two times.
- 3.3 When soldering, do not put stress on the LEDs during heating.
- 3.4 After soldering, do not warp the circuit board.



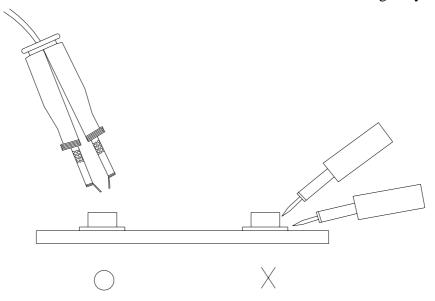
## 67-21BUSOC/S530-XX/TR8

#### 4. Soldering Iron

Each terminal is to go to the tip of soldering iron temperature less than 350 for 3 seconds within once in less than the soldering iron capacity 25W. Leave two seconds and more intervals, and do soldering of each terminal. Be careful because the damage of the product is often started at the time of the hand solder.

#### 5.Repairing

Repair should not be done after the LEDs have been soldered. When repairing is unavoidable, a double-head soldering iron should be used (as below figure). It should be confirmed beforehand whether the characteristics of the LEDs will or will not be damaged by repairing.



EVERLIGHT ELECTRONICS CO., LTD.

Office: No 25, Lane 76, Sec 3, Chung Yang Rd, Tucheng, Taipei 236, Taiwan, R.O.C Tel: 886-2-2267-2000, 2267-9936

Fax: 886-2267-6244, 2267-6189, 2267-6306

http://www.everlight.com

Everlight Electronics Co., Ltd.

Device No.:

prepared date:23-Sep-2005

http://www.everlight.com

Rev. 1

Page: 9 of 9

Prepared by:Forrest