

## 5484/BADC-AFHA/X/MS

#### **Features**

- High luminous intensity output
- Oval Shape
- Well defined spatial radiation
- Wide viewing angle  $(2 \theta_{1/2}) : 100^{\circ} / 40^{\circ}$
- UV resistant epoxy
- The product itself will remain within RoHS compliant version



#### **Descriptions**

- This precision optical performance oval LED is specifically designed for passenger information signs
- This lamp has matched radiation patterns with red and green mixing color applications
- Superior performance in outdoor environment

### **Applications**

- Color graphic signs
- Message boards
- Variable message signs (VMS)
- Commercial outdoor advertising

#### **Device Selection Guide**

LED Part No.	Chip Material	<b>Emitted Color</b>	Lens Color	Stopper
5484/BADC-AFHA/MS	LON	a Di	DI D'CC I	No
5484/BADC-AFHA/P/MS	InGaN	Super Blue	Blue Diffused	Yes

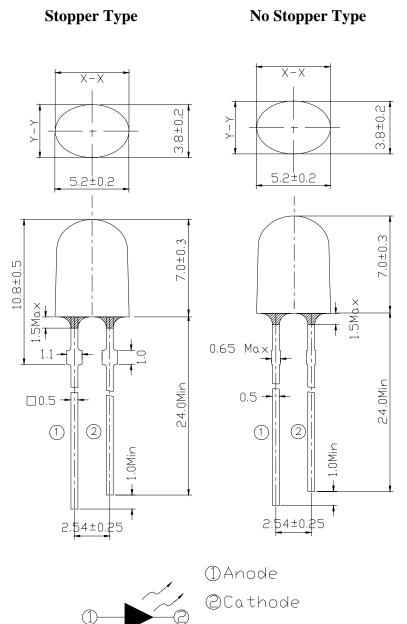
Everlight Electronics Co., Ltd. http\\:www.everlight.com Rev 1 Page: 1 of 6

Device Number: DLE-548-024 Prepared date:06-28-2006 Prepared by: Grace Shen



# 5484/BADC-AFHA/X/MS

### **Package Dimensions**



#### **Notes:**

- All dimensions are in millimeters, tolerance is 0.25mm except being specified.
- Protruded resin under flange is 1.5mm Max LED.
- Bare copper alloy is exposed at tie-bar portion after cutting.



## 5484/BADC-AFHA/X/MS

#### Absolute Maximum Rating $(T_a=25^{\circ}C)$

Parameter	Symbol	<b>Absolute Maximum Rating</b>	Unit
Forward Current	$I_{\mathrm{F}}$	30	mA
Pulse Forward Current (Duty1/10@ 1KHz)	$I_{\mathrm{FP}}$	100	mA
Operating Temperature	$T_{ m opr}$	-40 ~ +85	$^{\circ}\! \mathbb{C}$
Storage Temperature	$T_{ m stg}$	-40 ~ +100	$^{\circ}\! \mathbb{C}$
Soldering Temperature	$T_{sol}$	260 ±5	$^{\circ}\!\mathbb{C}$
Power Dissipation	P <sub>d</sub>	100	mW
Reverse Voltage	VR	5	V

Notes: Soldering time ≤ 5 seconds.

#### Electro-Optical Characteristics ( $T_a=25^{\circ}C$ )

Parameter	Symbol	Min.	Typ.	Max.	Unit	Condition
Luminous Intensity	$I_V$	450	715	900	mcd	
Viewing Angle	$2 heta_{ ext{1/2}}$		X:100Y:40		deg	
Peak Wavelength	λp		468			T 20 A
Dominant Wavelength	$\lambda_d$	465	470	475	nm	$I_F=20mA$
Spectrum Half width	Δλ		26			
Forward Voltage	$V_{\mathrm{F}}$	2.8	3.4	3.6	V	
Reverse Current	$I_R$			50	μΑ	V <sub>R</sub> =5V

Rank Combination (I<sub>F</sub>=20mA)

Rank	F	G	Н
Luminous Intensity	450~565	565~715	715~900

<sup>\*</sup>Measurement Uncertainty of Luminous Intensity: ±15%

Unit:mcd

Rank	0	1	2	3
Forward Voltage	2.8~3.0	3.0~3.2	3.2~3.4	3.4~3.6

<sup>\*</sup>Measurement Uncertainty of Forward Voltage: ±0.1V

Unit:V

Rank	1	2	
Dominant Wavelength	465~470	470~475	

<sup>\*</sup>Measurement Uncertainty of Dominant Wavelength ±1.0nm

Unit:nm

Everlight Electronics Co., Ltd. http\\:www.everlight.com Rev 1 Page: 3 of 6

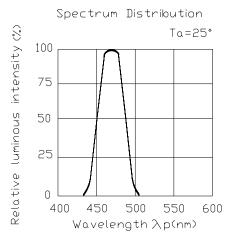
Device Number: DLE-548-024 Prepared date:06-28-2006 Prepared by: Grace Shen

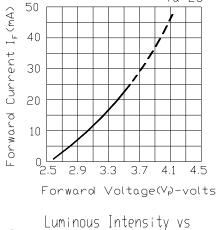
<sup>\*</sup>The quantity ratio of the ranks is decided by EVERLIGHT.



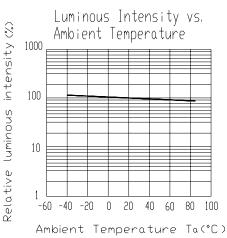
## 5484/BADC-AFHA/X/MS

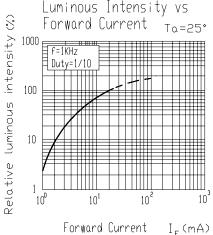
## **Typical Electro-Optical Characteristics Curves**

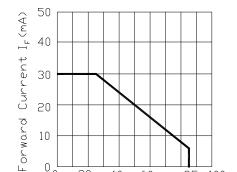




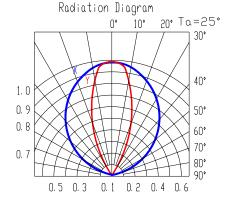
Forward Voltage







Forward Current Derating Curve



Forward Voltage(V<sub>P</sub>)-volts

Everlight Electronics Co., Ltd. Device Number: DLE-548-024

http\\:www.everlight.com Prepared date:06-28-2006 Rev 1

Page: 4 of 6

Prepared by: Grace Shen



## 5484/BADC-AFHA/X/MS

#### **Packing Quantity Specification**

1.500PCS/1Bag , 5Bags/1Box

2.10Boxes/1Carton

#### **Label Form Specification**

**EVERLIGHT** 

CPN:

P/N:

5484/BADC-AFHA/X/MS

QTY: CAT:

LOT NO: REF:

MADE IN TAIWAN

CPN: Customer's Production Number

P/N : Production Number QTY: Packing Quantity

CAT: Ranks of Luminous Intensity and Forward Voltage

HUE: Ranks of Dominant Wavelength

**REF: Reference** 

LOT No: Lot Number

MADE IN TAIWAN: Production Place

Everlight Electronics Co., Ltd. http\\:www.everlight.com Rev 1 Page: 5 of 6

Device Number: DLE-548-024 Prepared date:06-28-2006 Prepared by: Grace Shen



### 5484/BADC-AFHA/X/MS

#### **Notes**

- 1. Above specification may be changed without notice. EVERLIGHT will reserve authority on material change for above specification.
- 2. When using this product, please observe the absolute maximum ratings and the instructions for using outlined in these specification sheets. EVERLIGHT assumes no responsibility for any damage resulting from use of the product which does not comply with the absolute maximum ratings and the instructions included in these specification sheets.
- 3. These specification sheets include materials protected under copyright of EVERLIGHT corporation. Please don't reproduce or cause anyone to reproduce them without EVERLIGHT's consent.

#### 4. Soldering Condition

Careful attention should be paid during soldering. When soldering, leave more then 3mm from solder joint to case, and soldering beyond the base of the tie bar is recommended.

Avoiding applying any stress to the lead frame while the LEDs are at high temperature particularly when soldering.

Recommended soldering conditions:

Hand Soldering		DIP Soldering		
Temp. at tip of iron	400°C Max. (30W Max.)	Preheat temp.	100°C Max. (60 sec Max.)	
Soldering time	3 sec Max.	Bath temp.	265 Max.	
Distance	3mm Min.(From solder joint to case)	Bath time.	5 sec Max.	
		Distance	3mm Min.	

EVERLIGHT ELECTRONICS CO., LTD.

Office: No 25, Lane 76, Sec 3, Chung Yang Rd, Tucheng, Taipei 236, Taiwan, R.O.C Fax: 886-2267-6244, 2267-6189, 2267-6306

Tel: 886-2-2267-2000, 2267-9936

http:\\www.everlight.com

Everlight Electronics Co., Ltd. http\\:www.everlight.com Rev 1 Page: 6 of 6

Device Number: DLE-548-024 Prepared date:06-28-2006 Prepared by: Grace Shen