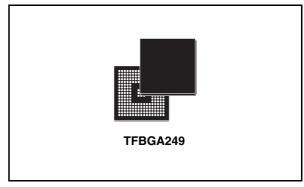


## Sirius overlay decoder

Data Brief

#### **Features**

- De-multiplexes the incoming overlay data stream from the G3 Baseband processor
- Maximal Ratio Combines the signals from the three streams of data (TDM1, TDM2, COFDM)
- Performs diversity combining two demodulated soft symbol streams
- Utilizes internal TDM demodulators for diversity combining cost sensitive applications
- Performs error correction on the overlay data
- Closes the processing loop to control the Diversity Combiner or accepts second L2 input for internal combining
- Presents data to external application processors
- Channels I2S data from Baseband to Application Processors
  - Data can be uncompressed audio
  - Data can be "Data"
- Receives SSPv2 Commands
  - UART
  - Parse data for Overlay and Legacy tune commands
  - Navigation



- Controls the Baseband Processor and DSP via UART ports
  - Required so the Application Processor can interface to a single client
- Provides commands to the Application Processor
- Memory Interfaces
  - SDR SDRAM to support the four second buffer and de-interleaving
  - FLASH for the storage of Firmware

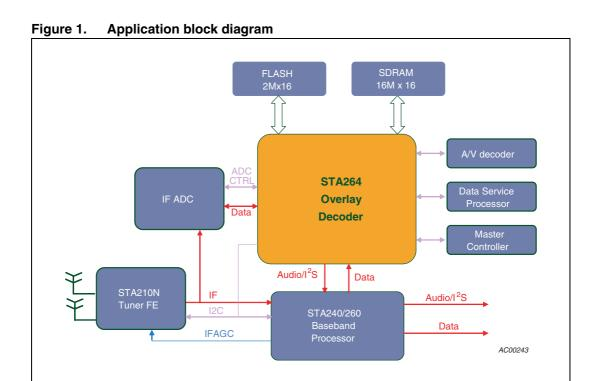
#### **Description**

The STA264 ASIC is a fully integrated processor for Sirius Satellite Digital Radio Service (SDARS) that allows for decoding of Layer 2 hierarchical data.

Table 1. Device summary

Order code	Package	Packing
STA264	TFBGA249	Tray
STA264TR	TFBGA249	Tape and reel

## 1 Application block diagram



## 2 Electrical characteristics

## 2.1 Absolute maximum ratings

Table 2. Absolute maximum ratings

Symbol	Parameter	Value	Unit
VDD_core	Core 1.2V Power supply Voltage	1.32	V
VDD_io	IO Ring 3.3V Power Supply Voltage	3.6	V
VDDD_pll	PLL 1.2V Power supply Voltage	1.32	V
VDDA_pll	PLL 2.5V Power supply Voltage	2.75	V
VDDA_otp	OTP 2.5V Power supply Voltage	2.75	V
VDDA_saf	OTP 2.5V Power supply Voltage	2.75	V
Tstg	Storage Temperature	-50 to +150	°C
Toper	Operative Ambient Temperature	-40 to +85	°C
Tj	Operative Junction Temperature	-40 to +125	°C

### 2.2 Thermal data

Table 3. Thermal data

Symbol	Parameter	Value	Unit
Rj-amb	Thermal Resistance junction to ambient <sup>(1)</sup>	35	ºC/W

<sup>1.</sup> According to JEDEC specification on a 4 layers board

**577** 


**Package information STA264** 

#### 3 **Package information**

In order to meet environmental requirements, ST offers these devices in ECOPACK® packages. These packages have a Lead-free second level interconnect. The category of second Level Interconnect is marked on the package and on the inner box label, in compliance with JEDEC Standard JESD97. The maximum ratings related to soldering conditions are also marked on the inner box label.

ECOPACK is an ST trademark. ECOPACK specifications are available at: www.st.com.

TFBGA 249 mechanical data and package dimensions



STA264 Revision history

# 4 Revision history

Table 4. Document revision history

Date	Revision	Changes
18-Jun-2007	1	Initial release.
13-Jul-2007	2	Updated the features section.

#### Please Read Carefully:

Information in this document is provided solely in connection with ST products. STMicroelectronics NV and its subsidiaries ("ST") reserve the right to make changes, corrections, modifications or improvements, to this document, and the products and services described herein at any time, without notice.

All ST products are sold pursuant to ST's terms and conditions of sale.

Purchasers are solely responsible for the choice, selection and use of the ST products and services described herein, and ST assumes no liability whatsoever relating to the choice, selection or use of the ST products and services described herein.

No license, express or implied, by estoppel or otherwise, to any intellectual property rights is granted under this document. If any part of this document refers to any third party products or services it shall not be deemed a license grant by ST for the use of such third party products or services, or any intellectual property contained therein or considered as a warranty covering the use in any manner whatsoever of such third party products or services or any intellectual property contained therein.

UNLESS OTHERWISE SET FORTH IN ST'S TERMS AND CONDITIONS OF SALE ST DISCLAIMS ANY EXPRESS OR IMPLIED WARRANTY WITH RESPECT TO THE USE AND/OR SALE OF ST PRODUCTS INCLUDING WITHOUT LIMITATION IMPLIED WARRANTIES OF MERCHANTABILITY, FITNESS FOR A PARTICULAR PURPOSE (AND THEIR EQUIVALENTS UNDER THE LAWS OF ANY JURISDICTION), OR INFRINGEMENT OF ANY PATENT, COPYRIGHT OR OTHER INTELLECTUAL PROPERTY RIGHT.

UNLESS EXPRESSLY APPROVED IN WRITING BY AN AUTHORIZED ST REPRESENTATIVE, ST PRODUCTS ARE NOT RECOMMENDED, AUTHORIZED OR WARRANTED FOR USE IN MILITARY, AIR CRAFT, SPACE, LIFE SAVING, OR LIFE SUSTAINING APPLICATIONS, NOR IN PRODUCTS OR SYSTEMS WHERE FAILURE OR MALFUNCTION MAY RESULT IN PERSONAL INJURY, DEATH, OR SEVERE PROPERTY OR ENVIRONMENTAL DAMAGE. ST PRODUCTS WHICH ARE NOT SPECIFIED AS "AUTOMOTIVE GRADE" MAY ONLY BE USED IN AUTOMOTIVE APPLICATIONS AT USER'S OWN RISK.

Resale of ST products with provisions different from the statements and/or technical features set forth in this document shall immediately void any warranty granted by ST for the ST product or service described herein and shall not create or extend in any manner whatsoever, any liability of ST.

ST and the ST logo are trademarks or registered trademarks of ST in various countries.

Information in this document supersedes and replaces all information previously supplied.

The ST logo is a registered trademark of STMicroelectronics. All other names are the property of their respective owners.

© 2007 STMicroelectronics - All rights reserved

STMicroelectronics group of companies

Australia - Belgium - Brazil - Canada - China - Czech Republic - Finland - France - Germany - Hong Kong - India - Israel - Italy - Japan - Malaysia - Malta - Morocco - Singapore - Spain - Sweden - Switzerland - United Kingdom - United States of America

www.st.com

577