

DA108S1 DA112S1

ASD (Application Specific Devices)

Diode Array

Main applications

- Protection of logic side of ISDN S-interface
- Protection of I/O lines of microcontroller
- Signal conditioning

Features

- Array of 8 or 12 diodes
- Low input capacitance
- Suitable for digital line protection


Description

ARRAY of 8 or 12 diodes configured by cells of 2 diodes, each cell being used to protect signal line from transient overvoltages by clamping action.

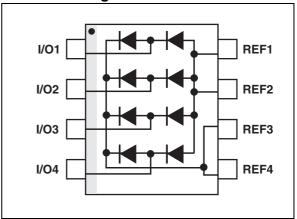
COMPLIES WITH FOLLOWING STANDARDS:

IEC 61000-4-2 Level 4:

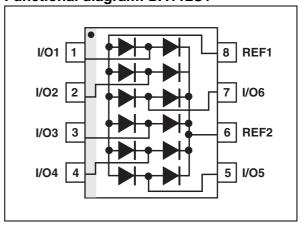
- 15kV (air discharge)
- 8kV (contact discharge)



Functional diagram: DA108S1



Functional diagram: DA112S1



Characteristics DA108S1 / DA112S1

1 Characteristics

Table 1. Absolute maximum ratings ($T_{amb} = 25$ °C)

, unip					
Symbol	Parameter	Value	Unit		
V _{RRM}	Repetitive peak reverse voltage (for one single diode)	200	V		
I _{PP}	Repetitive peak forward current (see Note 1)	100	Α		
Р	Power dissipation	0.73	W		
T _{stg}	Storage temperature range	-55 to + 150	°C		
Tj	Maximum operating junction temperature	150	°C		
TL	Maximum lead temperature for soldering during 10 s.	260	°C		

Note: 1 The surge is repeated after the device returns to ambient temperature

Table 2. Thermal resistances

Symbol	Parameter	Value	Unit
R _{th (j-a)}	Junction to ambient	170	°C/W

Table 3. Electrical characteristics($T_{amb} = 25 \, ^{\circ}C$)

Symbol	Parameter		Max.	Unit	
I _R	Peak forward voltage	I _{PP} = 12 A, 8/20 μS	DA108S1	9	V
			DA112S1	12	
V _F	Forward voltage	I _F = 50 mA		1.2	V
I _R	Reverse leakage current	V _R = 15 V		2	μΑ

DA108S1 / DA112S1 Characteristics

Figure 1. Input capacitance

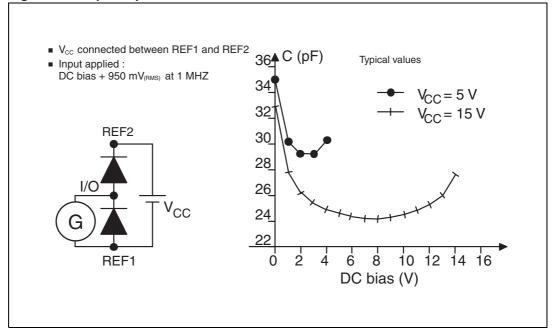
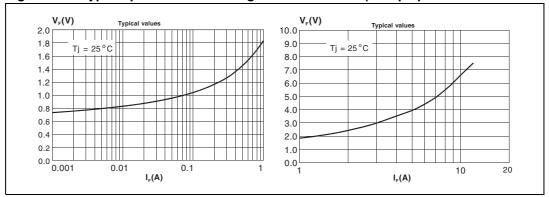


Figure 2. Typical peak forward voltage characteristics (8/20 µs pulse



577

Characteristics DA108S1 / DA112S1

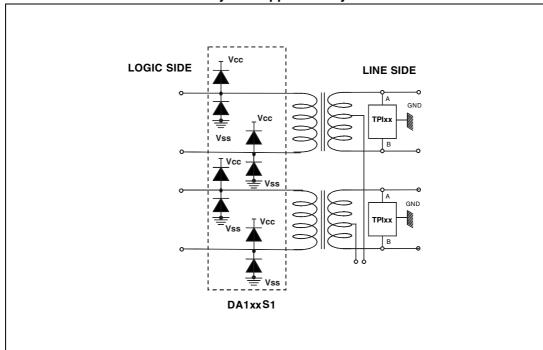
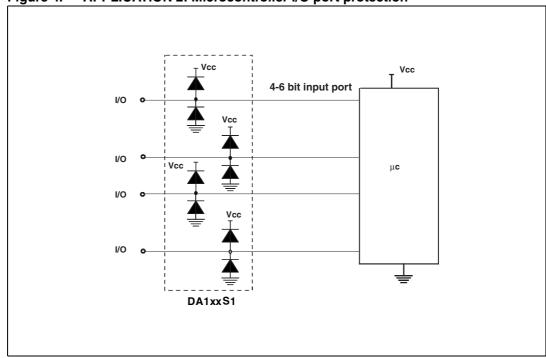


Figure 3. APPLICATION 1: ISDN Interface ProtectionResidual lightning surges at transformer secondary are suppressed by DA108S1

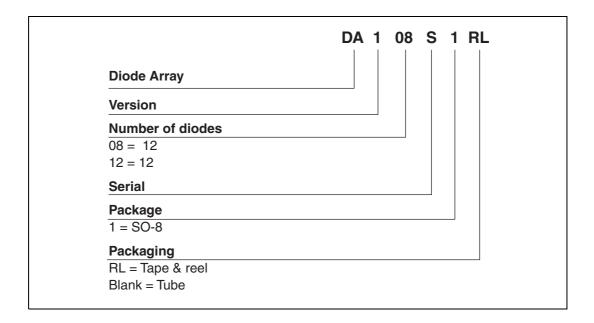
Figure 4. APPLICATION 2: Microcontroller I/O port protection



Note: **IMPORTANT**: DA108S1 must imperatively be connected to the reference voltages by REF1 and REF2.

4/8

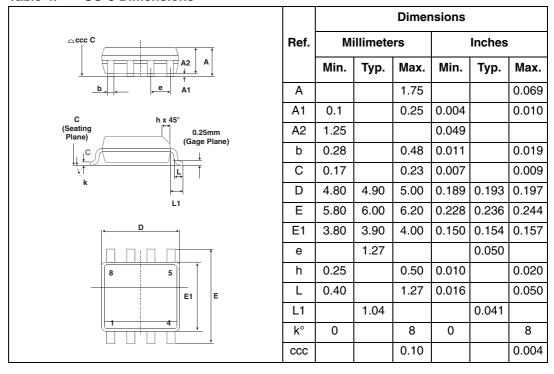
2 Ordering information scheme



3 Package mechanical data

Epoxy meets UL94, V0

Table 4. SO-8 Dimensions



In order to meet environmental requirements, ST offers these devices in ECOPACK® packages. These packages have a lead-free second level interconnect. The category of second level interconnect is marked on the package and on the inner box label, in compliance with JEDEC Standard JESD97. The maximum ratings related to soldering conditions are also marked on the inner box label. ECOPACK is an ST trademark. ECOPACK specifications are available at: www.st.com.

4 Ordering information

Part number	Marking	Package	Weight	Base qty	Delivery mode
DA108S1	DA108S	- SO-8	0.11 g	100	Tube
DA108S1RL	DA 1003			2500	Tape and reel ⁽¹⁾
DA112S1	DA112S			100	Tube
DA112S1RL	DATIZO			2500	Tape and reel ⁽¹⁾

^{1.} Preference packaging is tape and reel

5 Revision history

Date	Revision	Changes
Aug-2001	4	Last release.
15-Feb-2007	5	Reformatted to current standard. Standard typing error corrected.

Please Read Carefully:

Information in this document is provided solely in connection with ST products. STMicroelectronics NV and its subsidiaries ("ST") reserve the right to make changes, corrections, modifications or improvements, to this document, and the products and services described herein at any time, without notice.

All ST products are sold pursuant to ST's terms and conditions of sale.

Purchasers are solely responsible for the choice, selection and use of the ST products and services described herein, and ST assumes no liability whatsoever relating to the choice, selection or use of the ST products and services described herein.

No license, express or implied, by estoppel or otherwise, to any intellectual property rights is granted under this document. If any part of this document refers to any third party products or services it shall not be deemed a license grant by ST for the use of such third party products or services, or any intellectual property contained therein or considered as a warranty covering the use in any manner whatsoever of such third party products or services or any intellectual property contained therein.

UNLESS OTHERWISE SET FORTH IN ST'S TERMS AND CONDITIONS OF SALE ST DISCLAIMS ANY EXPRESS OR IMPLIED WARRANTY WITH RESPECT TO THE USE AND/OR SALE OF ST PRODUCTS INCLUDING WITHOUT LIMITATION IMPLIED WARRANTIES OF MERCHANTABILITY, FITNESS FOR A PARTICULAR PURPOSE (AND THEIR EQUIVALENTS UNDER THE LAWS OF ANY JURISDICTION), OR INFRINGEMENT OF ANY PATENT, COPYRIGHT OR OTHER INTELLECTUAL PROPERTY RIGHT.

UNLESS EXPRESSLY APPROVED IN WRITING BY AN AUTHORIZED ST REPRESENTATIVE, ST PRODUCTS ARE NOT RECOMMENDED, AUTHORIZED OR WARRANTED FOR USE IN MILITARY, AIR CRAFT, SPACE, LIFE SAVING, OR LIFE SUSTAINING APPLICATIONS, NOR IN PRODUCTS OR SYSTEMS WHERE FAILURE OR MALFUNCTION MAY RESULT IN PERSONAL INJURY, DEATH, OR SEVERE PROPERTY OR ENVIRONMENTAL DAMAGE. ST PRODUCTS WHICH ARE NOT SPECIFIED AS "AUTOMOTIVE GRADE" MAY ONLY BE USED IN AUTOMOTIVE APPLICATIONS AT USER'S OWN RISK.

Resale of ST products with provisions different from the statements and/or technical features set forth in this document shall immediately void any warranty granted by ST for the ST product or service described herein and shall not create or extend in any manner whatsoever, any liability of ST.

ST and the ST logo are trademarks or registered trademarks of ST in various countries.

Information in this document supersedes and replaces all information previously supplied.

The ST logo is a registered trademark of STMicroelectronics. All other names are the property of their respective owners.

© 2007 STMicroelectronics - All rights reserved

STMicroelectronics group of companies

Australia - Belgium - Brazil - Canada - China - Czech Republic - Finland - France - Germany - Hong Kong - India - Israel - Italy - Japan - Malaysia - Malta - Morocco - Singapore - Spain - Sweden - Switzerland - United Kingdom - United States of America

www.st.com

577