



Unit: inch (mm)

DATA SHEET

SOD-123

BAV19W~BAV21W

SURFACE MOUNT SWITCHING DIODES

VOLTAGE 120-250 Volts POWER 410mWatts

FEATURES

- · Fast switching speed.
- Surface mount package Ideally Suited for Automatic insertion
- Electrically Identical to Standard JEDEC
- High Conductance
- Pb free product are available: 99% Sn above can meet Rohs environment substance directive request

.154(3.90) .141(3.60) .110(2.8) .098(2.5) .098(2.5) .098(2.5) .098(2.5) .098(2.5) .096(.40)MIN

MECHANICAL DATA

Case: SOD-123, Plastic

Terminals: Solderable per MIL-STD-202G, Method 208

Approx. Weight: 0.0104 gram

MAXIMUM RATINGS AND ELECTRICAL CHARACTERISTICS

Ratings at 25°C ambient temperature unless otherwise specified. For capacitive load, derate current by 20%.

| PARAMETER | SYMBOL | BAV19W | BAV20W | BAV21W | UNITS |
|--|----------|-------------|----------|----------|-------|
| Marking Code | | A 8 | A 8 0 | A 8 2 | |
| Reverse Voltage | V R | 100 | 150 | 200 | V |
| Peak Reverse Voltage | VRM | 120 | 200 | 250 | V |
| Rectified Current (Average), Half W ave Rectification with Resistive Load and f>=50 Hz | Ь | 200 | | | m A |
| Peak Forward Surge Current,1.0us | IF S M | 2 .5 | | | A |
| Power Dissipation Derate Above 25°C | Ртот | 410 | | | m W |
| Maximum Forward Voltage at 0.1A | VF | 1.0 | | | V |
| Maximum Reverse Currentat T _J =25°C | Īĸ | 0.1@ 100 | 0.1@ 150 | 0.1@ 200 | uA |
| Typical Junction Capacitance (Notes1) | Сл | 5 .0 | | | pF |
| Maximum Reverse Recovery (Notes2) | Trr | 50 | | | ns |
| Maximum ThermalResistance | R θЈА | 450 | | | °C /W |
| Operating Junction and Storage Temperature Range | TJ, TSTG | -55 to +150 | | | °C |
| | | | | | - |

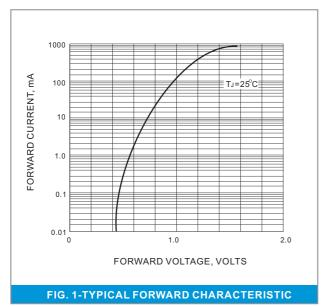
NOTE:

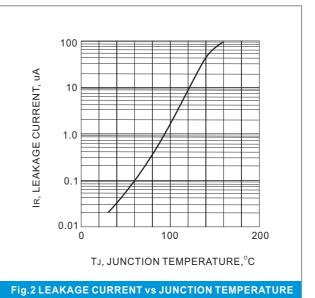
- 1. CJ at VR=0, f=1MHZ
- 2.From IF=10mA to IR=1mA, VR=6Volts, RL=100 Ω

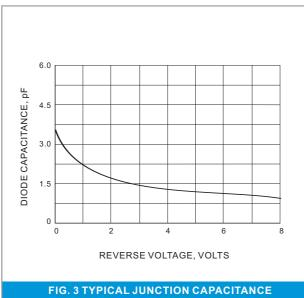
STAD-NOV.17.2004 PAGE . 1

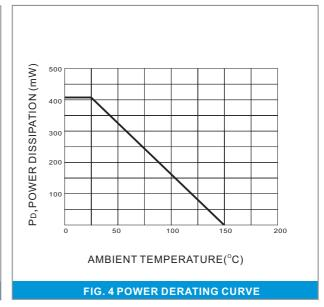










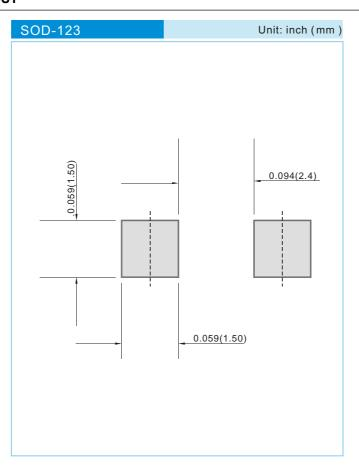


STAD-NOV.17.2004 PAGE . 2





MOUNTING PAD LAYOUT



ORDER INFORMATION

· Packing information

T/R - 10K per 13" plastic Reel

T/R - 3.0K per 7" plastic Reel

LEGAL STATEMENT

IMPORTANT NOTICE

This information is intended to unambiguously characterize the product in order to facilitate the customer's evaluation of the device in the application. The information will help the customer's technical experts determine that the device is compatible and interchangeable with similar devices made by other vendors. The information in this data sheet is believed to be reliable and accurate. The specifications and information herein are subject to change without notice. New products and improvements in products and product characterization are constantly in process. Therefore, the factory should be consulted for the most recent information and for any special characteristics not described or specified.

Copyright Pan Jit International Inc. 2003

All rights reserved. Reproduction in whole or in part is prohibited without the prior written consent of the copyright owner.

The information presented in this document does not form part of any quotation or contract. The information presented is believed to be accurate and reliable, and may change without notice in advance. No liability will be accepted by the publisher for any consequence of use. Publication thereof does not convey nor imply any license under patent or other industrial or intellectual property rights.

STAD-NOV.15.2004 PAGE . 3