SKKE 1200



Rectifier	Diode	Modules
-----------	-------	---------

Target Data

Features

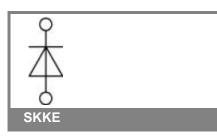
 Precisious metal pressure contacts for high reliability

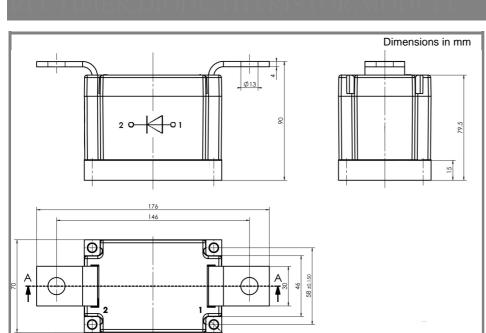
Typical Applications

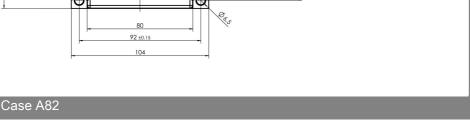
Rectifiers

V _{RSM}	V _{RRM}	I _{FRMS} = 2000 A (maximum value for continuous operation)	
V	V	I _{FAV} = 1180 A (sin. 180; T _c = 100 °C)	
1900	1800	SKKE 1200/18 H4	
2300	2200	SKKE 1200/22 H4	

Symbol	Conditions	Values	Units
I _{FAV}	sin. 180; T _c = 100 °C	1180	А
I _{FSM}	T _{vi} = 25 °C; 10 ms	45000	Α
	T _{vi} = 160 °C; 10 ms	40000	А
i²t	T _{vj} = 25 °C; 8,3 10 ms	10125000	A²s
	T _{vj} = 160 °C; 8,3 10 ms	8000000	A²s
V _F	T _{vi} = 25 °C; I _F = 3000 A	max. 1,4	V
V _(TO)	T _{vi} = 160 °C	max. 0,75	V
r _T	$T_{vi} = 160 \text{ °C}$	max. 0,17	mΩ
I _{RD}	T _{vj} = 160 °C; V _{RD} = V _{RRM}	max. 60	mA
R _{th(j-c)}	cont.	0,0395	K/W
	sin. 180	0,041	K/W
R _{th(c-s)}		0,01	K/W
T _{vi}		- 40 + 160 ¹⁾	°C
T _{stg}		- 40 + 125	°C
V _{isol}	a. c. 50 Hz; r.m.s.; 1 s / 1 min.	4800 / 4000	V~
Ms	to heatsink	6 ± 15%	Nm
Mt	to terminals	18 ± 15 %	Nm
a		5 * 9,81	m/s²
m	approx.	2150	g
Case		A82	







This technical information specifies semiconductor devices but promises no characteristics. No warranty or guarantee expressed or implied is made regarding delivery, performance or suitability.