

DATA SHEET:

SPNovaLEDTM

RGB: 250

SPNovaLED™

Featuring a staggering brilliance and significant flux output, the SPNovaLED™ showcases the latest technological advent in this range. With its extremely high level of brightness and the ultra low high profile, which is only 1.5 mm are highly suitable for both conventional lighting and specialized application such as automotive signal lights, traffic lights, channel lights, tube lights and garden lights among others.





Features:

- > Super high brightness surface mount LED.
- > High flux output.
- > 130° viewing angle.
- > Compact package outline (LxWxH) of 6.0 x 6.0 x 1.5mm.
- > Ultra low height profile 1.5 mm.
- > Designed for high current drive; typically 250 mA.
- > Low junction-to-solder point thermal resistance; R_{TH is} = 50 K/W.
- > Qualified according to JEDEC moisture sensitivity Level 2.
- > Compatible to IR reflow soldering.
- > Environmental friendly; RoHS compliance.
- > SP NovaLED are Class 1M LED products. Do not view directly with optical instrument.

Applications:

- > Signage: Illuminated advertising, special effect lighting.
- > Lighting: garden light, architecture lighting, general lighting, etc



Optical Characteristics at Ta=25°C, If = 250mA

Dout Number	IV Bin	Intensity @ If	Intensity @ If=250mA (mcd)	
Part Number	IV DIII	Min.	Max.	Angle
NMRTB-USS-1				
• Red	Z2	5,600	7,150	130
	AA	7,150	9,000	
True Green	AB	9,000	11,250	
	AC	11,250	14,000	
• Blue	X2	2,240	2,850	
	Y1	2,850	3,550	

Radiant intensity is measured with an accuracy of \pm 11%.

Wavelength Grouping at Ta=25°C

Color	Group	Wavelength distribution (nm)
Red	Full	620 - 630
True Green	A	521 - 526
	В	526 - 531
	С	531 - 536
Blue	A	465 - 470
	В	470 - 475

Dominant wavelength is measured with an accuracy of \pm 1 nm.

Electrical Characteristics at Ta=25°C

Part Number	,	Vf @ If = 250m/	4	Vf @ If = 350mA
r dit italiiboi	Min. (V)	Typ. (V)	Max. (V)	Typ. (V)
NMRTB-USS-1				
• Red	2.2	2.5	2.8	2.6
True Green	3.2	3.5	3.8	3.7
• Blue	3.2	3.4	3.8	3.6

Forward voltage, Vf is measured with a current pulse of 1 ms and an accuracy of \pm 0.1V.



Correlation Between Luminous Intensity And Luminous Flux

Color	IV Bins	Luminous Intensity (mcd)		Luminous Flux (lm)	
30101	IV Bills	Min.	Max.	Min.	Max.
Red	Z2	5,600	7,150	16.8	21.5
	AA	7,150	9,000	21.5	27.0
True Green	AB	9,000	11,250	26.1	32.6
	AC	11,250	14,000	32.6	40.6
Blue	X2	2,240	2,850	5.94	7.55
	Y1	2,850	3,550	7.55	9.41

Note: Data provided above is based on approximation

Material

	Material	
Lead-frame	Cu Alloy With Ag Plating	
Package	High Temperature Resistant Plastic, PPA	
Encapsulate	Silicone Resin	
Soldering Leads	Sn-Sn Plating	

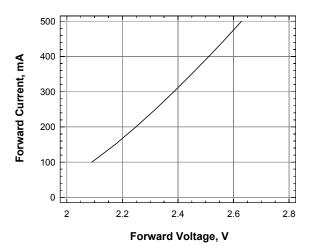
Note: Product has no lead (Pb) content.

Absolute Maximum Ratings

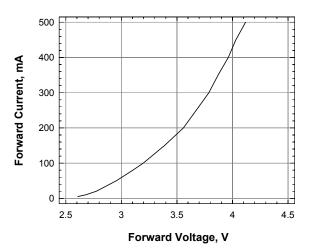
	Maximum Value	Unit
DC forward current (per chip)	250	mA
Peak pulse current (per chip). (D <= 10%; Tp <= 10 msec)	500	mA
Reverse Voltage	Not designed for reverse bias drive	V
ESD Threshold (HBM)	2	kV
LED junction temperature	125	°C
Operating temperature	-40 +100	°C
Storage temperature	-40 +100	°C



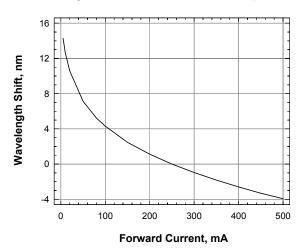
Forward Current Vs Forward Voltage (Red)



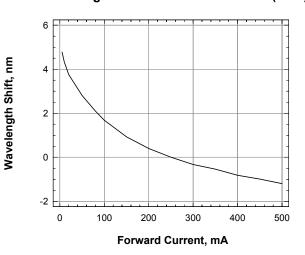
Forward Current Vs Forward Voltage (Blue and True Green)



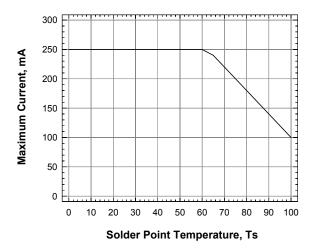
Wavelength Shift Vs Forward Current (True Green)



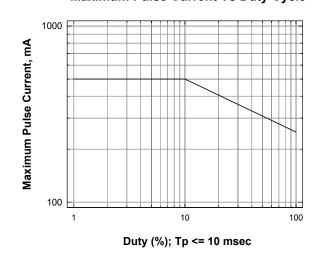
Wavelength Shift Vs Forward Current (Blue)



Maximum Current Vs Solder Point Temperature

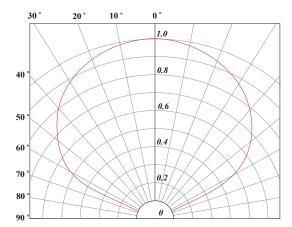


Maximum Pulse Current Vs Duty Cycle





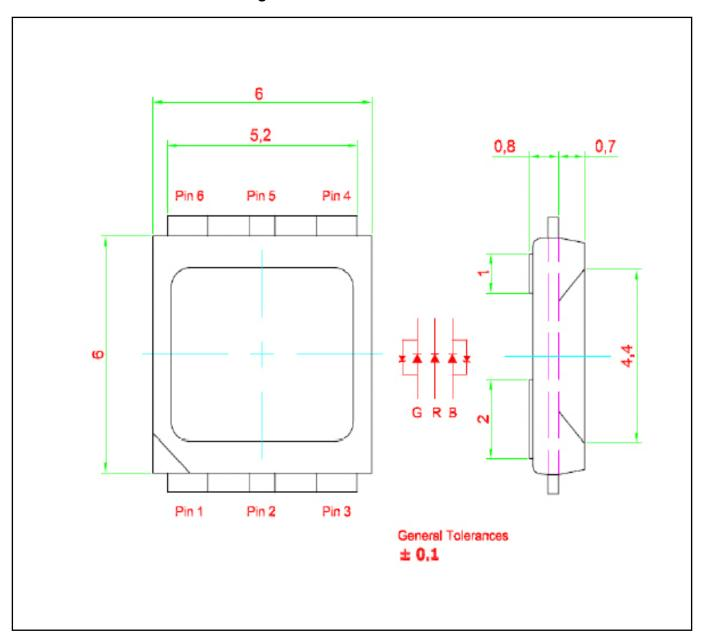
Radiation Pattern



5



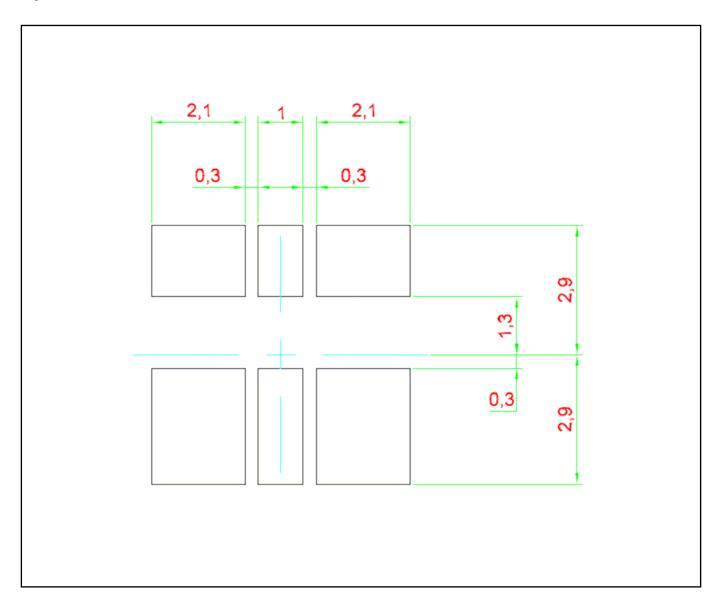
SPNovaLED™ • RGB : 250 Package Outlines





Solder Pad Design

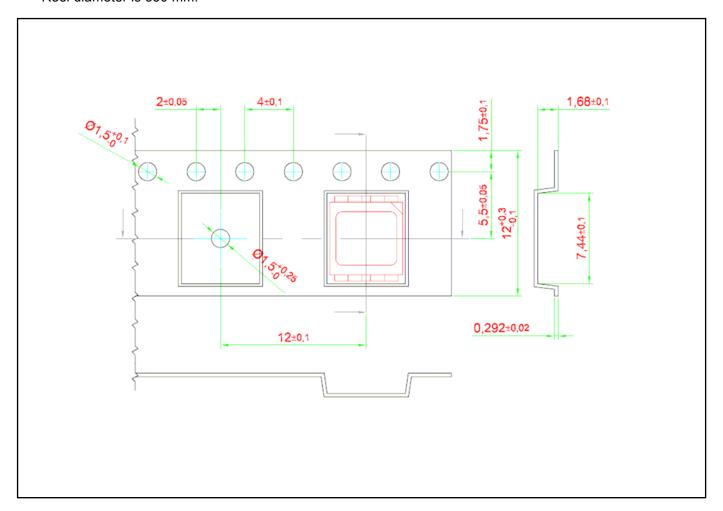
Note: Metal core circuit board (MCPCB) is highly recommended for applications. Please consult sales and marketing for additional information.





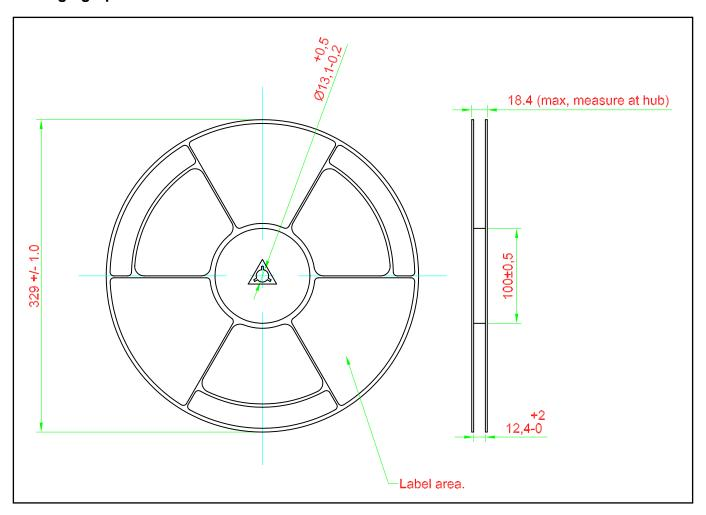
Taping and orientation

- Reels come in quantity of 1000 units.
- Reel diameter is 330 mm.



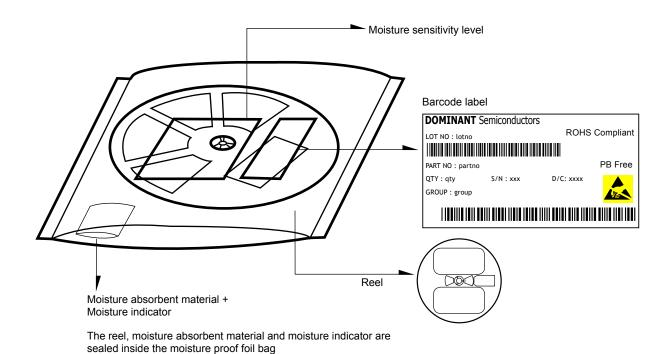


Packaging Specification

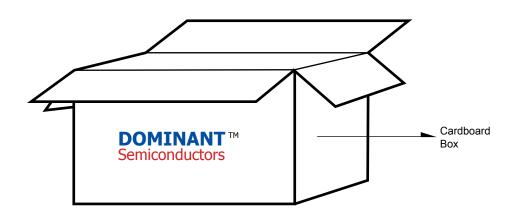




Packaging Specification



	Average 1pc SPNovaLED	1 completed bag (1000pcs)
Weight (gram)	0.188	600 ± 10

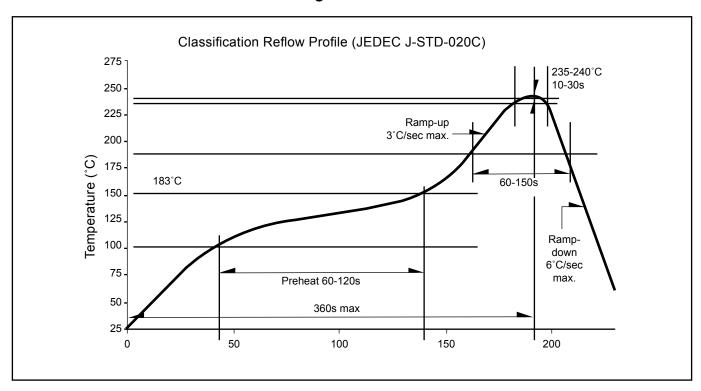


For SPNovaLED™

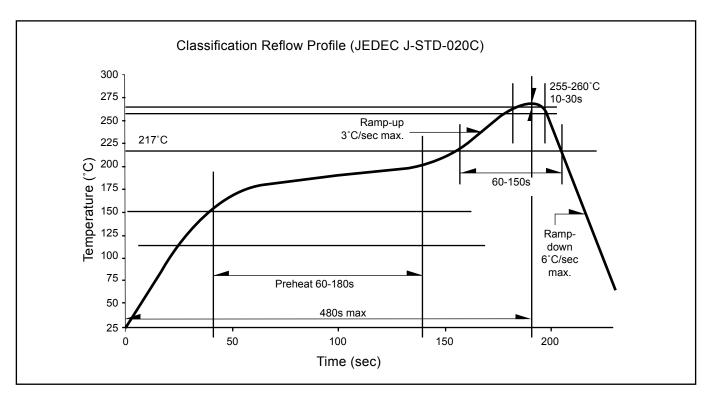
Cardboard Box Size	Dimensions (mm)	Empty Box Weight (kg)	Reel / Box	Quantity / Box (pcs)
Large	416 x 516 x 476	1.74	20 reels MAX	20,000 MAX



Recommended Sn-Pb IR-Reflow Soldering Profile



Recommended Pb-free Soldering Profile





Revision History

Page	Subjects	Date of Modification
-	- Change New Format	08 Feb 2007
1	- Add R _{TH js} = 50 K/W	08 Feb 2007
2	- Amendment on Wavelength Grouping for Red and True Green	08 Feb 2007

NOTE

All the information contained in this document is considered to be reliable at the time of publishing. However, DOMINANT Semiconductors does not assume any liability arising out of the application or use of any product described herein.

DOMINANT Semiconductors reserves the right to make changes at any time without prior notice to any products in order to improve reliability, function or design.

DOMINANT Semiconductors products are not authorized for use as critical components in life support devices or systems without the express written approval from the Managing Director of DOMINANT Semiconductors.



About Us

DOMINANT Semiconductors is a dynamic Malaysian Corporation that is among the world's leading SMT LED Manufacturers. An excellence – driven organization, it offers a comprehensive product range for diverse industries and applications. Featuring an internationally certified quality assurance acclaim, DOMINANT's extra bright LEDs are perfectly suited for various lighting applications in the automotive, consumer and communications as well as industrial sectors. With extensive industry experience and relentless pursuit of innovation, DOMINANT's state-of-art manufacturing, research and testing capabilities have become a trusted and reliable brand across the globe. More information about DOMINANT Semiconductors can be found on the Internet at http://www.dominant-semi.com.

Please contact us for more information:

Head Quarter

DOMINANT Semiconductors Sdn. Bhd. Lot 6, Batu Berendam, FTZ Phase III, 75350 Melaka, Malaysia Tel: (606) 283 3566 Fax: (606) 283 0566 E-mail: sales@dominant-semi.com

DOMINANT China Sales Office

DOMINANT Semiconductors (Shenzhen) Co. Ltd.
24B.C Newbaohui Building, No. 1007 West Nanhai Blvd., Nanshan, Shenzhen, China P.C. 518054
Tel: +86 (755) 86031785 / +86 (755) 86031786 Fax: +86 (755) 86031789
E-mail: sales china@dominant-semi.com

DOMINANT Korea Sales Office

DOMINANT Semiconductors Korea Inc. 902 Sunil Technopia, 440 Sangdaewon-dong, Jungwon-gu, Sungnam-si, Kyunggi-do, Korea 462726 Tel: 82-31-777-3978 Fax: 82-31-777-3976 E-mail: sales korea@dominant-semi.com

