#### MITSUBISHI SEMICONDUCTOR <GaAs FET>

## MGF1954A

Microwave Power MES FET (Leadless Ceramic Package)

#### DESCRIPTION

The MGF1954A is designed for use in S to Ku band power amplifiers.

The lead-less ceramic package assures minimum parasitic losses.

#### **FEATURES**

High gain and High P1dB

Glp=5.0dB, P1dB=23dBm (Typ.) @ f=12GHz

### **APPLICATION**

S to Ku band power Amplifiers

#### QUALITY GRADE

GG

## RECOMMENDED BIAS CONDITION

 $V_{DS}=6V$ ,  $I_{D}=100mA$ 

### ORDERING INFORMATION

Tape & reel 3000pcs./reel

# **Outline Drawing**

Fig.1

## ABSOLUTE MAXIMUM RATINGS (Ta=25°C)

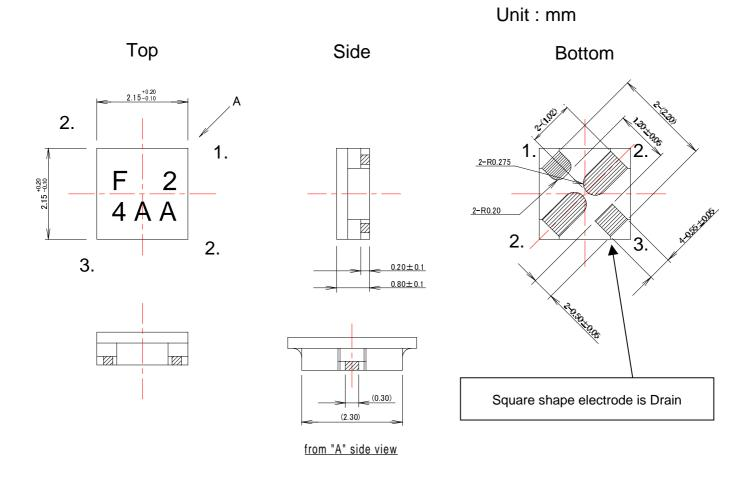
Symbol	Parameter	Ratings	Unit
V <sub>GDO</sub>	Gate to drain voltage	-10	<b>V</b>
$V_{GSO}$	Gate to source voltage	-10	V
I <sub>D</sub>	Drain current	400	mA
PT	Total power dissipation	1	W
T <sub>ch</sub>	Channel temperature	125	°C
T <sub>stg</sub>	Storage temperature	-65 to +125	°C

Keep Safety first in your circuit designs! Mitsubishi Electric Corporation puts the maximum effort into making semiconductor products better and more reliable, but there is always the possibility that trouble may occur with them. Trouble with semiconductors may lead to personal injury, fire or property damage. Remember to give due consideration to safety when making your circuit designs, with appropriate measure such as (I) placement of substitutive, auxiliary circuits, (ii) use of non-flammable material or (iii) prevention against any malfunction or mishap.

## ELECTRICAL CHARACTERISTICS (Ta=25°C)

Synbol	Parameter	Test conditions	Limits			Unit
			MIN.	TYP.	MAX	
V(BR)GDO	Gate to drain breakdown voltage	Ig=-100μA	-10	-15		V
I <sub>DSS</sub>	Saturated drain current	V <sub>GS</sub> =0V,V <sub>DS</sub> =3V	105	200	400	mA
V <sub>GS(off)</sub>	Gate to source cut-off voltage	V <sub>DS</sub> =3V,I <sub>D</sub> =1mA	-0.3	-1.4	-3.5	V
Po	Output Power at 1dB gain	V <sub>DS</sub> =6V,ID=100mA	21	23		dBm
	compression	f=12GHz				
Glp	Linear Power Gain	V <sub>DS</sub> =6V,ID=100mA	3	5		dB
		f=12GHz,Pin=5dBm				

Fig.1

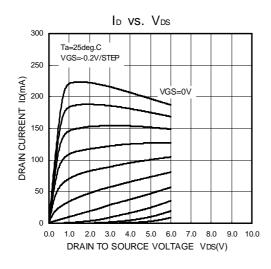


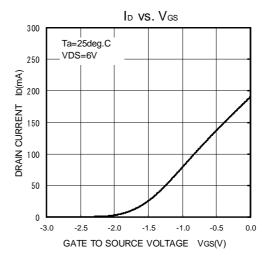
- 1. Gate
- 2. Source
- 3. Drain

## MGF1954A

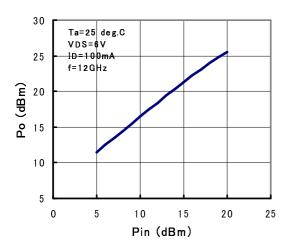
Microwave Power MES FET (Leadless Ceramic Package)

## TYPICAL CHARACTERISTICS (Ta=25°C)





Po vs. Pin



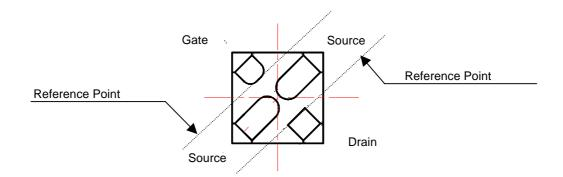
## MGF1954A

Microwave Power MES FET (Leadless Ceramic Package)

# **S PARAMETERS**

(Conditions: VDS=6V,ID=100mA,Ta=25deg.(

f	S	11	S	21	S	12	S	22	K	MAG/MSG
(GHz)	Mag.	Angle	Mag.	Angle	Mag.	Angle	Mag.	Angle		(dB)
1	0.903	-52.0	8.141	142.0	0.027	61.9	0.216	-45.4	0.41	24.8
2	0.771	-96.4	6.285	111.6	0.042	40.2	0.197	-82.6	0.74	21.8
3	0.697	-122.5	4.948	94.1	0.050	31.9	0.194	-99.7	1.00	20.0
4	0.672	-145.4	4.003	78.6	0.054	26.1	0.197	-116.0	1.19	16.0
5	0.659	-162.1	3.393	65.4	0.058	21.5	0.204	-123.3	1.34	14.2
6	0.652	-176.3	2.977	53.0	0.062	19.0	0.207	-125.7	1.46	12.8
7	0.649	169.9	2.685	40.2	0.067	15.7	0.209	-127.1	1.50	11.9
8	0.645	156.5	2.499	26.8	0.073	12.7	0.205	-128.9	1.49	11.2
9	0.640	142.2	2.322	13.9	0.080	7.5	0.190	-132.9	1.50	10.4
10	0.636	126.0	2.174	0.5	0.091	1.1	0.165	-139.4	1.47	9.8
11	0.620	107.6	2.005	-14.3	0.096	-8.8	0.124	-153.6	1.60	8.7
12	0.617	88.8	1.845	-29.4	0.101	-17.7	0.082	172.2	1.72	7.7
13	0.634	70.5	1.654	-44.6	0.104	-26.8	0.085	109.8	1.83	6.8
14	0.664	53.6	1.467	-59.3	0.105	-37.6	0.151	70.8	1.93	5.9
15	0.711	38.5	1.291	-73.1	0.102	-46.5	0.235	52.1	1.98	5.3
16	0.767	26.2	1.123	-86.4	0.101	-56.1	0.322	39.7	1.90	5.0
17	0.821	14.6	0.965	-99.2	0.097	-65.4	0.408	30.2	1.79	4.8
18	0.863	5.3	0.813	-112.1	0.094	-74.2	0.474	20.6	1.68	4.6



# MITSUBISHI SEMICONDUCTOR <GaAs FET>

## MGF1954A

Microwave Power MES FET (Leadless Ceramic Package)

#### **Requests Regarding Safety Designs**

Mitsubishi Electric constantly strives to raise the level of its quality and reliability. Despite these concerted efforts, however, there will be occasions when our semiconductor products suffer breakdowns, malfunctions or other problems. In view of this reality, it is requested that every feasible precaution be taken in the pursuit of redundancy design, malfunction prevention design and other safety-related designs, to prevent breakdowns or malfunctions in our products from resulting in accidents involving people, fires, social losses or other problems, thereby upholding the highest levels of safety in the products when in use by customers.

#### Matters of Importance when Using these Materials

- 1. These materials are designed as reference materials to ensure that all customers purchase Mitsubishi Electric semiconductors best suited to their specific use applications. Please be aware, however, that the technical information contained in these materials does not comprise consent for the execution or use of intellectual property rights or other rights owned by Mitsubishi Electric Corporation.
- 2. Mitsubishi Electric does not assume responsibility for damages resulting from the use of product data, graphs, charts, programs, algorithms or other applied circuit examples described in these materials, or for the infringement of the rights of third-party owners resulting from such use.
- 3. The data, graphs, charts, programs, algorithms and all other information described in these materials were current at the issue of these materials, with Mitsubishi Electric reserving the right to make any necessary updates or changes in the products or specifications in these materials without prior notice. Before purchasing Mitsubishi Electric semiconductor products, therefore, please obtain the latest available information from Mitsubishi Electric directly or an authorized dealer.
- 4. Every possible effort has been made to ensure that the information described in these materials is fully accurate. However, Mitsubishi Electric assumes no responsibility for damages resulting from inaccuracies occurring within these materials
- 5. When using the product data, technical contents indicated on the graphs, charts, programs or algorithms described in these materials, assessments should not be limited to only the technical contents, programs and algorithm units. Rather, it is requested that ample evaluations be made of each individual system as a whole, with the customer assuming full responsibility for decisions on the propriety of application. Mitsubishi Electric does not accept responsibility for the propriety of application.
- 6. The products described in these materials, with the exception of special mention concerning use and reliability, have been designed and manufactured with the purpose of use in general electronic machinery. Accordingly these products have not been designed and manufactured with the purpose of application in machinery or systems that will be used under conditions that can affect human life, or in machinery or systems used in social infrastructure that demand a particularly high degree of reliability. When considering the use of the products described in these materials in transportation machinery (automobiles, trains, vessels), for objectives related to medical treatment, aerospace, nuclear power control, submarine repeaters or systems or other specialized applications, please consult with Mitsubishi Electric directly or an authorized dealer.
- 7. When considering use of products for purposes other than the specific applications described in these materials, please inquire at Mitsubishi Electric or an authorized dealer.
- 8. The prior consent of Mitsubishi Electric in writing is required for any reprinting or reproduction of these materials.
- 9. Please direct any inquiries regarding further details of these materials, or any other comments or matters of attention, to Mitsubishi Electric or an authorized dealer.