

3-terminal Filters(SMD Array) For Cellular Phone

Conformity to RoHS Directive

MEA Series MEA2010LC Type

FEATURES

- This array type MEA2010L consists of 4-line SMD filters in one chip.
- This type is suitable for the celluar phone.
- This type corresponds to a lead-free soldering method.

APPLICATIONS

Signal line noise elimination for cellular phones, digital still camera, etc.

TEMPERATURE RANGES

Operating	−40 to +85°C	
-----------	--------------	--

PRODUCT IDENTIFICATION

MEA	2010	L	C220	Т
(1)	(2)	(3)	(4)	(5)

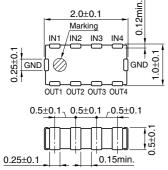
(1)Series name (4)Capacitance (pF) (2)Dimensions L×W C220: 22pF

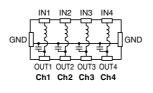
(3)L type circuit (5)Packaging style T:Taping

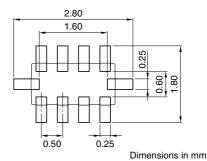
PACKAGING STYLE AND QUANTITIES

Packaging style	Quantity
Taping	4000 pieces/reel

SHAPES AND DIMENSIONS/CIRCUIT DIAGRAM/RECOMMENDED PC BORARD PATTERN (REFLOW)





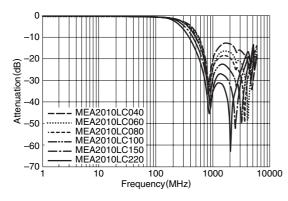




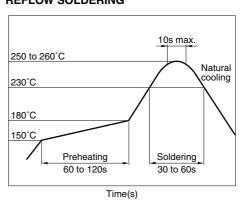
ELECTRICAL CHARACTERISTICS

Part No.	Rated voltage	Rated current	Capacitance	Attenuation(dB)typ.
	(V)	(mA)	(pF)	[800MHz to 2GHz]
MEA2010LC040	6.3	100	4	15
MEA2010LC060	6.3	100	6	15
MEA2010LC080	6.3	100	8	15
MEA2010LC100	6.3	100	10	20
MEA2010LC150	6.3	100	15	20
MEA2010LC220	6.3	100	22	20

TYPICAL ELECTRICAL CHARACTERISTICS ATTENUATION vs. FREQUENCY CHARACTERISTICS



RECOMMENDED SOLDERING CONDITION REFLOW SOLDERING



- Conformity to RoHS Directive: This means that, in conformity with EU Directive 2002/95/EC, lead, cadmium, mercury, hexavalent chromium, and specific bromine-based flame retardants, PBB and PBDE, have not been used, except for exempted applications.
- All specifications are subject to change without notice.