

RoHS Compliant



MASWSS0093

GaAs Broadband SPDT Switch DC - 6.0 GHz

Features

- UNII, Hiperlan, and 802.11a+b/g Applications
- Broadband Performance: DC-6 GHz
- Low Insertion Loss: 0.9 dB at 6 GHz
- High Isolation: 28 dB Typical
- Fast Switching Speed: 0.5 μm GaAs PHEMT
- High Power: 36 dBm P1dB
- Lead-Free 3 mm 12-lead PQFN Package
- 100% Matte Tin Plating over Copper
- Halogen-Free "Green" Mold Compound
- RoHS* Compliant and 260°C Reflow Compatible

Description

M/A-COM's MASWSS0093 is a broadband GaAs PHEMT MMIC SPDT switch in a low cost, lead-free 3 mm 12-lead PQFN package. The MASWSS0093 is ideally suited for applications where very small size and low cost are required.

The MASWSS0093, with its small size and low height, is ideal for 802.11a and 802.11b/g PC card and access point applications.

The MASWSS0093 delivers high isolation, low insertion loss and high linearity up to 6 GHz.

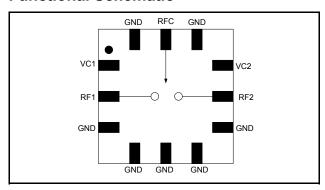
The MASWSS0093 is fabricated using a 0.5 micron gate length GaAs PHEMT process. The process features full passivation for performance and reliability.

Ordering Information

Part Number	Package
MASWSS0093	Bulk Packaging
MASWSS0093TR	1000 piece reel
MASWSS0093SMB	Sample Test Board (Includes 5 Samples)

Note: Reference Application Note M513 for reel size information.

Functional Schematic



Pin Configuration

PIN No.	PIN Name	Description	
1	VC1	Control 1	
2	RF1	RF Port 1	
3	GND	Ground	
4	GND	Ground	
5	GND	Ground	
6	GND	Ground	
7	GND	Ground	
8	RF2	RF Port 2	
9	VC2	Control 2	
10	GND	Ground	
11	RFC	RF Input	
12	GND	Ground	
13	Paddle ¹	RF and DC Ground	

The exposed pad centered on the package bottom must be connected to RF and DC ground.

Absolute Maximum Ratings ^{2,3}

Parameter	Absolute Maximum		
Input Power @ 3 V Control	+37 dBm		
Input Power @ 5 V Control	+39 dBm		
Operating Voltage	+8.5 volts		
Operating Temperature	-40°C to +85°C		
Storage Temperature	-65°C to +150°C		

- 2. Exceeding any one or combination of these limits may cause permanent damage to this device.
- M/A-COM does not recommend sustained operation near these survivability limits.

^{*} Restrictions on Hazardous Substances, European Union Directive 2002/95/EC.

[•] Europe Tel: 44.1908.574.200 / Fax: 44.1908.574.300

Asia/Pacific Tel: 81.44.844.8296 / Fax: 81.44.844.8298



RoHS Compliant



MASWSS0093

GaAs Broadband SPDT Switch DC - 6.0 GHz

Electrical Specifications⁴: $T_A = 25^{\circ}C$, $Z_0 = 50\Omega$, $V_C = 0 \text{ V/3 V}$, P_{I} in = 0 dBm

Parameter	Test Conditions	Units	Min.	Тур.	Max.
Insertion Loss	2.4 GHz 5.3 GHz 5.8 GHz	dB dB dB		0.70 0.85 0.85	1.05 1.2 1.2
Isolation	2.4 GHz 5.3 GHz 5.8 GHz	dB dB dB	24 23 21	29 28 26	
Return Loss	DC - 6 GHz	dB		20	_
IP2	Two Tone, +15 dBm/Tone, 5 MHz Spacing, >50 MHz 2.4 GHz, Vc = 3.0 V 5.8 GHz, Vc = 3.0 V 2.4 GHz, Vc = 5.0 V 5.8 GHz, Vc = 5.0 V	dBm dBm dBm dBm	_ _ _	98 81 107 87	
IIP3	Two Tone, +15 dBm/Tone, 5 MHz Spacing, >50 MHz 2.4 GHz, Vc = 3.0 V 5.8 GHz, Vc = 3.0 V 2.4 GHz, Vc = 5.0 V 5.8 GHz, Vc = 5.0 V	dBm dBm dBm dBm	_ _ _ _	57 53 57 54	
Input P-1dB	2.4 GHz 5.3 GHz 5.8 GHz	dBm dBm dBm	_ _ _	40 36 37	
2nd Harmonic	2.4 GHz, Pin = +20 dBm 5.8 GHz, Pin = +20 dBm	dBm dBm	_	-72 -69	_
3rd Harmonic	2.4 GHz, Pin = +20 dBm 5.8 GHz, Pin = +20 dBm	dBm dBm	_	-85 -75	_
T-rise, T-fall	10% to 90% RF and 90% to 10% RF		_	55	_
Ton, Toff	50% control to 90% RF, and 50% control to 10% RF		-	80	_
Transients	_		1	14	_
Control Current	Vc = 3 V	μA	_	15	25

Truth Table 4,5,6

Control V1	Control V2	RFC-RF1	RFC—RF2
1	0	On	Off
0	1	Off	On

- For positive voltage control, external DC blocking capacitors are required on all RF ports.
- 5. Differential voltage, V(state 1) V(state 0), must be +2.7 V minimum and must not exceed +5 V.
- 6. $0 = 0 \pm 0.2 \text{ V}$, 1 = +2.9 V to +5 V.

Handling Procedures

Please observe the following precautions to avoid damage:

Static Sensitivity

Gallium Arsenide Integrated Circuits are sensitive to electrostatic discharge (ESD) and can be damaged by static electricity. Proper ESD control techniques should be used when handling these devices.

[•] Europe Tel: 44.1908.574.200 / Fax: 44.1908.574.300

Asia/Pacific Tel: 81.44.844.8296 / Fax: 81.44.844.8298



RoHS Compliant

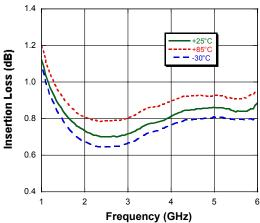


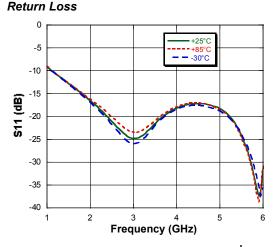
MASWSS0093

GaAs Broadband SPDT Switch DC - 6.0 GHz

Typical Performance Curves

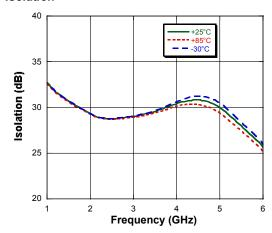
Insertion Loss



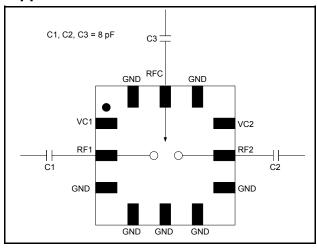


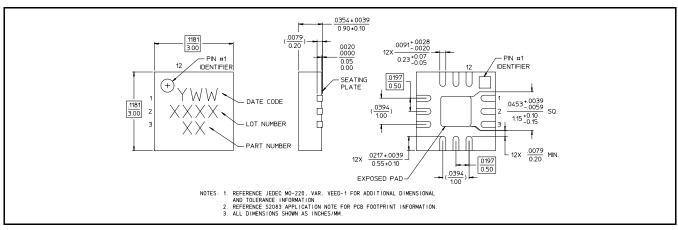
Lead-Free 3 mm 12-lead PQFN[†]

Isolation



Application Schematic





[†] Reference Application Note M538 for lead-free solder reflow recommendations.

- Europe Tel: 44.1908.574.200 / Fax: 44.1908.574.300
- Asia/Pacific Tel: 81.44.844.8296 / Fax: 81.44.844.8298

information.

M/A-COM Inc. and its affiliates reserve the right to make changes to the no warranty, representation or guarantee regarding the suitability of its