
HIF3B In-line Type Ribbon Cable Connector



■Features

1. In-line Type

This connector can be used for internal wiring cable to cable within equipment.

2. Compatibility

This connector is compatible with HIF3A series as well as HIF3B series socket.

3. Applicable Cable

The applicable cable is UL2651 AWG#28 flat cable (7 pcs./6.127mm, jacket diameter: 0.8 to 1.0mm).

■Product Specifications

Rating	Current rating : 1A	Operating Temperature Range : −55 to +85°C (Note 1)	Storage Temperature Range : −10 to +60°C (Note 2)
	Voltage rating: 200V AC	Operating Moisture Range: 40 to 80%	Storage Humidity Range : 40 to 70% (Note 2)

Item	Specification	Condition				
1. Insulation Resistance	1000M ohms min.	500V DC				
2. Withstanding voltage	No flashover or insulation breakdown.	650V AC/1 minute				
3. Contact Resistance	15m ohms max.	0.1A				
4. Vibration	No electrical discontinuity of 1 μ s or more	Frequency: 10 to 55 Hz, single amplitude of 0.75 mm, 2 hours in each of the 3 directions.				
5. Humidity (Steady state)	Insulation resistance: 1000M ohms min.	96 hours at temperature of 40°C and humidity of 90% to 95%				
C. Tamanamatuma Ousala	No demons availe availed become	(-65°C: 30 minutes → 15 to 35°C: 5 minutes max.				
6. Temperature Cycle	No damage, cracks, or parts looseness.	125°C: 30 minutes → 15 to 35°C: 5 minutes max.) 5 cycles				
7. Durability (Mating/un-mating)	Contact resistance: 15m ohms max.	500 cycles				

Note 1: Includes temperature rise caused by current flow.

Note 2: The term "storage" refers to products stored for long period of time prior to mounting and use. Operating Temperature Range and Humidity range covers non conducting condition of installed connectors in storage, shipment or during transportation.

■Material

Part	Material	Finish	Remarks		
Insulator	PBT	Black	UL94V-0		
Plug Contact	Plug Contact Beryllium copper				

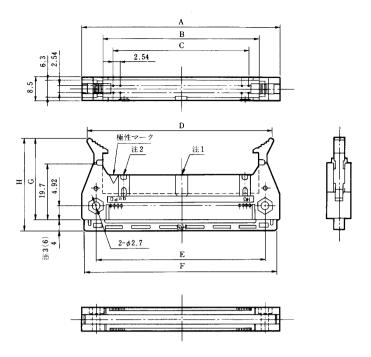
■Ordering Information

$$\frac{\mathsf{HIF}}{\bullet} \ \frac{3\mathsf{BA}}{\bullet} \ - \ \frac{*}{\bullet} \ \frac{\mathsf{P}}{\bullet} \ \frac{\mathsf{D}}{\bullet} \ - \ \frac{2.54}{\bullet} \ \frac{\mathsf{R}}{\bullet} \ - \ \frac{\mathsf{MC}}{\bullet}$$

Series Name	: HIF	4 P : Plug				
2 Series No.	: 3BB (50, 60, 64 contacts only)	D : contact alignment : D : Double				
	3BD (10 contacts only)	6 Contact Pitch : 2.54mm				
	3BAE (60 contacts only)	Connection type : Ribbon cable				
3 Number of Contact	ts: 10, 16, 20, 26, 30, 34, 40, 50, 60 and 64	4 3 MC : Mold clamp				

■Plug





- Note 1, Note 2: The number of polarizing slot and key installed positions changes according to products. The 10 contact connector only has no position for polarizing key insulation.
- Note 3: The number indicated in parentheses are sizes for 60 and 64 contact connectors.
- Note 4: The HIF3BAE-60PD-2.54R-MC product partially differs in a locking form, and the mating member is applicable for HIF2A only.

Unit:mm

Part Number	CL No.	Number of Contacts	Α	В	С	D	Е	F	G	Н	Polarizing slot	
HIF3BD -10PD-2.54R-MC	611-0031-7	10	31.98	17.48	10.16	28.14 MAX51.1	21.88	30.13			One at center	
HIF3BA -16PD-2.54R-MC	611-0032-0	16	39.60	25.10	17.78	35.74 MAX58.7	29.50	37.75				
HIF3BA -20PD-2.54R-MC	611-0033-2	20	44.68	30.18	22.86	40.84 MAX63.8	34.58	42.83				
HIF3BA -26PD-2.54R-MC	611-0034-5	26	52.30	37.80	30.48	48.44 MAX71.4	42.20	50.45				
HIF3BA -30PD-2.54R-MC	611-0035-8	30	57.38	42.88	35.56	53.54 MAX76.5	47.28	55.53		33.2		
HIF3BA -34PD-2.54R-MC	611-0036-0	34	62.46	47.96	40.64	58.64 MAX81.6	52.36	60.61	29.2	2		
HIF3BA -40PD-2.54R-MC	611-0037-3	40	70.08	55.58	48.26	66.24 MAX89.2	59.98	68.23				
HIF3BA -50PD-2.54R-MC	611-0038-6	50	00.70	00.00	8 60.96	78.94	72.68 80.93	90.03	93		One on right and left sides, resp.	
HIF3BB -50PD-2.54R-MC	611-0041-0	50	02.70	00.20	00.90	MAX101.9		00.93			One at center	
HIF3BA -60PD-2.54R-MC	611-0039-9	60				91.64				35.2	One on right and left sides, resp.	
HIF3BB -60PD-2.54R-MC	611-0042-3	60	95.48	95.48	80.98	73.66	MAX114.6	85.38	93.63		33.2	One at center
HIF3BAE-60PD-2.54R-MC	611-0059-6	60				91.7 MAX121.3			31.2	37.2		
HIF3BA -64PD-2.54R-MC	611-0040-8	64	100.56 86.	100 50	96.06	70 74	96.74	00.46	00.71	20.2	25.2	One on right and left sides, resp.
HIF3BB -64PD-2.54R-MC	611-0045-1	64		80.06	10.14	MAX119.7	90.46	98.71	29.2	35.2	One at center	

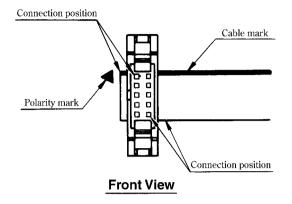
*D size locking size unlocking size

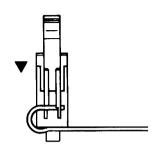
◆ Connection Procedures

Note1: Cable length tolerance Less than 500 +10 (mm)

More than 500 +3 (mm)

Note2: When a cable such as a twist cable or a slit (like a roller screen) cable is used, the cable pitch will change according to cable manufacturers. If connection failure has occurred, please contact Hirose sales.

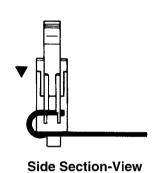




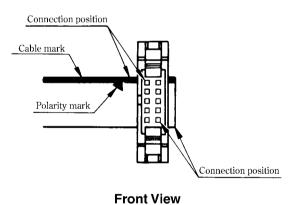
Side Section-View

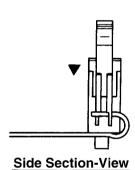
Type AO

Connection position Cable mark Polarity mark Connection position **Front View**

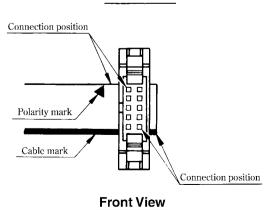


Type BO





Type CO



Side Section-View

Type DO