



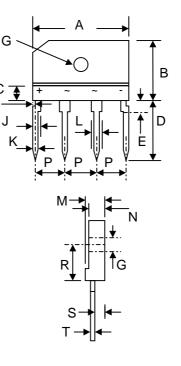
10A GLASS PASSIVATED SINGLE-PHASE BRIDGE RECTIFIER

Features

- Glass Passivated Die Construction
- Low Forward Voltage Drop
- High Current Capability
- High Reliability
- High Surge Current Capability
- Ideal for Printed Circuit Boards
- Recognized File # E157705

Mechanical Data

- Case: KBJ-4, Molded Plastic
- Terminals: Plated Leads Solderable per MIL-STD-202, Method 208
- Polarity: As Marked on Body
- Weight: 6.0 grams (approx.)
- Mounting Position: Any
- Mounting Torque: 10 cm-kg (8.8 in-lbs) Max.
- Lead Free: For RoHS / Lead Free Version, Add "-LF" Suffix to Part Number, See Page 4



KBJ-4				
Dim	Min	Max		
Α	24.7	25.3		
В	14.7	15.3		
С	—	4.0		
D	17.0	18.0		
Е	3.3	3.7		
G	3.1Ø	3.6Ø		
н	1.05	1.45		
J	1.7	2.1		
к	0.9	1.1		
L	1.8	2.2		
М	4.4	4.8		
Ν	3.4	3.8		
Р	7.3	7.7		
R	9.3	9.7		
S	2.5	2.9		
Т	0.6	0.8		
All Dimensions in mm				

Maximum Ratings and Electrical Characteristics @T_A=25°C unless otherwise specified

С

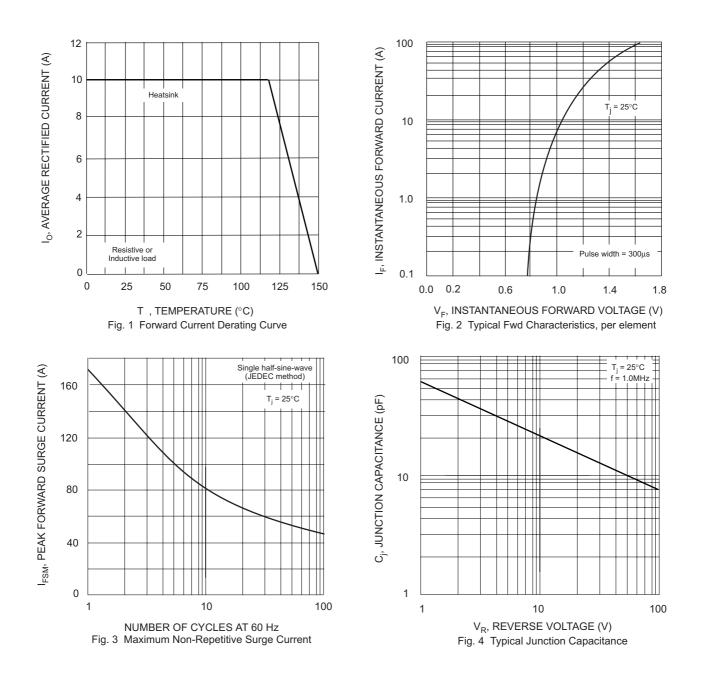
н

Single Phase, half wave, 60Hz, resistive or inductive load. For capacitive load, derate current by 20%.

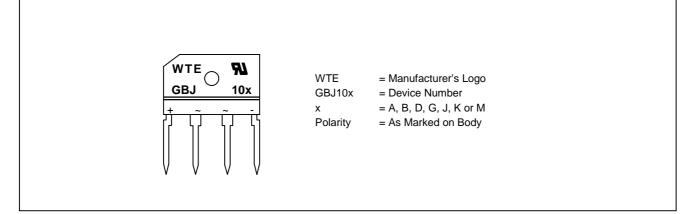
Characteristic	Symbol	GBJ 10A	GBJ 10B	GBJ 10D	GBJ 10G	GBJ 10J	GBJ 10K	GBJ 10M	Unit
Peak Repetitive Reverse Voltage Working Peak Reverse Voltage DC Blocking Voltage	Vrrm Vrwm Vr	50	100	200	400	600	800	1000	V
RMS Reverse Voltage	VR(RMS)	35	70	140	280	420	560	700	V
Average Rectified Output Current $@T_c = 115^{\circ}C$ (Note 1)	lo				10				А
Non-Repetitive Peak Forward Surge Current 8.3ms Single half sine-wave superimposed on rated load (JEDEC Method)	IFSM	170					A		
Forward Voltage per diode $@I_F = 5.0A$	Vfm				1.05				V
Peak Reverse Current $@T_A = 25^{\circ}C$ At Rated DC Blocking Voltage $@T_A = 125^{\circ}C$						μA			
Typical Thermal Resistance per leg (Note 2)	R∂JA				26				°C/W
Typical Thermal Resistance per leg (Note 1)	R⊕JC	1.9						°C/W	
Operating and Storage Temperature Range	Тj, Tsтg			-	55 to +15	0			°C

Note: 1. Device mounted on 100 x 100 x 1.6mm thick Al plate heatsink.

2. Device mounted on P.C.B. without heatsink.



MARKING INFORMATION



PACKAGING INFORMATION

BULK

Tube Size	Quantity	Inner Box Size	Quantity	Carton Size	Quantity	Approx. Gross Weight
L x W x H (mm)	(PCS)	L x W x H (mm)	(PCS)	L x W x H (mm)	(PCS)	(KG)
525 x 35 x 7	20	542 x 135 x 135	1,000	557 x 270 x 270	4,000	30.0

Note: 1. Anti-static tube, water clear color.

ORDERING INFORMATION

Product No.	Package Type	Shipping Quantity
GBJ10A	SIL Bridge	20 Units/Tube
GBJ10B	SIL Bridge	20 Units/Tube
GBJ10D	SIL Bridge	20 Units/Tube
GBJ10G	SIL Bridge	20 Units/Tube
GBJ10J	SIL Bridge	20 Units/Tube
GBJ10K	SIL Bridge	20 Units/Tube
GBJ10M	SIL Bridge	20 Units/Tube

Shipping quantity given is for minimum packing quantity only. For minimum order quantity, please consult the Sales Department.
To order Lead Free version (with Lead Free finish), add "-LF" suffix to

To order Lead Free version (with Lead Free finish), add "-LF" suffix to part number above. For example, GBJ10A-LF.

Won-Top Electronics Co., Ltd (WTE) has checked all information carefully and believes it to be correct and accurate. However, WTE cannot assume any responsibility for inaccuracies. Furthermore, this information does not give the purchaser of semiconductor devices any license under patent rights to manufacturer. WTE reserves the right to change any or all information herein without further notice.

WARNING: DO NOT USE IN LIFE SUPPORT EQUIPMENT. WTE power semiconductor products are not authorized for use as critical components in life support devices or systems without the express written approval.

Won-Top Electronics Co., Ltd. No. 44 Yu Kang North 3rd Road, Chine Chen Dist., Kaohsiung, Taiwan Phone: 886-7-822-5408 or 886-7-822-5410 Fax: 886-7-822-5417 Email: sales@wontop.com Internet: http://www.wontop.com

We power your everyday.