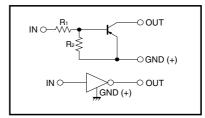
# Digital transistor (built-in resistors) DTB122JK

### Features

- Built-in bias resistors enable the configuration of an inverter circuit without connecting external input resistors.
- The bias resistors consist of thin-film resistors with complete isolation to allow positive biasing of the input, and parasitic effects are almost completely eliminated.
- 3) Only the on / off conditions need to be set for operation, making device design easy.
- 4) Higher mounting densities can be achieved.

### Circuit schematic



# ● Absolute maximum ratings (Ta=25°C)

Parameter	Symbol	Limits	Unit	
Supply voltage	Vcc	-50	V	
Input voltage	Vı	−5 to +5	V	
Output current	lo	-500	mA	
Power dissipation	Pd	200	mW	
Junction temperature	Tj	150	°C	
Storage temperature	Tstg	-55 to +150	°C	

# Package, marking, and packaging specifications

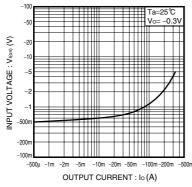
Part No.	DTB122JK
Package	SMT3
Marking	G3C
Packaging code	T146
Basic ordering unit (pieces)	3000

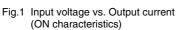
# ●External characteristics (Ta=25°C)

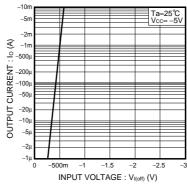
Parameter	Symbol	Min.	Тур.	Max.	Unit	Conditions
Input voltage	VI(off)	-	_	-0.3	V	Vcc= -5V , Io= -100μA
	VI(on)	-2	_	_		Vo= -0.3V , Io= -30mA
Output voltage	V <sub>O(on)</sub>	_	-0.1	-0.3	V	Io/I= -50mA/-2.5mA
Input current	lı	_	_	-45	mA	V <sub>I</sub> = −5V
Output current	IO(off)	_	_	-10	μΑ	Vcc= -30V , V⊫0V
DC current gain	Gı	47	_	_	_	Io= -50mA , Vo= -5V
Input resistance	R <sub>1</sub>	154	220	286	Ω	-
Resistance ratio	R2/R1	17.1	21.3	25.6	_	-
Transition frequency	f⊤	_	200	_	MHz	Vc=-10V , I=50mA , f=100MHz *


<sup>\*</sup>Transition frequency of the device.

### •Electrical characteristics curves









(OFF characteristics)

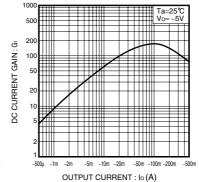


Fig.3 DC current gain vs. Output current

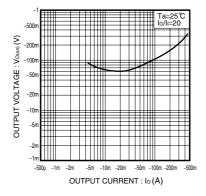


Fig.4 Output voltage vs. Output current

# Notes

- No technical content pages of this document may be reproduced in any form or transmitted by any
  means without prior permission of ROHM CO.,LTD.
- The contents described herein are subject to change without notice. The specifications for the
  product described in this document are for reference only. Upon actual use, therefore, please request
  that specifications to be separately delivered.
- Application circuit diagrams and circuit constants contained herein are shown as examples of standard use and operation. Please pay careful attention to the peripheral conditions when designing circuits and deciding upon circuit constants in the set.
- Any data, including, but not limited to application circuit diagrams information, described herein are intended only as illustrations of such devices and not as the specifications for such devices. ROHM CO.,LTD. disclaims any warranty that any use of such devices shall be free from infringement of any third party's intellectual property rights or other proprietary rights, and further, assumes no liability of whatsoever nature in the event of any such infringement, or arising from or connected with or related to the use of such devices.
- Upon the sale of any such devices, other than for buyer's right to use such devices itself, resell or
  otherwise dispose of the same, no express or implied right or license to practice or commercially
  exploit any intellectual property rights or other proprietary rights owned or controlled by
- ROHM CO., LTD. is granted to any such buyer.
- Products listed in this document are no antiradiation design.

The products listed in this document are designed to be used with ordinary electronic equipment or devices (such as audio visual equipment, office-automation equipment, communications devices, electrical appliances and electronic toys).

Should you intend to use these products with equipment or devices which require an extremely high level of reliability and the malfunction of with would directly endanger human life (such as medical instruments, transportation equipment, aerospace machinery, nuclear-reactor controllers, fuel controllers and other safety devices), please be sure to consult with our sales representative in advance.

## About Export Control Order in Japan

Products described herein are the objects of controlled goods in Annex 1 (Item 16) of Export Trade Control Order in Japan.

In case of export from Japan, please confirm if it applies to "objective" criteria or an "informed" (by MITI clause) on the basis of "catch all controls for Non-Proliferation of Weapons of Mass Destruction.

