

Silicon PIN Photodiode

Description

BPW97 is an extra high speed PIN photodiode in a hermetically sealed TO–18 package.

Unlike most similar devices, the cathode terminal is isolated from case and connected to a third terminal, giving the user all the means to improve shielding of his system.

Due to its high precision flat glass window and its accurate chip alignment, this device is recommended for ambitious applications in the optical data transmission domain.

Features

- Extra fast response times at low operating voltages
- Exact central chip alignment
- Chip insulated
- Shielded construction
- Hermetically sealed TO-18 case
- Flat optical window
- Wide angle of half sensitivity $\phi = \pm 55^{\circ}$
- Radiant sensitive area A=0.25mm²
- Suitable for visible and near infrared radiation
- Suitable for coupling with 50 μm gradient index fiber

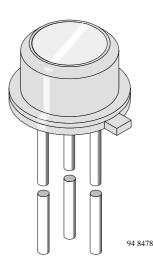
Applications

Wide band detector for demodulation of fast signals, e.g. of lasers and GaAs emitters. Detector for optical communication, e.g. for optical fiber transmission systems with only 5 V power supply.

Absolute Maximum Ratings

 $T_{amb} = 25^{\circ}C$

Parameter	Test Conditions	Symbol	Value	Unit
Reverse Voltage		V _R	60	V
Power Dissipation	$T_{amb} \leq 25 \ ^{\circ}C$	Pv	285	mW
Junction Temperature		Тj	125	°C
Storage Temperature Range		T _{stq}	-55+125	°C
Soldering Temperature	t ≦ 5 s	T _{sd}	260	°C
Thermal Resistance Junction/Ambient		R _{thJA}	350	K/W





Vishay Telefunken



Basic Characteristics

 $T_{amb} = 25^{\circ}C$

Parameter	Test Conditions	Symbol	Min	Тур	Max	Unit
Forward Voltage	I _F = 50 mA	V _F		0.9	1.2	V
Breakdown Voltage	I _R = 100 μA, E = 0	V _(BR)	60			V
Reverse Dark Current	$V_{R} = 50 V, E = 0$	I _{ro}		1	5	nA
Diode Capacitance	V _R = 50 V, f = 1 MHz, E = 0	CD		1.7		pF
Dark Resistance	$V_{R} = 10m V, E = 0, f = 0$	R _D		5		GΩ
Serial Resistance	V _R = 50 V, f = 1 MHz	R _S		180		Ω
Reverse Light Current	$E_e = 1 \text{ mW/cm}^2$, $\lambda = 870 \text{ nm}$, $V_R = 50 \text{ V}$	I _{ra}	1.0	1.3		μΑ
	$E_e = 1 mW/cm^2$, λ = 950 nm, V _R = 50 V	I _{ra}		0.9		μΑ
Temp. Coefficient of Ira	$V_{R} = 50 V, \lambda = 870 nm$	TK _{lra}		0.2		%/K
Absolute Spectral Sensitivity	$V_{R} = 5 V, \lambda = 870 nm$	s(λ)		0.50		A/W
	$V_{R} = 5 V, \lambda = 950 nm$	s(λ)		0.35		A/W
Angle of Half Sensitivity		φ		±55		deg
Wavelength of Peak Sensitivity		λρ		810		nm
Range of Spectral Bandwidth		λ _{0.5}		560960		nm
Quantum Efficiency	$\lambda = 850 \text{ nm}$	η		80		%
Noise Equivalent Power	$V_{R} = 50 V, \lambda = 870 nm$	NEP		3.6x10 ⁻¹⁴		W/√ Hz
Detectivity	$V_R = 50 \text{ V}, \lambda = 870 \text{ nm}$	D*		1.4x10 ¹²		cm√Hz/ W
Rise Time	$V_R = 3.8 V, R_L = 50 Ω,$ λ = 780 nm	t _r		1.2		ns
Fall Time	$V_R = 3.8 V, R_L = 50 Ω,$ λ = 780 nm	t _f		1.2		ns
Rise Time	$V_R = 50$ V, $R_L = 50$ Ω, λ = 820 nm	t _r		0.6		ns
Fall Time	$V_R = 50$ V, $R_L = 50$ Ω, λ = 820 nm	t _f		0.6		ns
Cut–Off Frequency	λ = 820 nm	f _c		1		GHz



BPW97

Vishay Telefunken

Typical Characteristics ($T_{amb} = 25^{\circ}C$ unless otherwise specified)

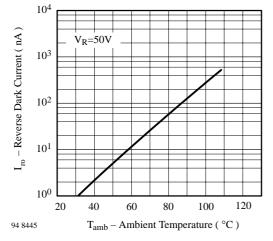


Figure 1. Reverse Dark Current vs. Ambient Temperature

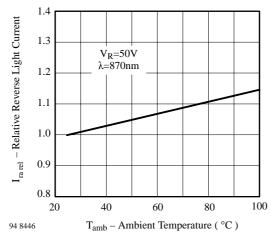


Figure 2. Relative Reverse Light Current vs. Ambient Temperature

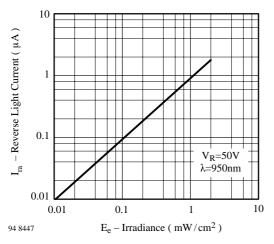


Figure 3. Reverse Light Current vs. Irradiance

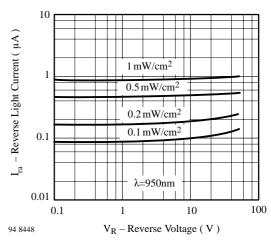


Figure 4. Reverse Light Current vs. Reverse Voltage

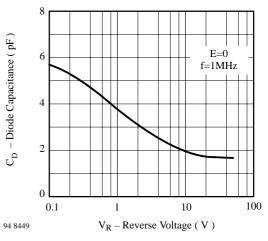


Figure 5. Diode Capacitance vs. Reverse Voltage

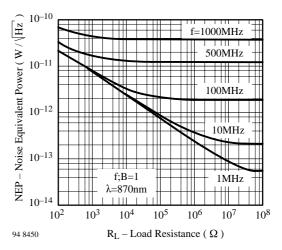


Figure 6. Noise Equivalent Power vs. Load Resistance

Document Number 81533 Rev. 2, 20-May-99

BPW97 Vishay Telefunken

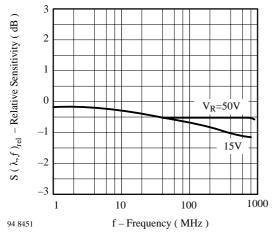


Figure 7. Relative Sensitivity vs. Frequency

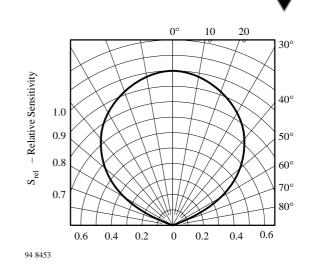


Figure 9. Relative Radiant Sensitivity vs. Angular Displacement

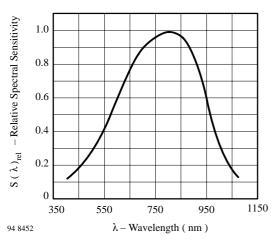
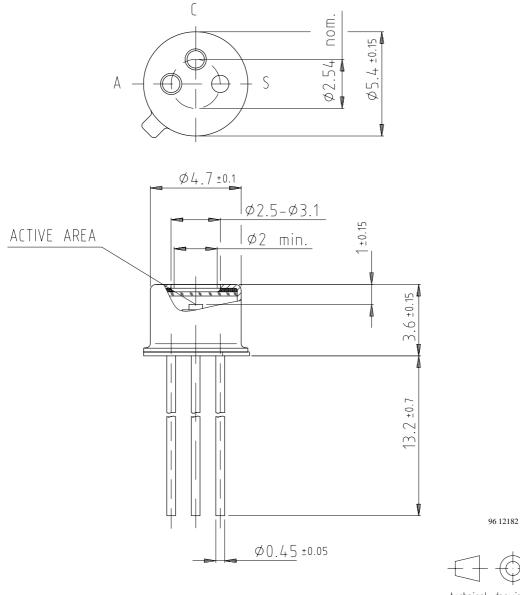


Figure 8. Relative Spectral Sensitivity vs. Wavelength



BPW97 Vishay Telefunken

Dimensions in mm



technical drawings according to DIN specifications

BPW97

Vishay Telefunken



Ozone Depleting Substances Policy Statement

It is the policy of Vishay Semiconductor GmbH to

- 1. Meet all present and future national and international statutory requirements.
- 2. Regularly and continuously improve the performance of our products, processes, distribution and operating systems with respect to their impact on the health and safety of our employees and the public, as well as their impact on the environment.

It is particular concern to control or eliminate releases of those substances into the atmosphere which are known as ozone depleting substances (ODSs).

The Montreal Protocol (1987) and its London Amendments (1990) intend to severely restrict the use of ODSs and forbid their use within the next ten years. Various national and international initiatives are pressing for an earlier ban on these substances.

Vishay Semiconductor GmbH has been able to use its policy of continuous improvements to eliminate the use of ODSs listed in the following documents.

- 1. Annex A, B and list of transitional substances of the Montreal Protocol and the London Amendments respectively
- 2. Class I and II ozone depleting substances in the Clean Air Act Amendments of 1990 by the Environmental Protection Agency (EPA) in the USA
- 3. Council Decision 88/540/EEC and 91/690/EEC Annex A, B and C (transitional substances) respectively.

Vishay Semiconductor GmbH can certify that our semiconductors are not manufactured with ozone depleting substances and do not contain such substances.

We reserve the right to make changes to improve technical design and may do so without further notice. Parameters can vary in different applications. All operating parameters must be validated for each customer application

Parameters can vary in different applications. All operating parameters must be validated for each customer application by the customer. Should the buyer use Vishay-Telefunken products for any unintended or unauthorized application, the buyer shall indemnify Vishay-Telefunken against all claims, costs, damages, and expenses, arising out of, directly or indirectly, any claim of personal damage, injury or death associated with such unintended or unauthorized use.

> Vishay Semiconductor GmbH, P.O.B. 3535, D-74025 Heilbronn, Germany Telephone: 49 (0)7131 67 2831, Fax number: 49 (0)7131 67 2423