

SAW Components

Data Sheet B3640





SAW Components	B3640
Low-Loss Filter	238,0 MHz

Data Sheet

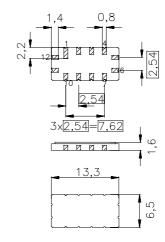
Ceramic package QCC12

Features

- Low-loss IF filter for DCS base station
- Tx path
- Temperature stable
- Ceramic SMD package

Terminals

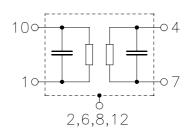
Gold plated



Dim. in mm, aprox. weight 0,4 g

Pin configuration

1, 10	Input (balanced)
7	Output
4	Output ground
3, 9	To be grounded
2, 6, 8, 12	Case ground
5, 11	Not connected



Туре	Ordering code	Marking and Package according to	Packing according to		
B3640	B39231-B3640-Z510	C61157-A7-A55	F61074-V8026-Z000		

Electrostatic Sensitive Device (ESD)

Maximum ratings

Operable temperature range	T	- 20/+ 75	°C
Storage temperature range	T_{stg}	- 40/+ 85	°C
DC voltage	$V_{\rm DC}$	10	V
Source power	P_{s}	10	dBm



SAW Components B3640

238,0 MHz **Low-Loss Filter**

Data Sheet

Characteristics

Operating temperature range:

 $T_{\rm A} = -5 - 75\,^{\circ}{\rm C}$ $Z_{\rm S} = 200\,\Omega$ and matching network. $Z_{\rm L} = 50\,\Omega$ and matching network Terminating source impedance: Terminating load impedance:

		min.	typ.	max.	
Nominal frequency	f_{N}	_	238,0	_	MHz
Minimum insertion attenuation (including matching network)		7	8,5	9,5	dB
Amplitude ripple (p-p) $f_N \pm 100 \; \text{kHz} \\ f_N \pm 300 \; \text{kHz}$	Δα	_ _	0,3 1,9	1,1 3,0	dB dB
Absolute group delay	τ	_	1,5	3	μs
Group delay variation $f_N \pm 100 \text{ kHz} \\ f_N \pm 300 \text{ kHz}$	Δτ		50 90	150 250	ns ns
$\label{eq:Relative attenuation} \begin{array}{l} \text{Relative attenuation} \text{ (relative to } \alpha_{\text{min}}) \\ f_N \pm 0,6 \text{ MHz} & & f_N \pm 0,8 \text{ MHz} \\ f_N \pm 0,8 \text{ MHz} & & f_N \pm 1,8 \text{ MHz} \\ f_N \pm 1,8 \text{ MHz} & & f_N \pm 6,0 \text{ MHz} \\ f_N \pm 6,0 \text{ MHz} & & f_N \pm 20 \text{ MHz} \\ f_N \pm 20 \text{ MHz} & & f_N \pm 120 \text{ MHz} \end{array}$	$lpha_{rel}$	5 10 25 30 40	8 25 45 41 42	_ _ _ _ _	dB dB dB dB
Temperature coefficient of frequency 1) Turnover temperature	TC _f	_ _	-0,036 30	_ _	ppm/K ²

¹⁾ Temperature dependance of f_c : $f_c(T_A) = f_c(T_0)(1 + TC_f(T_A - T_0)^2)$

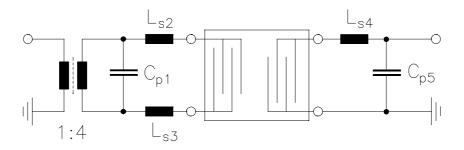


SAW Components B3640

Low-Loss Filter 238,0 MHz

Data Sheet

Matching network (element values depend on pcb layout)



Cp1 = 10 pF

Ls2 = 22 nH

Ls3 = 27 nH

Ls4 = 33 nH

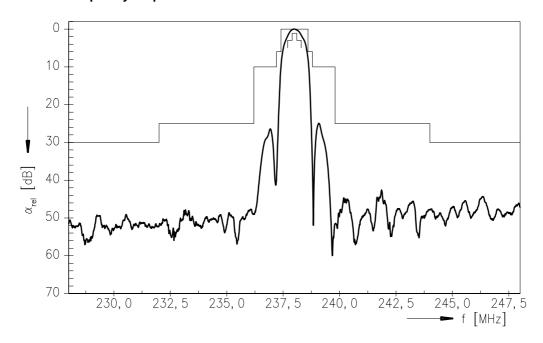
Cp5 = 22 pF



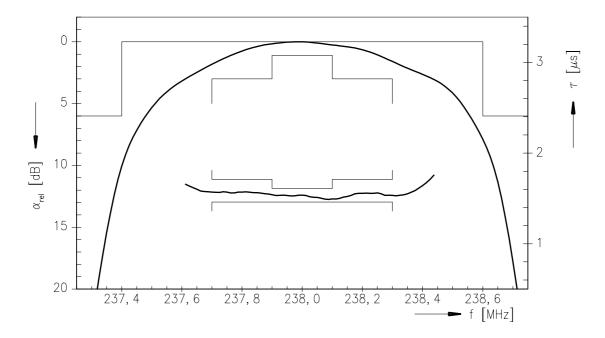
SAW Components B3640
Low-Loss Filter 238,0 MHz

Data Sheet

Normalized frequency response



Normalized frequency response (pass band)





SAW Components B3640

Low-Loss Filter 238,0 MHz

Data Sheet

Published by EPCOS AG Surface Acoustic Wave Components Division, SAW MC IS P.O. Box 80 17 09, D-81617 München

© EPCOS AG 1999. All Rights Reserved.

As far as patents or other rights of third parties are concerned, liability is only assumed for components per se, not for applications, processes and circuits implemented within components or assemblies.

The information describes the type of component and shall not be considered as assured characteristics.

Terms of delivery and rights to change design reserved.

For questions on technology, prices and delivery please contact the sales offices of EPCOS AG or the international representatives.

Due to technical requirements components may contain dangerous substances. For information on the type in question please also contact one of our sales offices.