

3.5x2.8 mm SMD CHIP LED LAMP

BLUE

PRELIMINARY SPEC



ATTENTION OBSERVE PRECAUTIONS FOR HANDLING ELECTROSTATIC DISCHARGE SENSITIVE DEVICES

Part Number: AA3528PBS/Z

Description

The Blue source color devices are made with InGaN Light Emitting Diode.

Static electricity and surge damage the LEDS.

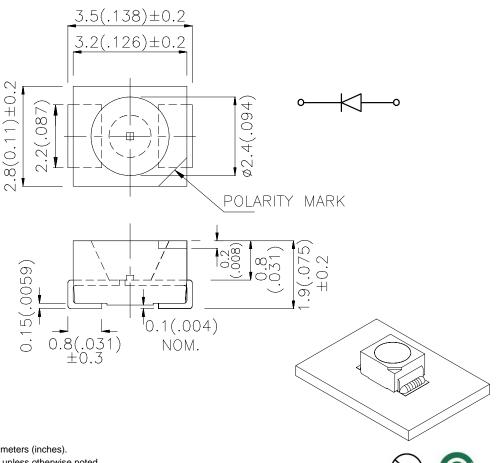
It is recommended to use a wrist band or anti-electrostatic glove when handling the LEDs.

All devices, equipment and machinery must be electrically grounded.

Features

- •SINGLE COLOR.
- SUITABLE FOR ALL SMT ASSEMBLY AND SOLDER PROCESS.
- AVAILABLE ON TAPE AND REEL.
- IDEAL FOR BACKLIGHTING.
- •PACKAGE: 1500PCS/REEL.
- •MOISTURE SENSITIVITY LEVEL: LEVEL 5.
- •RoHS COMPLIANT.

Package Dimensions



- 1. All dimensions are in millimeters (inches).
- 2. Tolerance is $\pm 0.25(0.01")$ unless otherwise noted.
- 3. Specifications are subject to change without notice.
- 4.The device has a single mounting surface. The device must be mounted according to the specifications.

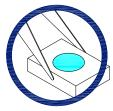
SPEC NO: DSAH4041 **REV NO: V.1** DATE: MAY/09/2007 PAGE: 1 OF 6 APPROVED: WYNEC **CHECKED: Allen Liu** DRAWN: D.M.LIU ERP:1201002865

Handling Precautions

Compare to epoxy encapsulant that is hard and brittle, silicone is softer and flexible. Although its characteristic significantly reduces thermal stress, it is more susceptible to damage by external mechanical force.

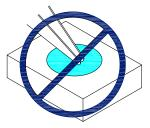
As a result, special handling precautions need to be observed during assembly using silicone encapsulated LED products. Failure to comply might leads to damage and premature failure of the LED.

1. Handle the component along the side surfaces by using forceps or appropriate tools.

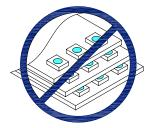


2. Do not directly touch or handle the silicone lens surface. It may damage the internal circuitry.

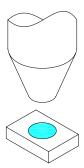




3. Do not stack together assembled PCBs containing exposed LEDs. Outside impact may scratch the silicone lens or damage the internal circuitry.



4. During surface-mounting, the pickup capillary diameter should be larger than the silicone lens to insure the capillary does not scratch or damage the lens.



SPEC NO: DSAH4041 REV NO: V.1 DATE: MAY/09/2007 PAGE: 2 OF 6
APPROVED: WYNEC CHECKED: Allen Liu DRAWN: D.M.LIU ERP:1201002865

Selection Guide

Part No.	Dice	Lens Type	lv (mo @ 20	,	Viewing Angle [1]
		Min.		Тур.	201/2
AA3528PBS/Z	BLUE (InGaN)	WATER CLEAR	180	350	120°

- 1. $\theta^1/2$ is the angle from optical centerline where the luminous intensity is 1/2 the optical centerline value. 2. Luminous Intensity / Luminous Flux: +/-15%.

Electrical / Optical Characteristics at Ta=25°C

Symbol	Parameter	Device	Тур.	Max.	Units	Test Conditions
λpeak	Peak Wavelength	Blue	458		nm	IF=20mA
λD [1]	Dominant Wavelength	Blue	465		nm	IF=20mA
Δλ1/2	Spectral Line Half-width	Blue	22		nm	IF=20mA
С	Capacitance	Blue	110		pF	VF=0V;f=1MHz
VF [2]	Forward Voltage	Blue	3.2	3.7	V	IF=20mA
lR	Reverse Current	Blue		10	uA	VR = 5V

Notes:

- 1. Wavelength: +/-1nm.
- 2. Forward Voltage: +/-0.1V.

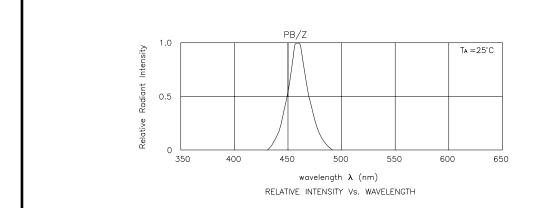
Absolute Maximum Ratings at Ta=25°C

Parameter	Blue	Units	
Power dissipation	111	mW	
DC Forward Current	30	mA	
Peak Forward Current [1]	100	mA	
Reverse Voltage	5	V	
Operating / Storage Temperature	-40°C To +85°C		

Note:

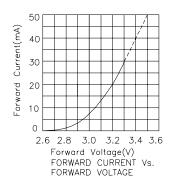
1. 1/10 Duty Cycle, 0.1ms Pulse Width.

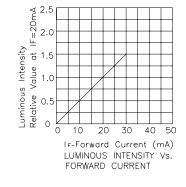
SPEC NO: DSAH4041 **REV NO: V.1** DATE: MAY/09/2007 PAGE: 3 OF 6 APPROVED: WYNEC **CHECKED: Allen Liu** DRAWN: D.M.LIU ERP:1201002865

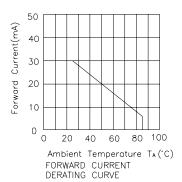


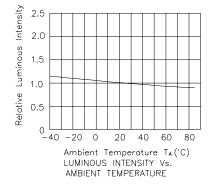
Blue

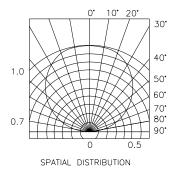
AA3528PBS/Z







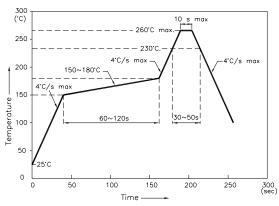




SPEC NO: DSAH4041 APPROVED: WYNEC REV NO: V.1 CHECKED: Allen Liu DATE: MAY/09/2007 DRAWN: D.M.LIU PAGE: 4 OF 6 ERP:1201002865

AA3528PBS/Z

Reflow Soldering Profile For Lead-free SMT Process.

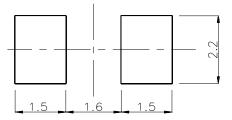


- NOTES:

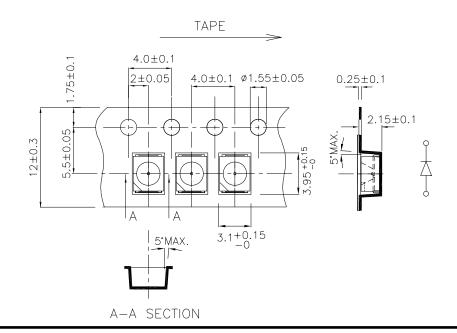
 1.We recommend the reflow temperature 245°C(+/-5°C). The maximum soldering temperature should be limited to 260°C. 2.Don't cause stress to the epoxy resin while it is exposed to high temperature.
 - 3. Number of reflow process shall be 2 times or less.

Recommended Soldering Pattern

(Units: mm;Tolerance: ±0.1)

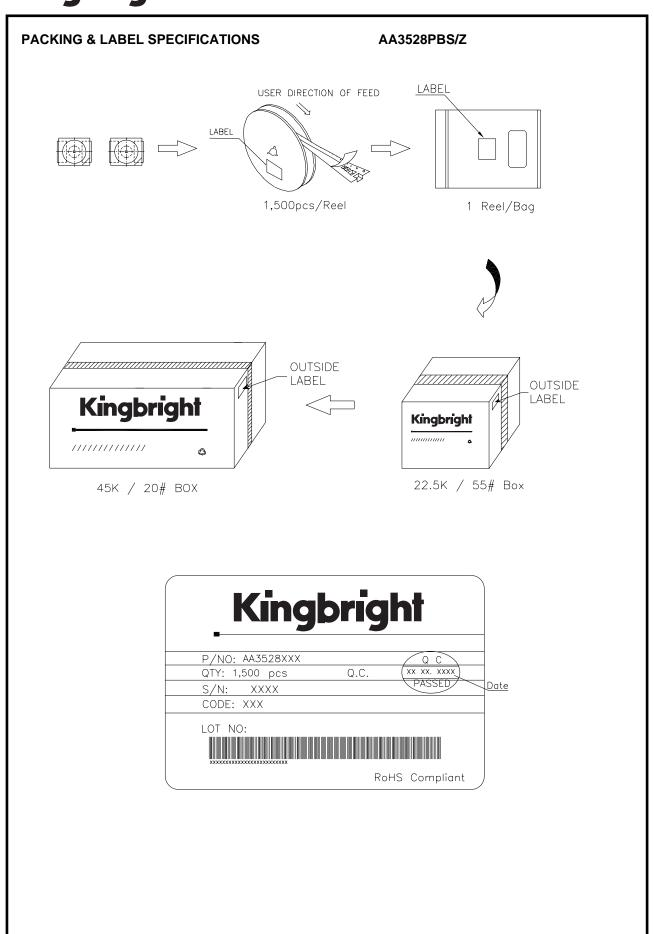


Tape Specifications (Units: mm)



SPEC NO: DSAH4041 APPROVED: WYNEC **REV NO: V.1 CHECKED: Allen Liu** DATE: MAY/09/2007 DRAWN: D.M.LIU

PAGE: 5 OF 6 ERP:1201002865



SPEC NO: DSAH4041 APPROVED: WYNEC REV NO: V.1 CHECKED: Allen Liu DATE: MAY/09/2007 DRAWN: D.M.LIU PAGE: 6 OF 6 ERP:1201002865