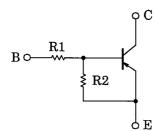
TOSHIBA Transistor Silicon PNP Epitaxial Type (PCT Process)

RN2507, RN2508, RN2509

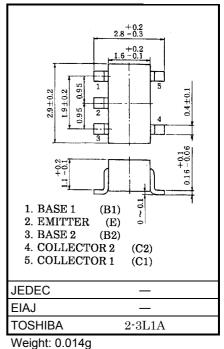
Switching, Inverter Circuit, Interface Circuit And Driver Circuit Applications

- Including two devices in SMV (super mini type with 5 leads)
- With built-in bias resistors
- Simplify circuit design
- Reduce a quantity of parts and manufacturing process
- Complementary to RN1507~RN1509

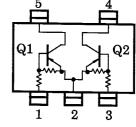
Equivalent Circuit and Bias Resistor Values



Type No.	R1 (kΩ)	R2 (kΩ)		
RN2507	10	47		
RN2508	22	47		
RN2509	47	22		



Equivalent Circuit (Top View)



Maximum Ratings (Ta = 25°C) (Q1, Q2 Common)

Characteris	tic	Symbol	Rating	Unit	
Collector-base voltage	RN2507~RN2509	V _{CBO}	-50	V	
Collector-emitter voltage	RN2307*RN2309	V _{CEO}	-50	V	
	RN2507		-6	V	
Emitter-base voltage	RN2508	V _{EBO}	-7		
	RN2509		-15		
Collector current		Ι _C	-100	mA	
Collector power dissipation	RN2507~RN2509	P _C *	300	mW	
Junction temperature	RN2307*RN2309	Tj	150	°C	
Storage temperature range		T _{stg}	-55~150	°C	

* Total rating

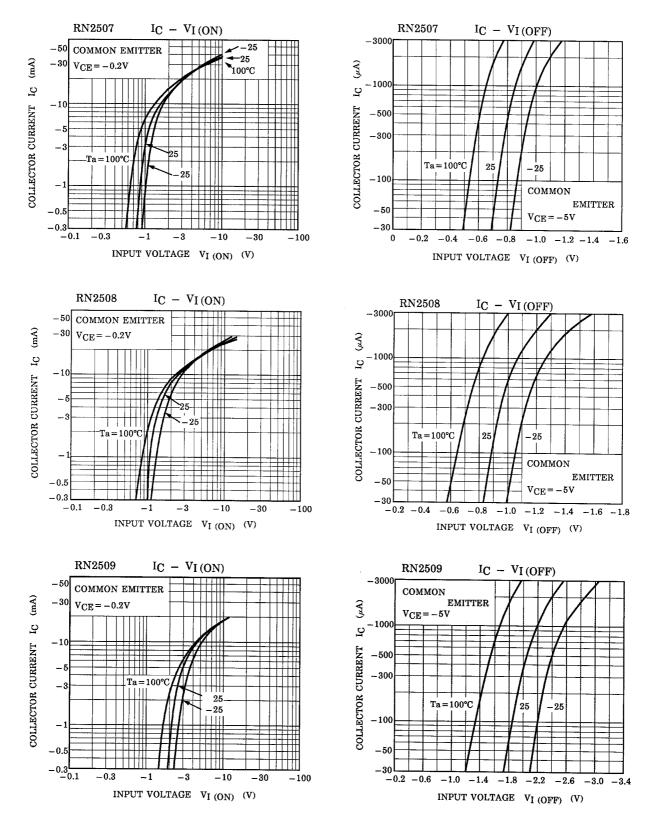
Unit in mm

TOSHIBA

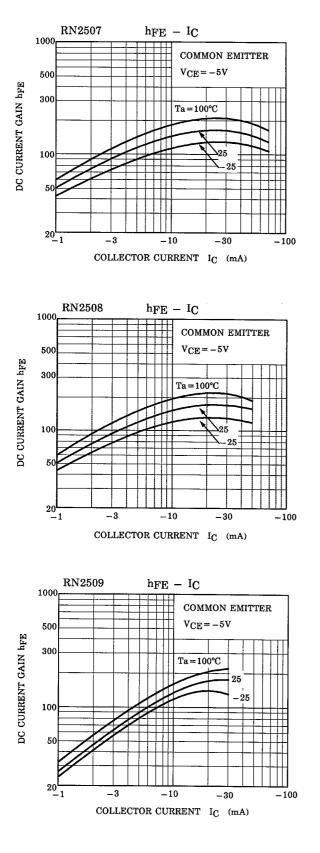
Electrical Characteristics (Ta = 25°C) (Q1, Q2 Common)

Characteristic		Symbol	Test Circuit	Test Condition	Min	Тур.	Max	Unit
Collector cut-off	RN2507~RN2509	I _{CBO}	_	$V_{CB} = -50V, I_E = 0$	—	—	-100	nA
current	RN2507~RN2509	I _{CEO}	-	$V_{CE} = -50V, I_B = 0$	_	—	-500	nA
	RN2507	I _{EBO}	-	$V_{EB} = -6V, I_C = 0$	-0.081	_	-0.15	mA
Emitter cut-off current	RN2508		-	$V_{EB} = -7V, I_C = 0$	-0.078	_	-0.145	
	RN2509		-	V _{EB} = −15V, I _C = 0	-0.167	_	-0.311	
	RN2507	h _{FE}	-	V _{CE} = -5V, I _C = -10mA	80	_		
DC current gain	RN2508		-		80	_		
	RN2509		-		70	_	_	
Collector-emitter saturation voltage	RN2507~RN2509	V _{CE (sat)}	_	I _C = −5mA, I _B = −0.25mA	_	-0.1	-0.3	V
	RN2507	V _{I (ON)}	_	V _{CE} = -0.2V, I _C = -5mA	-0.7	_	-1.8	v
Input voltage (ON)	RN2508		-		-1.0	_	-2.6	
	RN2509		_		-2.2	_	-5.8	
	RN2507	VI (OFF)	_	V _{CE} = −5V, I _C = −0.1mA	-0.5	_	-1.0	v
Input voltage (OFF)	RN2508		_		-0.6	_	-1.16	
	RN2509		_		-1.5	_	-2.6	
Translation frequency	RN2507~RN2509	f _T	-	V _{CE} = -10V, I _C = -5mA	_	200	_	MHz
Collector output capacitance	RN2507~RN2509	C _{ob}	_	V _{CB} = -10V, I _E = 0 f = 1MHz	_	3	6	pF
	RN2507	R1		_	7	10	13	kΩ
Input resistor	RN2508				15.4	22	28.6	
	RN2509		-		32.9	47	61.1	
	RN2507	R1/R2	_	_	0.191	0.213	0.232	
Resistor ratio	RN2508		_		0.421	0.468	0.515	
	RN2509		_		1.92	2.14	2.35	

(Q1, Q2 Common)



(Q1, Q2 Common)



TOSHIBA

Type Name	Marking	
RN2507	Type Name	
RN2508	Type Name	
RN2509	Type Name	

RESTRICTIONS ON PRODUCT USE

Handbook" etc.,

- TOSHIBA is continually working to improve the quality and reliability of its products. Nevertheless, semiconductor devices in general can malfunction or fail due to their inherent electrical sensitivity and vulnerability to physical stress. It is the responsibility of the buyer, when utilizing TOSHIBA products, to comply with the standards of safety in making a safe design for the entire system, and to avoid situations in which a malfunction or failure of such TOSHIBA products could cause loss of human life, bodily injury or damage to property.
 In developing your designs, please ensure that TOSHIBA products are used within specified operating ranges as set forth in the most recent TOSHIBA products specifications. Also, please keep in mind the precautions and conditions set forth in the "Handling Guide for Semiconductor Devices," or "TOSHIBA Semiconductor Reliability
- The TOSHIBA products listed in this document are intended for usage in general electronics applications (computer, personal equipment, office equipment, measuring equipment, industrial robotics, domestic appliances, etc.). These TOSHIBA products are neither intended nor warranted for usage in equipment that requires extraordinarily high quality and/or reliability or a malfunction or failure of which may cause loss of human life or bodily injury ("Unintended Usage"). Unintended Usage include atomic energy control instruments, airplane or spaceship instruments, transportation instruments, traffic signal instruments, combustion control instruments, medical instruments, all types of safety devices, etc.. Unintended Usage of TOSHIBA products listed in this document shall be made at the customer's own risk.
- The information contained herein is presented only as a guide for the applications of our products. No responsibility is assumed by TOSHIBA CORPORATION for any infringements of intellectual property or other rights of the third parties which may result from its use. No license is granted by implication or otherwise under any intellectual property or other rights of TOSHIBA CORPORATION or others.
- The information contained herein is subject to change without notice.