SUBMINIATURE SOLID STATE LAMP



ATTENTION

OBSERVE PRECAUTIONS
FOR HANDLING
ELECTROSTATIC
DISCHARGE
SENSITIVE
DEVICES

AM2520MBCK09

BLUE

Features

- •SUBMINIATURE PACKAGE.
- •WIDE VIEWING ANGLE.
- •Z-BEND LEAD.
- •LONG LIFE SOLID STATE RELIABILITY.
- •LOW PACKAGE PROFILE.
- PACKAGE: 1000PCS / REEL.
- RoHS COMPLIANT.

Description

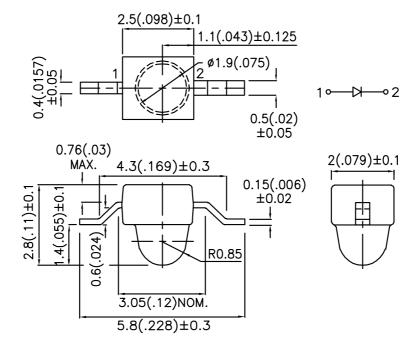
The Blue source color devices are made with GaN on SiC Light Emitting Diode.

Static electricity and surge damage the LEDS.

It is recommended to use a wrist band or anti-electrostatic glove when handling the LEDs.

All devices, equipment and machinery must be electrically grounded.

Package Dimensions



Notes:

- 1. All dimensions are in millimeters (inches).
- 2. Tolerance is $\pm 0.25(0.01")$ unless otherwise noted.
- 3. Lead spacing is measured where the leads emerge from the package.
- 4. Specifications are subject to change without notice.

 SPEC NO: DSAD1293
 REV NO: V.3
 DATE: MAR/07/2005
 PAGE: 1 OF 4

 APPROVED: J. Lu
 CHECKED: Allen Liu
 DRAWN: Y.W.WANG
 ERP: 1202000528

Selection Guide

Part No.	Dice	Lens Type	lv (mcd) @ 20mA Min. Typ.		Viewing Angle
					201/2
AM2520MBCK09	BLUE (GaN)	WATER CLEAR	10	30	20°

Note

Electrical / Optical Characteristics at Ta=25°C

Symbol	Parameter	Device	Тур.	Max.	Units	Test Conditions
λpeak	Peak Wavelength	Blue	430		nm	IF=20mA
λD	Dominant Wavelength	Blue	466		nm	IF=20mA
Δλ1/2	Spectral Line Half-width	Blue	60		nm	IF=20mA
С	Capacitance	Blue	100		pF	VF=0V;f=1MHz
VF	Forward Voltage	Blue	4.0	5.2	V	IF=20mA
lr	Reverse Current	Blue		10	uA	VR = 5V

Absolute Maximum Ratings at TA=25°C

Parameter	Blue	Units
Power dissipation	105	mW
DC Forward Current	30	mA
Peak Forward Current [1]	150	mA
Reverse Voltage	5	V
Operating / Storage Temperature	-40°C To +85°C	

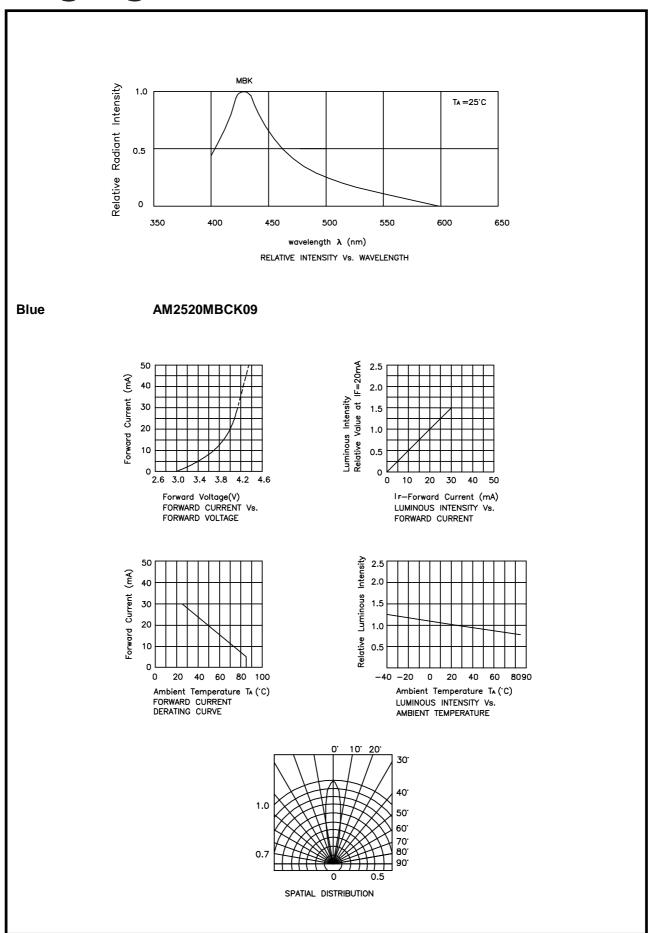
Note

1. 1/10 Duty Cycle, 0.1ms Pulse Width.

 SPEC NO: DSAD1293
 REV NO: V.3
 DATE: MAR/07/2005
 PAGE: 2 OF 4

 APPROVED: J. Lu
 CHECKED: Allen Liu
 DRAWN: Y.W.WANG
 ERP: 1202000528

 $^{1.\,\}theta1/2$ is the angle from optical centerline where the luminous intensity is 1/2 the optical centerline value.



SPEC NO: DSAD1293 REV NO: V.3 DATE: MAR/07/2005

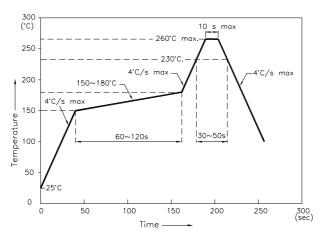
APPROVED: J. Lu CHECKED: Allen Liu DRAWN: Y.W.WANG

PAGE: 3 OF 4

ERP: 1202000528

AM2520MBCK09

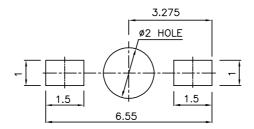
Reflow Soldering Profile For Lead-free SMT Process.



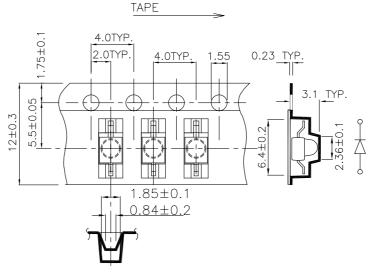
- NOTES:

 1. We recommend the reflow temperature 245°C(+/-5°C). The maximum soldering temperature should be limited to 260°C.
 - 2.Don't cause stress to the epoxy resin while it is exposed to high temperature.
 - 3. Number of reflow process shall be 2 times or less.

Recommended Soldering Pattern (Units: mm)



Tape Specifications (Units: mm)



Remarks:

If there is sorting requirement (eg. forward voltage, luminous intensity or wavelength), the condition as follows:

- 1. Wavelength: +/-1nm (Test condition is based on the sorting standard).
- 2.Luminous intensity: +/-15% (Test condition is based on the sorting standard).
- 3. Forward voltage: +/-0.1V (Test condition is based on the sorting standard).

SPEC NO: DSAD1293 **REV NO: V.3** DATE: MAR/07/2005 PAGE: 4 OF 4 APPROVED: J. Lu **CHECKED: Allen Liu** DRAWN: Y.W.WANG ERP: 1202000528