

Electronics

Surface Mount Double-Balanced Mixer, 10 - 500 MHz

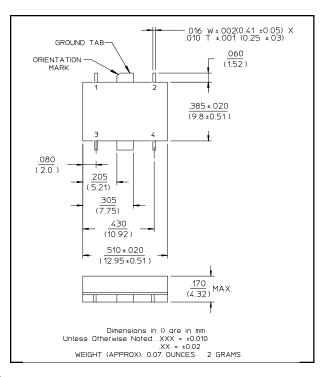
Features

- Fully Hermetic Package
- Low Cost
- Conversion Loss: 7 dB Typical Midband
- Impedance: 50 Ohms Nominal
- Maximum Input Power: 400 mW Max, Derated to 85°C @ 3.2 mW/°C
- X Port Current: 50 mA Max.
- MIL-STD-883 Screening Available

Description

Transformers convert the LO and RF paths to balanced lines connecting to a medium barrier, Schottky diode ring quad. These transformers help provide excellent isolation between ports. Conversion loss is low. The direct connection of the IF port to the diode quad allows these mixers to be used as phase detectors and bi-phase modulators.

SF-1



Electrical Specifications¹: $T_A = -55^{\circ}C$ to +85°C

Parameter	Test Conditions	Frequency	Units	Min	Тур	Мах
Frequency Range	RF, LO Ports IF Port	10 - 500 DC - 500	MHz MHz	_	_	_
Conversion Loss		5 - 150 MHz 150 - 500 MHz	dB dB	_	_	7.0 9.0
Isolation	LO to RF	5 - 150 MHz 150 - 500 MHz	dB dB	40 35	_	
	LO to IF	5 - 150 MHz 150 - 500 MHz	dB dB	35 25	_	
	RF to IF	5 - 150 MHz 150 - 500 MHz	dB dB	25 20	_	
DC Polarity	Negative	_	_	—	_	_
DC Offset	_	_	mV		<u><</u> 1	
RF Input	1 dB Compression 1 dB Desensitization	_	dBm dBm		+2.5 0	
SSB Noise Figure	Within 1 dB of Conversion Loss Max	_	_	—	—	—
Typical Two-Tone IM Ratio	with a –10 dBm input, each input, 25 MHz and 35 MHz IF	100 - 350 MHz 350 - 500 MHz	dB dB	_	55 40	

1

1. All specifications apply when operated at +7 dBm available LO power with 50 ohm source and load impedance.

M/A-COM Inc. and its affiliates reserve the right to make changes to the product(s) or information contained herein without notice. M/A-COM makes no warranty, representation or guarantee regarding the suitability of its products for any particular purpose, nor does M/A-COM assume any liability whatsoever arising out of the use or application of any product(s) or information. • North America Tel: 800.366.2266 / Fax: 978.366.2266

• Europe Tel: 44.1908.574.200 / Fax: 44.1908.574.300

• Asia/Pacific Tel: 81.44.844.8296 / Fax: 81.44.844.8298

Visit www.macom.com for additional data sheets and product information.



MDS-223

V4



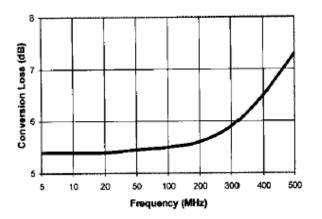


Surface Mount Double-Balanced Mixer, 10 - 500 MHz

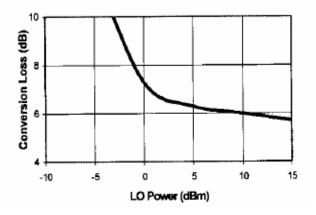
MDS-223 V4

Typical Performance Curves

Conversion Loss (LO = +7 dBm, RF = -5 dBm, IF = 5 MHz)



Conversion Loss vs. LO Power (RF = 200 MHz, RF = 140 MHz @ -10 dBm, IF = 60 MHz)

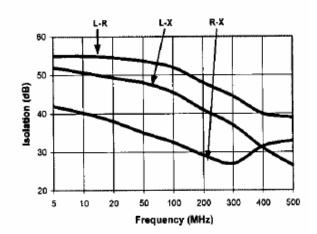


Ordering Information

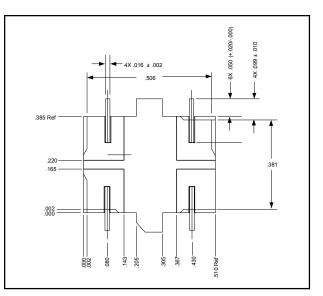
Part Number	Package	
MDS-223 PIN	SF-1	

2

M/A-COM Inc. and its affiliates reserve the right to make changes to the product(s) or information contained herein without notice. M/A-COM makes no warranty, representation or guarantee regarding the suitability of its products for any particular purpose, nor does M/A-COM assume any liability whatsoever arising out of the use or application of any product(s) or information. Isolation (Input = +7 dBm)



Bottom View of SF-1



Pin Configuration

Pin No.	Function	Pin No.	Function
1	GND	3	LO
2	IF	4	RF

• North America Tel: 800.366.2266 / Fax: 978.366.2266

• Europe Tel: 44.1908.574.200 / Fax: 44.1908.574.300

• Asia/Pacific Tel: 81.44.844.8296 / Fax: 81.44.844.8298

Visit www.macom.com for additional data sheets and product information.