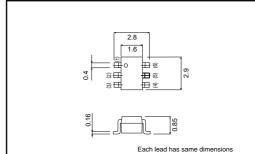
# General purpose amplification (12V, 1.5A) QSX7

# Application

Low frequency amplifier

#### Features

- 1) A collector current is large.
- 2) Collector saturation voltage is low.  $V_{\text{CE(sat)}} \leq \ 200 \text{mV}$ 
  - At Ic = 500mA/IB = 25mA



Each

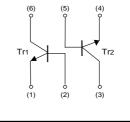
Abbreviated symbol : X07

#### Absolute maximum ratings (Ta=25°C)

Parameter	Symbol	Limits	Unit
Collector-base voltage	Vсво	15	V
Collector-emitter voltage	Vceo	12	V
Emitter-base voltage	Vebo	6	V
Collector current	lc	1.5	A
	Іср	3	A *1
Power dissipation	Pc	500	mW/TOTAL *2
		1.25	W/TOTAL *3
		0.9	W/ELEMENT *3
Junction temperature	Tj	150	°C
Range of storage temperature	Tstg	-55 to +150	°C

\*1 Single pulse, Pw=1ms \*2 Each Terminal Mounted on a Recommended \*3 Mounted on a 25mm×25mm×10.8mm Ceramic substrate

Equivalent circuit



### •Electrical characteristics (Ta=25°C)

-	- - 100	V V V nA	Ic=10μA Ic=1mA Iε=10μA Vcв=15V
		V	Iε=10μA
-		-	
_		nA	Vcb=15V
	400		
_	100	nA	Veb=6V
85	200	mV	Ic/IB=500mA/25mA
_	680	_	Vce/Ic=2V/200mA *
400	-	MHz	Vce=2V, Ie=-200mA, f=100MHz *
	-	pF	Vсв=10V, IE=0A, f=1MHz
	400 12		

\* Pulsed



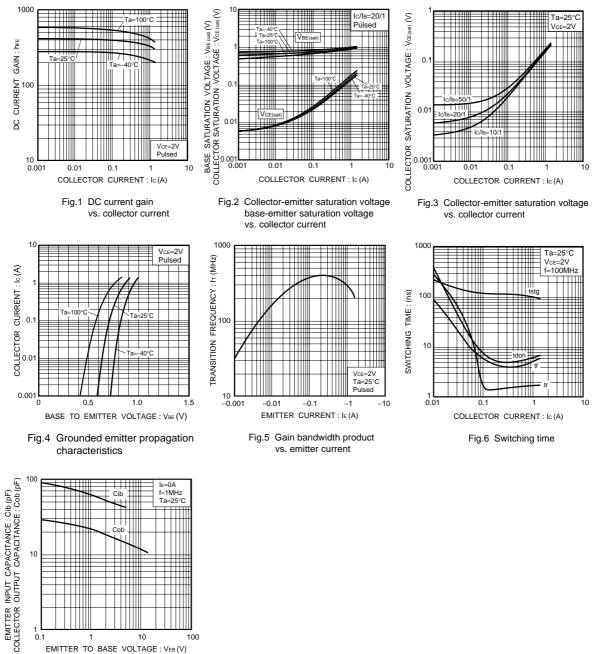
•External dimensions (Unit : mm)

# Transistors

#### Packaging specifications

	Package	Taping
Туре	Code	TR
	Basic ordering unit (pieces)	3000
QSX7		0

#### Electrical characteristic curves



ROHM

EMITTER TO BASE VOLTAGE : VEB (V) COLLECTOR TO BASE VOLTAGE : VCB (V) Fig.7 Collector output capacitacitance vs.collector-base voltage Emitter input capacitance vs.emitter-base voltage

100

10

1

0.1

Rev.B

## Notes

- No technical content pages of this document may be reproduced in any form or transmitted by any means without prior permission of ROHM CO.,LTD.
- The contents described herein are subject to change without notice. The specifications for the product described in this document are for reference only. Upon actual use, therefore, please request that specifications to be separately delivered.
- Application circuit diagrams and circuit constants contained herein are shown as examples of standard use and operation. Please pay careful attention to the peripheral conditions when designing circuits and deciding upon circuit constants in the set.
- Any data, including, but not limited to application circuit diagrams information, described herein are intended only as illustrations of such devices and not as the specifications for such devices. ROHM CO.,LTD. disclaims any warranty that any use of such devices shall be free from infringement of any third party's intellectual property rights or other proprietary rights, and further, assumes no liability of whatsoever nature in the event of any such infringement, or arising from or connected with or related to the use of such devices.
- Upon the sale of any such devices, other than for buyer's right to use such devices itself, resell or otherwise dispose of the same, no express or implied right or license to practice or commercially exploit any intellectual property rights or other proprietary rights owned or controlled by
- ROHM CO., LTD. is granted to any such buyer.
- Products listed in this document are no antiradiation design.

The products listed in this document are designed to be used with ordinary electronic equipment or devices (such as audio visual equipment, office-automation equipment, communications devices, electrical appliances and electronic toys).

Should you intend to use these products with equipment or devices which require an extremely high level of reliability and the malfunction of with would directly endanger human life (such as medical instruments, transportation equipment, aerospace machinery, nuclear-reactor controllers, fuel controllers and other safety devices), please be sure to consult with our sales representative in advance.

About Export Control Order in Japan

Products described herein are the objects of controlled goods in Annex 1 (Item 16) of Export Trade Control Order in Japan.

In case of export from Japan, please confirm if it applies to "objective" criteria or an "informed" (by MITI clause) on the basis of "catch all controls for Non-Proliferation of Weapons of Mass Destruction.

ROHM