

# SAW Components

Data Sheet B3839





SAW Components	B3839
Low-Loss Filter	333,0 MHz

**Data Sheet** 

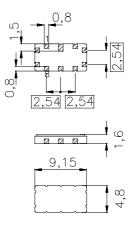
# Ceramic package QCC10B

#### **Features**

- Low-loss IF-filter for WLL
- Usable bandwidth 0,8 MHz
- Temperature stable
- Ceramic SMD package

#### **Terminals**

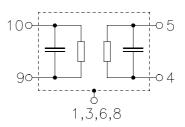
Gold plated



Dimensions in mm, approx. weight 0,2 g

#### Pin configuration

10	Input
9	Input ground
5	Output
4	Output ground
2, 7	Ground
1, 3, 6, 8	Case ground



Туре	Ordering code	Marking and Package according to	Packing according to		
B3839	B39331-B3839-Z710	C61157-A7-A49	F61074-V8035-Z000		

Electrostatic Sensitive Device (ESD)

#### **Maximum ratings**

Operable temperature range	$T_{A}$	-40 / +85	°C
Storage temperature range	$T_{\rm stg}$	-40 / +85	°C
DC voltage	$V_{\rm DC}$	0	V
Source power	$P_{s}$	10	dBm



**SAW Components** B3839

333,0 MHz **Low-Loss Filter** 

**Data Sheet** 

#### **Characteristics**

Operating temperature range:

 $T_{\rm A} = -40 \dots 85 \,^{\circ} {\rm C}$   $Z_{\rm S} = 50 \, \Omega$  and external matching network  $Z_{\rm L} = 50 \, \Omega$  and external matching network Terminating source impedance: Terminating load impedance:

			min.	typ.	max.	
Center frequency		f <sub>C</sub>				
	$\alpha_{rel} = 3,0 \text{ dB}$		332,88	333,0	333,12	MHz
Minimum insertion attenuation		$\alpha_{\text{min}}$	_	6,5	8	dB
Passband width						
	$\alpha_{rel} \leq \text{3,0 dB}$	$B_{3,0dB}$	900	1010	1045	kHz
	$\alpha_{rel} \leq$ 20,0 dB	$B_{20dB}$	_	1840	2000	kHz
	$\alpha_{rel} \leq$ 30,0 dB	$B_{30dB}$	_	2080	2250	kHz
	$\alpha_{rel} \leq$ 40,0 dB	$B_{40dB}$	_	2250	2500	kHz
	$\alpha_{rel} \leq 50,0 \text{ dB}$	$B_{50dB}$	_	4500	_	kHz
Relative attenuation (relative to $\alpha_{min}$ ) $\alpha_{rel}$						
$f_{\rm c} - 50.0 \; {\rm MH}$	$f_{\rm c} - 3.0  \text{MH}$	Z	48	50	_	dB
$f_{\rm c} + 3.0  \rm MHz$	$f_{c} + 20,0 \text{ MH}$	Z	47	50	_	dB
$f_{\rm c}$ + 20,0 MH:	z f <sub>c</sub> + 40,0 MH	Z	44	48	_	dB
$f_{\rm c}$ + 40,0 MH:	$z f_c + 50,0 MH$	z	48	50	_	dB
Amplitude ripple (p-p)		Δα				
	$f_{\rm c}\pm 0.4~{\rm MHz}$		_	0,5	1,0	dB
Absolute group delay (at $f_c$ )		τ	_	0,9	_	μs
Group delay ripple (p-p)		Δτ				
	$f_{\rm c} \pm 0.4~{\rm MHz}$		_	430	500	ns
Reflected Wave Signal Suppression						
12 μs 20 μs	after main pulse		70	80	<del>_</del>	dB
Temperature coefficient of free	quency 1)	TC <sub>f</sub>	<u> </u>	-0,036	_	ppm/K <sup>2</sup>
Turnover temperature	-	$T_0$		15		°C

<sup>&</sup>lt;sup>1)</sup> Temperature dependance of  $f_c$ :  $f_c(T_A) = f_c(T_0)(1 + TC_f(T_A - T_0)^2)$ 



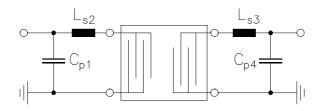
SAW Components B3839

Low-Loss Filter 333,0 MHz

**Data Sheet** 

# **Matching network**

(Element values depend upon PCB layout)



 $C_{p1} = 18 pF$ 

 $L_{s2} = 22 \text{ nH}$ 

 $L_{s3} = 33 \text{ nH}$ 

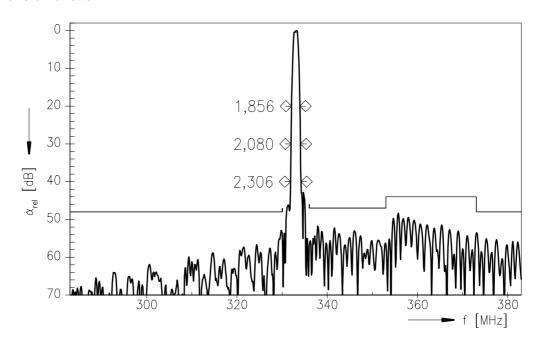
 $C_{p4} = 15 pF$ 



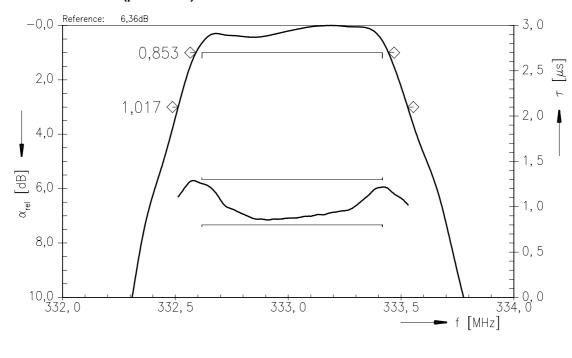
SAW Components B3839
Low-Loss Filter 333,0 MHz

**Data Sheet** 

#### **Transfer function**



# Transfer function (pass band)



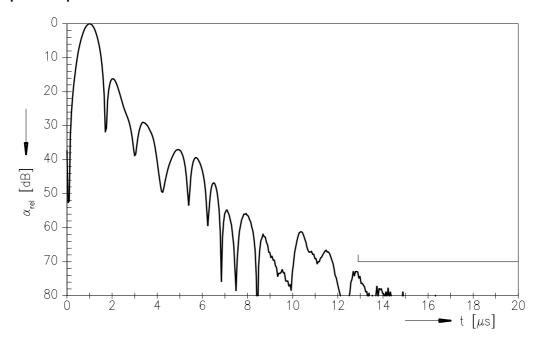


SAW Components B3839

Low-Loss Filter 333,0 MHz

**Data Sheet** 

# Impulse response





SAW Components B3839

Low-Loss Filter 333,0 MHz

**Data Sheet** 

#### Published by EPCOS AG Surface Acoustic Wave Components Division, SAW MC IS P.O. Box 80 17 09, D-81617 München

© EPCOS AG 2001. All Rights Reserved. Reproduction, publication and dissemination of this brochure and the information contained therein without EPCOS' prior express consent is prohibited.

The information contained in this brochure describes the type of component and shall not be considered as guaranteed characteristics. Purchase orders are subject to the General Conditions for the Supply of Products and Services of the Electrical and Electronics Industry recommended by the ZVEI (German Electrical and Electronic Manufacturers' Association), unless otherwise agreed.

This brochure replaces the previous edition.

For questions on technology, prices and delivery please contact the Sales Offices of EPCOS AG or the international Representatives.

Due to technical requirements components may contain dangerous substances. For information on the type in question please also contact one of our Sales Offices.