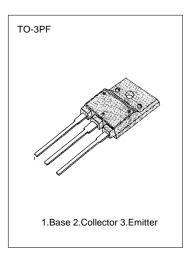
# NPN TRIPLE DIFFUSED PLANAR SILICON TRANSISTOR

# COLOR TV HORIZONTAL OUTPUT APPLICATION (DAMPER DIODE BUILT IN)

- High Collector-Base Voltage (V<sub>CBO</sub>=1500V)
- High Switching Speed (t<sub>F</sub>. max=0.4uS)

# **ABSOLUTE MIXIMUM RATING**

Characteristic	Symbol	Rating	Unit
Collector-Base Voltage	$V_{CBO}$	1500	V
Collector-Emitter Voltage	$V_{CEO}$	800	V
Emitter-Base Voltage	$V_{EBO}$	6	V
Collector Current (DC)	Ic	2.5	Α
Collector Current (Pulse)	Ic	10	Α
Collector Dissipation (T <sub>C</sub> =25°C)	Pc	50	W
Junction Temperature	$T_{\rm J}$	150	°C
Storage Temperature	T <sub>STG</sub>	-55 ~ 150	°C

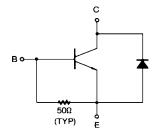


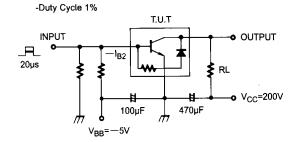
# **ELECTRICAL CHARACTERISTICS** (T<sub>C</sub>=25°C)

Characteristic	Symbol	Test Condition	Min	Тур	Max	Unit
Collector Cutoff Current	I <sub>CBO</sub>	$V_{CB} = 800V, I_{E} = 0$			10	μΑ
Emitter Cutoff Current	I <sub>EBO</sub>	$V_{EB} = 4V, I_{C} = 0$	40		200	mA
DC Current Gain	h <sub>FE</sub>	$V_{CE} = 5V, I_{C} = 0.5A$	8			
Collector Emitter Saturation Voltage	V <sub>CE</sub> (sat)	$I_C = 2A, I_B = 0.6A$			8	V
Base Emitter Saturation Voltage	V <sub>BE</sub> (sat)	$I_C = 2A, I_B = 0.6A$			1.5	V
Current Gain Bandwidth Product	f <sub>T</sub>	$V_{CE} = 10V, I_{C} = 0.5A$		3		MHz
Damper Diode Turn On Voltage	$V_{F}$	I <sub>F</sub> = 2.5A			2	V
Fall Time	t <sub>F</sub>	$I_C = 2A$ , $I_B 1 = 0.6A$			0.4	μs
		$I_B 2 = -1.2A$ , $V_{CC} = 200V$				
		$RL = 100\Omega$				

# EQUIVALENT CIRCUIT

# -SWITCHING TIME TEST CIRCUIT







#### **TRADEMARKS**

The following are registered and unregistered trademarks Fairchild Semiconductor owns or is authorized to use and is not intended to be an exhaustive list of all such trademarks.

ACEX<sup>TM</sup> ISOPLANAR<sup>TM</sup>
CoolFET<sup>TM</sup> MICROWIRE<sup>TM</sup>

CROSSVOLT<sup>TM</sup> POP<sup>TM</sup>

E<sup>2</sup>CMOS<sup>™</sup> PowerTrench<sup>™</sup>

FACT<sup>TM</sup> QS<sup>TM</sup>

 $\begin{array}{lll} \mathsf{FACT} \ \mathsf{Quiet} \ \mathsf{Series^{\mathsf{TM}}} & \mathsf{Quiet} \ \mathsf{Series^{\mathsf{TM}}} \\ \mathsf{FAST}^{\otimes} & \mathsf{SuperSOT^{\mathsf{TM}}}\text{-}3 \\ \mathsf{FASTr^{\mathsf{TM}}} & \mathsf{SuperSOT^{\mathsf{TM}}}\text{-}6 \\ \mathsf{GTO^{\mathsf{TM}}} & \mathsf{SuperSOT^{\mathsf{TM}}}\text{-}8 \\ \mathsf{HiSeC^{\mathsf{TM}}} & \mathsf{TinyLogic^{\mathsf{TM}}} \end{array}$ 

#### **DISCLAIMER**

FAIRCHILD SEMICONDUCTOR RESERVES THE RIGHT TO MAKE CHANGES WITHOUT FURTHER NOTICE TO ANY PRODUCTS HEREIN TO IMPROVE RELIABILITY, FUNCTION OR DESIGN. FAIRCHILD DOES NOT ASSUME ANY LIABILITY ARISING OUT OF THE APPLICATION OR USE OF ANY PRODUCT OR CIRCUIT DESCRIBED HEREIN; NEITHER DOES IT CONVEY ANY LICENSE UNDER ITS PATENT RIGHTS, NOR THE RIGHTS OF OTHERS.

#### LIFE SUPPORT POLICY

FAIRCHILD'S PRODUCTS ARE NOT AUTHORIZED FOR USE AS CRITICAL COMPONENTS IN LIFE SUPPORT DEVICES OR SYSTEMS WITHOUT THE EXPRESS WRITTEN APPROVAL OF FAIRCHILD SEMICONDUCTOR CORPORATION. As used herein:

1. Life support devices or systems are devices or systems which, (a) are intended for surgical implant into the body, or (b) support or sustain life, or (c) whose failure to perform when properly used in accordance with instructions for use provided in the labeling, can be reasonably expected to result in significant injury to the user.

 A critical component is any component of a life support device or system whose failure to perform can be reasonably expected to cause the failure of the life support device or system, or to affect its safety or effectiveness.

#### **PRODUCT STATUS DEFINITIONS**

#### **Definition of Terms**

Datasheet Identification	Product Status	Definition
Advance Information	Formative or In Design	This datasheet contains the design specifications for product development. Specifications may change in any manner without notice.
Preliminary	First Production	This datasheet contains preliminary data, and supplementary data will be published at a later date. Fairchild Semiconductor reserves the right to make changes at any time without notice in order to improve design.
No Identification Needed	Full Production	This datasheet contains final specifications. Fairchild Semiconductor reserves the right to make changes at any time without notice in order to improve design.
Obsolete	Not In Production	This datasheet contains specifications on a product that has been discontinued by Fairchild semiconductor. The datasheet is printed for reference information only.