TOSHIBA PHOTOCOUPLER PHOTO RELAY

TLP3131

MEASUREMENT INSTRUMENTS LOGIC IC TESTERS / MEMORY TESTERS BOARD TESTERS / SCANNERS

The TOSHIBA TLP3131 Mini-flat photorelay is a small-outline photorelay, suitable for surface-mount assembly. The TLP3131 consists of a GaAs infrared-emitting diode optically coupled to a photo-MOS FET and housed in a 4-pin package.

The TLP3131 features low CR multiplication and especially low On-state resistance, allowing high ON-state current.

Its characteristics also include low OFF-state current and low output pin capacitance, enabling it to be used in high-frequency measuring instruments.

FEATURES

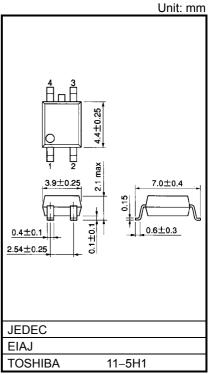
• 4 pin SOP (2.54SOP4) : 2.1 mm high, 2.54 mm pitch

• 1-Form-A

Peak Off-State Voltage : 20 V (MIN.)
 Trigger LED Current : 4 mA (MAX.)
 On-State Current : 300 mA (MAX.)

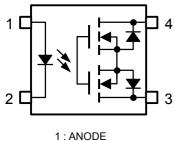
• On-State Resistance : 1.5Ω (MAX.), 1.0Ω (TYP.) • Output Capacitance : 12.0 pF (MAX.), 5.0 pF (TYP.)

• Isolation Voltage : 1500 Vrms (MIN.)



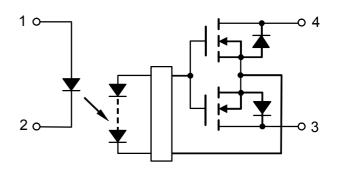
Weight: 0.1 g

PIN CONFIGURATION (TOP VIEW)



- 1 : ANODE 2 : CATHODE 3 : DRAIN
- 4 : DRAIN

SCHEMATIC



1 2003-7-7

MAXIMUM RATINGS (Ta = 25°C)

	CHARACTERISTIC	SYMBOL	RATING	UNIT
	Forward Current	IF	50	mA
۵	Forward Current Derating (Ta ≥ 25°C)	ΔI _F /°C	-0.5	mA/°C
当	Reverse Voltage	V_{R}	5	V
	Junction Temperature	Tj	125	°C
<u>~</u>	Off-State Output Terminal Voltage	V _{OFF}	20	V
DETECTOR	On-State Current	I _{ON}	300	mA
ETE	On-State Current Derating (Ta ≥ 25°C)	Δl _{ON} /°C	-3.0	mA/°C
	Junction Temperature	Tj	125	°C
Storage Temperature Range		T _{stg}	−40~125	°C
Operating Temperature Range		T _{opr}	-20~85	°C
Lead	Soldering Temperature (10 s)	T _{sol}	260	°C
Isolat	tion Voltage (AC, 1 minute, R.H. \leq 60%) (NOTE1)	BV _S	1500	Vrms

(NOTE1): Device considered a two-terminal device: Pins 1 and, 2 shorted together, and pins 3 and 4 shorted together.

CAUTION

This device is sensitive to electrostatic discharge. When using this device, please ensure that all tools and equipment are earthed.

RECOMMENDED OPERATING CONDITIONS

CHARACTERISTIC	SYMBOL	MIN.	TYP.	MAX.	UNIT
Supply Voltage	V_{DD}	_	_	20	V
Forward Current	I _F	10	_	30	mA
On-State Current	I _{ON}	_	_	300	mA
Operating Temperature	T _{opr}	25	_	60	°C

INDIVIDUAL ELECTRICAL CHARACTERISTICS (Ta = 25°C)

	CHARACTERISTIC	SYMBOL	TEST CONDITION	MIN.	TYP.	MAX.	UNIT
	Forward Voltage	V _F	I _F = 10 mA	1.0	1.15	1.3	V
LED	Reverse Current	I _R	V _R = 5 V		_	10	μΑ
	Capacitance	C _T	V = 0, f = 1 MHz		15		pF
DETECTOR	Off-State Current	l _{OFF}	V _{OFF} = 20 V, Ta = 50°C	l		1000	pА
DETE	Capacitance	C _{OFF}	V = 0, f = 100 MHz, t < 1 s	_	5.0	12.0	pF

COUPLED ELECTRICAL CHARACTERISTICS (Ta = 25°C)

CHARACTERISTIC	SYMBOL	TEST CONDITION	MIN.	TYP.	MAX.	UNIT
Trigger LED Current	I _{FT}	I _{ON} = 100 mA	_	_	4	mA
Return LED Current	I _{FC}	I _{OFF} = 10 μA	0.2	0.75	_	mA
On-State Resistance	R _{ON}	$I_{ON} = 100 \text{ mA}, I_F = 5 \text{ mA}, t < 1 \text{ s}$	_	1	1.5	Ω

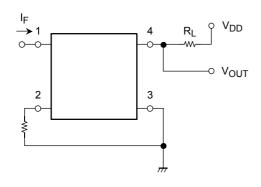
ISOLATION CHARACTERISTICS (Ta = 25°C)

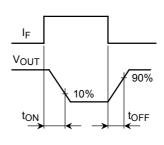
CHARACTERISTIC	SYMBOL	TEST CONDITION	MIN.	TYP.	MAX.	UNIT
Capacitance Input to Output	Cs	V _S = 0 V, f = 1 MHz	_	0.8	_	pF
Isolation Resistance	R _S	V _S = 500 V, R.H. ≦ 60%	5 × 10 ¹⁰	10 ¹⁴	_	Ω
		AC, 1 minute	1500	_	_	Vrms
Isolation Voltage	BV_S	AC, 1 second (in oil)	_	3000	_	VIIIIS
		DC, 1 minute (in oil)	_	3000	_	Vdc

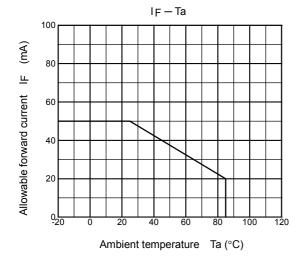
SWITCHING CHARACTERISTICS (Ta = 25°C)

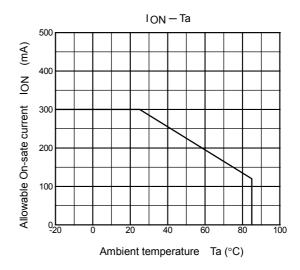
CHARACTERISTIC	SYMBOL	TEST CONDITION	MIN.	TYP.	MAX.	UNIT
Turn-on Time	t _{ON}	$R_L = 200 \Omega$ (NOTE 2)	_	_	500	μS
Turn-off Time	toff	$V_{DD} = 10 \text{ V}, I_F = 10 \text{ mA}$	_	_	500	μδ

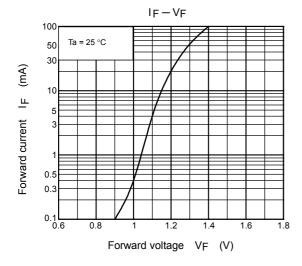
(NOTE 2): SWITCHING TIME TEST CIRCUIT

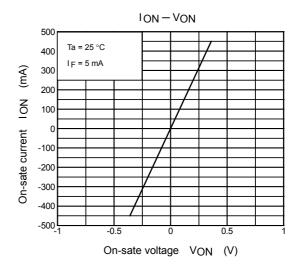


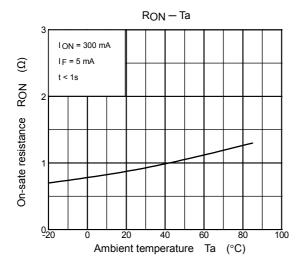


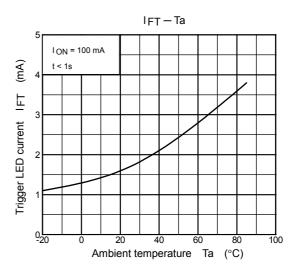


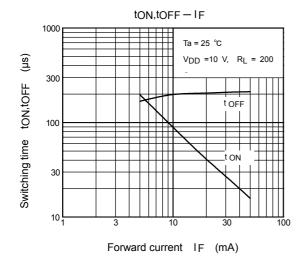


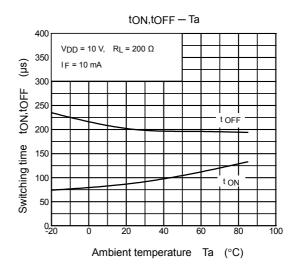


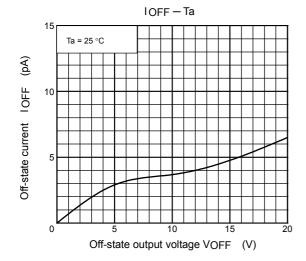


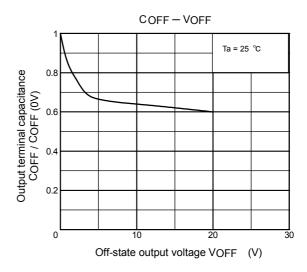












5 2003-7-7

RESTRICTIONS ON PRODUCT USE

020704EBC

- TOSHIBA is continually working to improve the quality and reliability of its products. Nevertheless, semiconductor devices in
 general can malfunction or fail due to their inherent electrical sensitivity and vulnerability to physical stress. It is the responsibility
 of the buyer, when utilizing TOSHIBA products, to comply with the standards of safety in making a safe design for the entire
 system, and to avoid situations in which a malfunction or failure of such TOSHIBA products could cause loss of human life,
 bodily injury or damage to property.
 - In developing your designs, please ensure that TOSHIBA products are used within specified operating ranges as set forth in the most recent TOSHIBA products specifications. Also, please keep in mind the precautions and conditions set forth in the "Handling Guide for Semiconductor Devices," or "TOSHIBA Semiconductor Reliability Handbook" etc..
- The TOSHIBA products listed in this document are intended for usage in general electronics applications (computer, personal equipment, office equipment, measuring equipment, industrial robotics, domestic appliances, etc.). These TOSHIBA products are neither intended nor warranted for usage in equipment that requires extraordinarily high quality and/or reliability or a malfunction or failure of which may cause loss of human life or bodily injury ("Unintended Usage"). Unintended Usage include atomic energy control instruments, airplane or spaceship instruments, transportation instruments, traffic signal instruments, combustion control instruments, medical instruments, all types of safety devices, etc.. Unintended Usage of TOSHIBA products listed in this document shall be made at the customer's own risk.
- Gallium (GaAs) Arsenide is a substance used in the products described in this document. GaAs dust or vapor is harmful to the human body. Do not break, cut, crushu or dissolve chemically.
- The products described in this document are subject to the foreign exchange and foreign trade laws.
- The information contained herein is presented only as a guide for the applications of our products. No responsibility is assumed
 by TOSHIBA CORPORATION for any infringements of intellectual property or other rights of the third parties which may result
 from its use. No license is granted by implication or otherwise under any intellectual property or other rights of TOSHIBA
 CORPORATION or others.
- The information contained herein is subject to change without notice.