

# DC COMPONENTS CO., LTD.

# RECTIFIER SPECIALISTS

SK32 THRU SK38

TECHNICAL SPECIFICATIONS OF SURFACE MOUNT SCHOTTKY BARRIER RECTIFIER

VOLTAGE RANGE - 20 to 80 Volts

CURRENT - 3.0 Amperes

### **FEATURES**

- \* Ideal for surface mounted applications
- \* Low leakage current
- \* Glass passivated junction

## MECHANICAL DATA

\* Case: Molded plastic

\* Epoxy: UL 94V-0 rate flame retardant \*Terminals: Solder plated solderable per

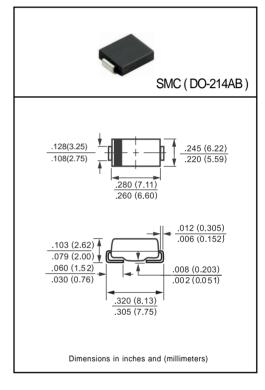
MIL-STD-750, Method 2026

\* Polarity: As marked\* Mounting position: Any\* Weight: 0.24 gram

#### MAXIMUM RATINGS AND ELECTRICAL CHARACTERISTICS

Ratings at 25 °C ambient temperature unless otherwise specified. Single phase, half wave, 60 Hz, resistive or inductive load.

For capacitive load, derate current by 20%.

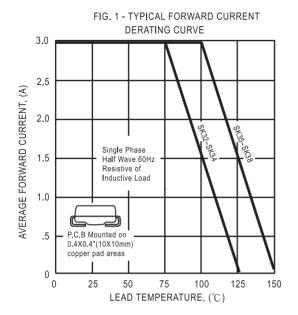


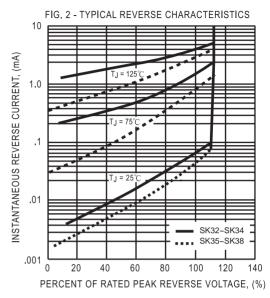
		SYMBOL	SK32	SK33	SK34	SK35	SK36	SK38	UNITS
Maximum Recurrent Peak Reverse Voltage		VRRM	20	30	40	50	60	80	Volts
Maximum RMS Voltage		VRMS	14	21	28	35	42	56	Volts
Maximum DC Blocking Voltage		VDC	20	30	40	50	60	80	Volts
Maximum Average Forward Rectified Current at Derating Lead Temperature		Ю	3.0					Amps	
Peak Forward Surge Current 8.3 ms single half sine-wave superimposed on rated load (JEDEC Method)		IFSM	100					Amps	
Maximum Instantaneous Forward Voltage at 3.0A DC		VF		0.55 0.70 0.85		0.85	Volts		
Maximum DC Reverse Current	@Ta = 25°C	- IR	2.0						mAmps
at Rated DC Blocking Voltage	@Ta = 100°C	] "	20						
Typical Thermal Resistance (Note 1)		RθJA	55					°C/W	
Typical Junction Capacitance (Note 2)		CJ	200						pF
Operating Temperature Range		TJ	-55 to + 125						۰c
Storage Temperature Range		Тѕтс	-55 to + 150						٥C

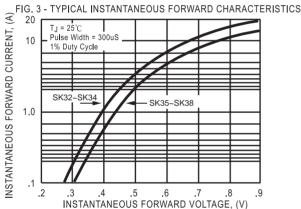
NOTES: 1. Thermal Resistance (Junction to Ambient).

- 2. Measured at 1 MHz and applied reverse voltage of 4.0 volts.
- 3. P.C.B Mounted with  $0.4X0.4in^2(10.0X10.0mm^2)$  copper pad area.

### RATING AND CHARACTERISTIC CURVES (SK32 THRU SK38)







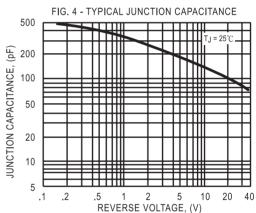
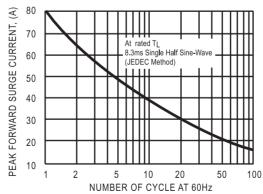


FIG. 5 - MAXIMUM NON-REPETITIVE FORWARD SURGE CURRENT





DC COMPONENTS CO., LTD.