Medium power transistor (60V, 2A) **2SC5866**

Features

- 1) High speed switching. (Tf : Typ. : 35ns at lc = 2A)
- 2) Low saturation voltage, typically

 $(Typ.: 200mV \text{ at } Ic = 1.0m, I_B = 0.1A)$

- 3) Strong discharge power for inductive load and capacitance load.
- 4) Complements the 2SA2094

Applications

Low frequency amplifier High speed switching

Structure

NPN Silicon epitaxial planar transistor

Packaging specifications

	Package	Taping
Туре	Code	TL
	Basic ordering unit (pieces)	3000
2SC5866		0

•Absolute maximum ratings (Ta=25°C)

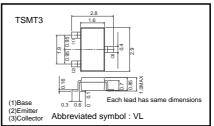
	-			
Parameter	Symbol	Limits	Unit	
Collector-base voltage	Vсво	60	V	
Collector-emitter voltage	Vceo	60	V	
Emitter-base voltage	Vево	6	V	
	lc	2	A	
Collector current	Іср	4	A *1	
Power dissipation	Pc	500	mW *2	
Junction temperature	Tj	150	°C	
Range of storage temperature	Tstg	-55 to +150	°C	

ROHM

*1 Pw=10ms

*2 Each terminal mounted on a recommended land.

•External dimensions (Units : mm)



Transistor

Electrical characteristics (Ta=25°C)

Parameter	Symbol	Min.	Тур.	Max.	Unit	Conditions
Collector-base breakdown voltage	ВУсво	60	-	-	V	Ic=100μA
Collector-emitter breakdown voltage	BVceo	60	-	-	V	Ic=1mA
Emitter-base breakdown voltage	ВУево	6	-	-	V	Ιε=100μΑ
Collector cut-off current	Ісво	_	-	1.0	μΑ	Vcb=40V
Emitter cut-off current	Іево	-	-	1.0	μΑ	VEB=4V
Collector-emitter staturation voltage	VCE(sat)	-	200	500	mV	Iс=1А, Iв=0.1А *1
DC current gain	hfe	120	-	390	-	Vce=2V, Ic=100mA
Transition frequency	fT	-	200	-	MHz	Vce=10V, Ie=-100mA, f=10MHz*1
Collector output capacitance	Cob	-	10	-	pF	Vcb=10V, IE=0mA, f=1MHz
Turn-on time	Ton	_	50	-	ns	Ic=2A,
Storage time	Tstg	_	120	-	ns	I _{B1} =200mA I _{B2} = −200mA Vcc≒25V ^{*2}
Fall time	Tf	-	35	_	ns	

*1 Non repetitive pulse

*2 See switching charactaristics measurement circuits

•hfe RANK

Q	R
120-270	180-390

•Electrical characteristic curves

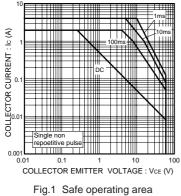
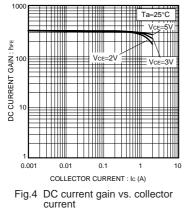


Fig.1 Safe operating area



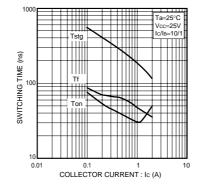
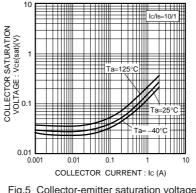
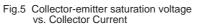
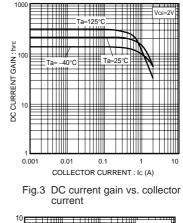
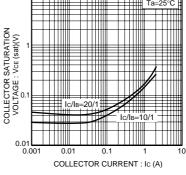


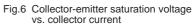
Fig.2 Switching Time









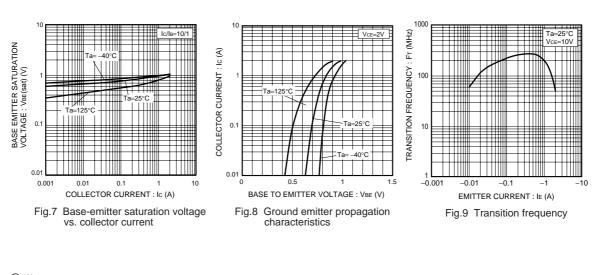


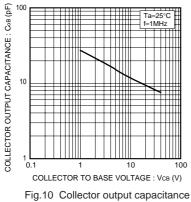
Rev.A

ROHM

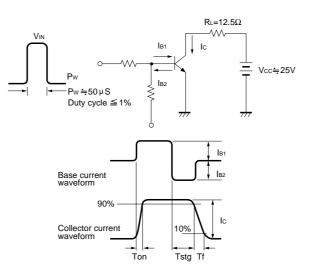
2SC5866

Transistor





Switching characteristics measurement circuits



ROHM

Notes

- No technical content pages of this document may be reproduced in any form or transmitted by any means without prior permission of ROHM CO.,LTD.
- The contents described herein are subject to change without notice. The specifications for the product described in this document are for reference only. Upon actual use, therefore, please request that specifications to be separately delivered.
- Application circuit diagrams and circuit constants contained herein are shown as examples of standard use and operation. Please pay careful attention to the peripheral conditions when designing circuits and deciding upon circuit constants in the set.
- Any data, including, but not limited to application circuit diagrams information, described herein are intended only as illustrations of such devices and not as the specifications for such devices. ROHM CO.,LTD. disclaims any warranty that any use of such devices shall be free from infringement of any third party's intellectual property rights or other proprietary rights, and further, assumes no liability of whatsoever nature in the event of any such infringement, or arising from or connected with or related to the use of such devices.
- Upon the sale of any such devices, other than for buyer's right to use such devices itself, resell or otherwise dispose of the same, no express or implied right or license to practice or commercially exploit any intellectual property rights or other proprietary rights owned or controlled by
- ROHM CO., LTD. is granted to any such buyer.
- Products listed in this document are no antiradiation design.

The products listed in this document are designed to be used with ordinary electronic equipment or devices (such as audio visual equipment, office-automation equipment, communications devices, electrical appliances and electronic toys).

Should you intend to use these products with equipment or devices which require an extremely high level of reliability and the malfunction of with would directly endanger human life (such as medical instruments, transportation equipment, aerospace machinery, nuclear-reactor controllers, fuel controllers and other safety devices), please be sure to consult with our sales representative in advance.

About Export Control Order in Japan

Products described herein are the objects of controlled goods in Annex 1 (Item 16) of Export Trade Control Order in Japan.

In case of export from Japan, please confirm if it applies to "objective" criteria or an "informed" (by MITI clause) on the basis of "catch all controls for Non-Proliferation of Weapons of Mass Destruction.

ROHM