

SM20MT05C thru SM20MT24C

STANDARD CAPACITANCE TVS ARRAY

APPLICATIONS

- ✔ Parallel Port
- ✔ RS-232, RS-422 & RS-423 Data Lines
- ✓ Industrial & Instrumentation Equipment
- ✔ Board Level Interface Protection
- ✔ I/O Port Protection

IEC COMPATIBILITY (EN61000-4)

- ✓ 61000-4-2 (ESD): Air 15kV, Contact 8kV
- ✓ 61000-4-4 (EFT): 40A 5/50ns
- ✓ 61000-4-5 (Surge): 24A, 8/20µs Level 2(Line-Gnd) & Level 3(Line-Line)

FEATURES

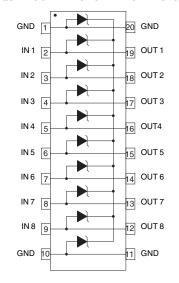
- ✓ 1500 Watts Peak Pulse Power per Line (tp=8/20µs)
- ✓ ESD Protection > 40 kilovolts
- ✔ Protection for 8 or 9 Bidirectional Data Lines
- ✓ Externally Low Clamping Voltage
- ✔ Available in 4 Voltage Types Ranging From 5V to 24V
- ✓ Bidirectional Configuration
- ✓ Monolithic Design

MECHANICAL CHARACTERISTICS

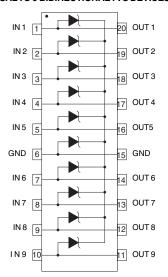
- ✓ Molded JEDEC SO-20WB (Wide Body) Package
- ✓ Weight 0.6 grams (Approximate)
- ✓ Flammability rating UL 94V-0
- ✓ 24mm Tape and Reel Per EIA Standard 481
- ✓ Marking: Logo, Part Number, Date Code & Pin One Defined By Dot on Top of Package

PINCONFIGURATIONS

EQUALTO 8 BIDIRECTIONALTVS DEVICES



EQUALTO 9 BIDIRECTIONALTVS DEVICES





SM20MT05C thru SM20MT24C

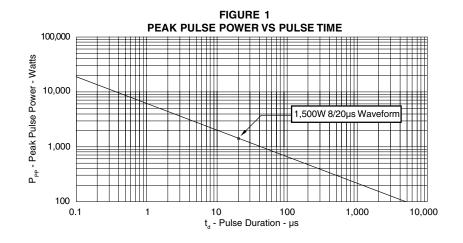
DEVICE CHARACTERISTICS

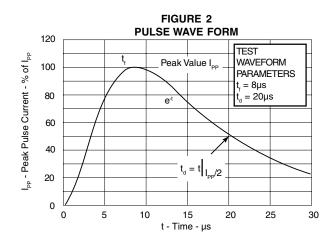
MAXIMUM RATINGS @ 25°C Unless Otherwise Specified						
PARAMETER	SYMBOL	VALUE	UNITS			
Peak Pulse Power (t _p = 8/20µs) - See Figure 1	P _{PP}	1500	Watts			
Operating Temperature	T _J	-55°C to 150°C	∞			
Storage Temperature	T _{STG}	-55°C to 150°C	∞			

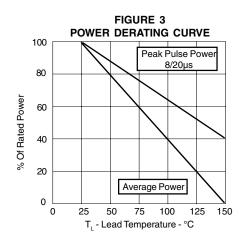
ELECTRICAL CHARACTERISTICS PER LINE @ 25°C Unless Otherwise Specified							
PART NUMBER (See Note 1)	RATED STAND-OFF VOLTAGE	MINIMUM BREAKDOWN VOLTAGE	MAXIMUM CLAMPING VOLTAGE (See Fig. 2)	MAXIMUM CLAMPING VOLTAGE (See Fig. 2)	MAXIMUM LEAKAGE CURRENT	MAXIMUM CAPACITANCE	
	V _{wm} VOLTS	@ 1mA V _(BR) VOLTS	@ I _{PP} = 10A V _C VOLTS	@ 8/20µs V _C @ I _{PP}	@ V _{wм} Ι _D μΑ	@ 0V, 1 MHz C _J pF	
SM20MT05C SM20MT08C SM20MT15C SM20MT24C	5.0 8.0 15.0 24.0	6.5 10.0 18.0 25.0	9.5 13.0 23.0 31.0	11.0 12.0 26.0 36.0	50 10 4 4	700 360 250 140	

Note 1: These devices are bidirectional only. Electrical characteristics apply in both directions. The monolithic TVS array is based on 10 unidirectional P/N junctions with a common cathode and can be configured to offer 8 to 9 bidirectional lines of protection. The inputs are symmetrical and can be reversed for specific application layout requirements.

GRAPHS

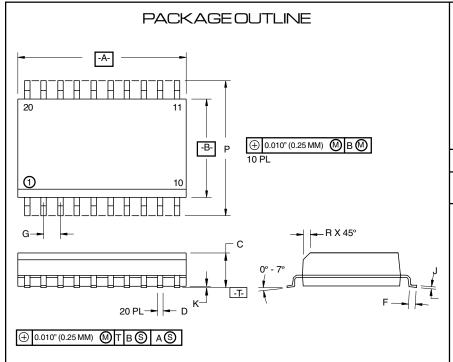






SM20MT05C thru SM20MT24C

PACKAGE OUTLINE & DIMENSIONS



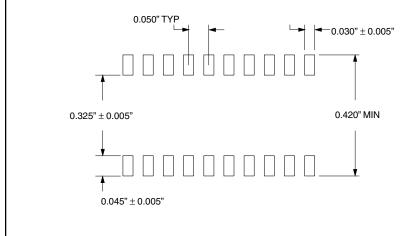
SO-20WB (Wide Body)



PACKAGE DIMENSIONS

	MILLIMETERS		INCHES	
DIM	MIN	MAX	MIN	MAX
Α	12.65	12.95	0.499	0.510
В	7.40	7.60	0.292	0.299
С	2.35	2.65	0.093	0.104
D	0.35	0.49	0.014	0.019
F	0.50	0.90	0.020	0.035
G	1.27 BSC	1.27 BSC	0.05 BSC	0.05 BSC
J	0.25	0.32	0.010	0.012
K	0.10	0.25	0.004	0.009
Р	10.05	10.55	0.395	0.415
R	0.25	0.75	0.010	0.029

MOUNTINGPAD



NOTES

- 1. T = Seating Plane and Datum Surface.
- 2. Dimensions "A" and "B" are Datum.
- 3. Dimensions "A" and "B" do not include mold protrusions.
- 4. Maximum mold protrusion is 0.015" (0.380 mm) per side.
- 5. Dimensioning and tolerances per ANSI Y14.5M, 1982.
- 6. Dimensions are exclusive of mold flash and metal burrs.

TAPE & REEL/BULK ORDERING NOMENCLATURE

- Surface mount product is taped and reeled in accordance with EIA-481.
- 2. Suffix-T13 = 13 Inch Reel 1,000 pieces per 24mm tape, i.e., *SM20MT05C-T13*.
- 3. No Suffix = Product Shipped in Tubes of 37 pcs per Tube.

Outline & Dimensions: Rev 1 - 11/01, 06018

COPYRIGHT © ProTek Devices 2003

SPECIFICATIONS: ProTek reserves the right to change the electrical and or mechanical characteristics described herein without notice (except JEDEC).

DESIGN CHANGES: ProTek reserves the right to discontinue product lines without notice, and that the final judgement concerning selection and specifications is the buyer's and that in furnishing engineering and technical assistance, ProTek assumes no responsibility with respect to the selection or specifications of such products.

ProTek Devices

2929 South Fair Lane, Tempe, AZ 85282 Tel: 602-431-8101 Fax: 602-431-2288 E-Mail: sales@protekdevices.com Web Site: www.protekdevices.com