
## Z201

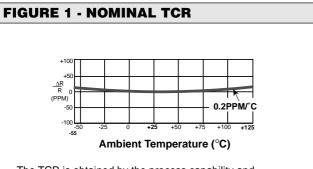
Vishay Foil Resistors



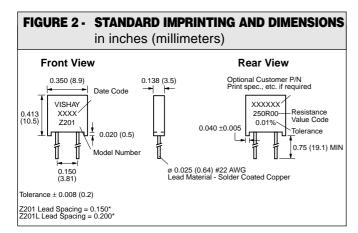


**THROUGH HOLE** 

The Z201 (0.150 lead spacing) and Z201L (0.200 lead spacing) Bulk Metal® Foil resistors represent an industry breakthrough. This is the 3rd in a series of ultra-precision resistors since the first Bulk Metal<sup>®</sup> Foil resistor was introduced by Vishay in 1962. Each represents an improvement on the earlier model. The TCR slope of the Z201 is 0.2ppm/°C (MIL range) and is an order of magnitude better than the original S102C. The Bulk Metal<sup>®</sup> Foil resistor is the ultimate choice in the most demanding analog applications.



The TCR is obtained by the process capability and does not rely on a selection process. It does not vary from lot to lot nor by ohmic value.



VISHAY FOIL • FRANCE +33.4.93.37.28.24 FAX: +33.4.93.37.27.31 • GERMANY +49.9287.710 FAX: +49 9287.70435 • ISRAEL +972.3.557.0945 FAX: +972.3.558.9121

## **FEATURES**

- · Industry Breakthrough
- Nominal TCR: 0.2ppm/°C MIL range\*
- Load Life Stability: 0.005% 2000 Hrs @ 0.1Watt
- Absolute Tolerance: To 0.005%
- Resistance Range:  $100\Omega$  to  $100K\Omega$
- Power Rating: 0.6Watts @ 70°C (0.3 Watts @ 125°C)
- Current Noise: 0.010µV/V (RMS)
- Thermal EMF: 0.1µV/°C Max; 0.05 Typical
- Rise/Decay Time: 1.0 Nanosecond @ 1KΩ

TABLE 1 - Z201 SPECIFICATIONS			
*TCR	0.1ppm/°C Nominal (0°C to 60°C) 0.2ppm/°C Nominal (- 55°C to + 125°C) 0.8ppm/°C Maximum (- 55°C to + 125°C)		
Stability Load Life at 2,000 Hrs	± 0.005% Max ∆R @ 0.1W/+ 70°C ± 0.015% Max ∆R @ 0.3W/+ 125°C		
Load Life at 10,000 Hrs	$\pm$ 0.01% Max $\Delta R @$ 0.05W/+ 125°C $\pm$ 0.05% Max $\Delta R @$ 0.3W/+ 125°C		
Shelf Life Stability	$\pm$ 0.0025% Max $\Delta R$ after 1 year $\pm$ 0.005% Max $\Delta R$ after 3 years		
Current Noise	0.010µV (RMS)/Volt of applied voltage (- 40 dB)		
High Frequency Operation Rise/Decay Time Inductance (L) Capacitance (C)	n 1.0 nanosecond @ 1KΩ 0.1μH maximum; 0.08μH typical 1.0pF maximum; 0.5pF typical		
Voltage Coefficient	< 0.1ppm/V		
Thermal EMF	0.1µV/°C Max; 0.05µV/°C Typical		

**ORDERING INFORMATION "Z" RESISTORS:** 

Please specify Vishay "Z" resistors as follows: (See Imprinting Illustration and Table 1 for further details.)

: <b>Z201</b>	250R00	0.01%	
MODEL NO.	RESISTANCE VALUE	TOLERAN	

RANCE

Resistance Value, in ohms, is expressed by a series of 6 characters, 5 of which represent significant digits while the 6th is a dual purpose letter that designates both the multiplier and the location of the comma or decimal point.

RESISTANCE	LETTER	MULTIPLIER	EXAMPLE
RANGE	DESIGNATOR	FACTOR	
100Ω to <1KΩ	R	x1	100R01 = 100.01Ω
1KΩ to <100KΩ	K	x10³	15K231 =15,231Ω

 ITALY + 39.2.300.11919
FAX: +39.2.300.11999 • JAPAN +81.42.729.0661 FAX: +81.42.729.3400 SINGAPORE +65,788,6668 FAX: +65,788,0988

Example: Z201

 SWEDEN +46.8.594.70590 FAX: +46.8.594.70581 UK +44 191 514 8237 FAX: +44 1953 457 722 • USA +1 610 407-4800 FAX: +1 610 640-9081