

RoHS Compliant



MABACT0074 V1P

2.66:1 Transmission Line Transformer 50-870MHz

Features

- Surface Mount
- 2.66:1 Impedance
- · Excellent amplitude and phase balance
- 260°C Reflow Compatible
- RoHS* Compliant
- RoHS version of MABACT0017
- Available on Tape and Reel. Reel quantity 2000

Description

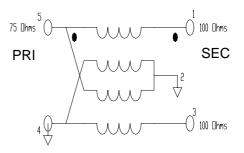
M/A-COM's MABACT0074 is a 4:1 Tx Transformer. This part is characterized in a 2.66:1 impedance environment. This Transformer is provided in a low cost, surface mount package. The windings of the MABACT0074 are welded to the package substrate for improved reliability and reduced lead content. Ideally suited for high volume CATV and Satellite



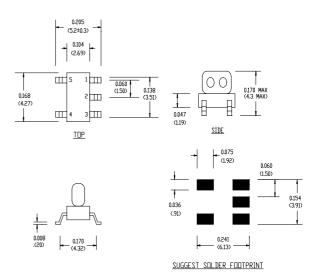
Pin Configuration

Pin No.	Function		
1	Output 1: (Secondary dot)		
2	Ground, Centre Tap		
3	Output 2: (Secondary)		
4	Ground (Primary)		
5	Input (Primary dot)		

Schematic



Case Style: SM-152



Dimensions in inches [mm] Tolerance: .xx ± .02, .xxx ± .010

Ordering Information

Part Number	Package		
MABACT0074TR	2000 piece reel		
MABA-007970-CT74TB	Customer Test Board		

Note: Reference Application Note M513 for reel size information.

* Restrictions on Hazardous Substances, European Union Directive 2002/95/EC.

M/A-COM Inc. and its affiliates reserve the right to make changes to the product(s) or information contained herein without notice. M/A-COM makes no warranty, representation or guarantee regarding the suitability of its products for any particular purpose, nor does M/A-COM assume any liability whatsoever arising out of the use or application of any product(s) or information.

- North America Tel: 800.366.2266 / Fax: 978.366.2266
- Europe Tel: 44.1908.574.200 / Fax: 44.1908.574.300
- Asia/Pacific Tel: 81.44.844.8296 / Fax: 81.44.844.8298

Visit www.macom.com for additional data sheets and product information.



RoHS Compliant



2.66:1 Transmission Line Transformer 50-870MHz

MABACT0074 V1P

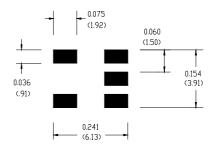
Electrical Specifications: $T_A = 25$ °C, $Z_0 = 75\Omega$

Parameter	Test Conditions	Units	Min	Тур	Max
Insertion Loss (Below the ref Level)	50 - 150 MHz	dB	-	-	2.2
	150 - 650 MHz	dB	-	-	1.5
	650 - 870 MHz	dB	-	-	2.0
Amplitude Unbalance (Nominal 0dB)	50 - 250 MHz	dB	-	± 0.1	± 0.2
	250 - 650 MHz	dB	-	± 0.2	± 0.4
	650 - 870 MHz	dB	-	± 0.3	± 0.6
Phase Unbalance (Nominal 180º)	50 - 150 MHz	0	-	±2	±5
	150 - 450 MHz	0	-	±5	±10
	450 - 870 MHz	0	-	±8	±15
Input Return Loss	50 - 870 MHz	dB	-	10	8

Absolute Maximum Ratings ^{1,2}

Parameter	Absolute Maximum		
Max Input Power	1 W		
Internal Load Dissipation	0.125 W		
Operating Temperature	-40°C to +85°C		
Storage Temperature	-40°C to +100°C		

Recommended PCB Configuration



SUGGEST SOLDER FOOTPRINT

- Exceeding any one or combination of these limits may cause permanent damage to this device.
- M/A-COM does not recommend sustained operation near these survivability limits.

[•] North America Tel: 800.366.2266 / Fax: 978.366.2266

[•] Europe Tel: 44.1908.574.200 / Fax: 44.1908.574.300

Asia/Pacific Tel: 81.44.844.8296 / Fax: 81.44.844.8298



RoHS Compliant

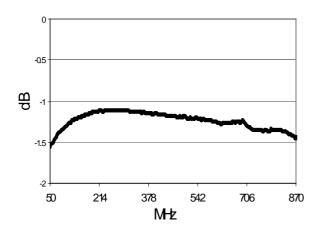


MABACT0074 V1P

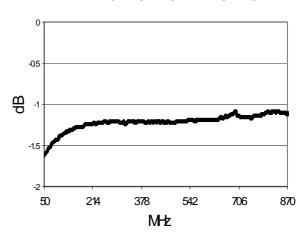
2.66:1 Transmission Line Transformer 50-870MHz

Typical Performance Curves: $T_A = 25^{\circ}C$, $Z_0 = 75\Omega$

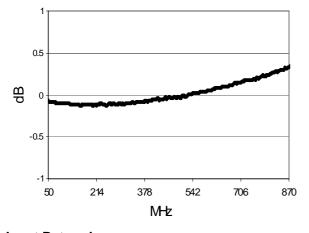
Insertion Loss 1 (Through pin 5 to pin 1)



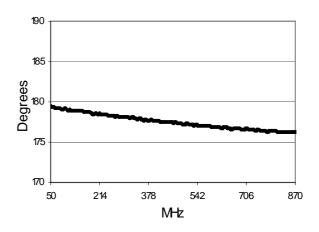
Insertion Loss 2 (Coupled pin 5 to pin 3)



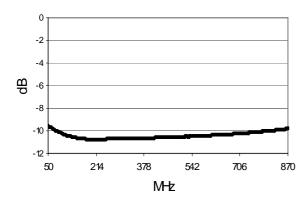
Amplitude Unbalance



Phase Balance



Input Return Loss



North America Tel: 800.366.2266 / Fax: 978.366.2266
Europe Tel: 44.1908.574.200 / Fax: 44.1908.574.300

[•] Asia/Pacific Tel: 81.44.844.8296 / Fax: 81.44.844.8298

³