



MAAPSS0071 V2

DECT Power Amplifier 1880 - 1930 MHz

Features

- Ideal for DECT Applications
- Saturated Output Power: +26 dBm Typical
- Power Gain: 26 dB Typical
- Low Current: 400 mA at P_{SAT}
- Ramp Power Control
- Micro-Amp Shutdown
- Operates from 1.5 V to 4.0 V
- Lead-Free 3 mm 12-Lead PQFN Package
- 100% Matte Tin Plating over Copper
- Halogen-Free "Green" Mold Compound
- RoHS* Compliant 260°C Reflow Compatible

Description

The MAAPSS0071 is a three stage power amplifier designed for Cordless Telephone applications. This power amplifier is mounted in a standard outline, lead-free 3 mm 12-lead PQFN plastic package. The MAAPSS0071 features an integrated power enable control pin.

Ordering Information

Part Number	Package
MAAPSS0071	Bulk Packaging
MAAPSS0071TR-3000	3000 piece reel
MAAPSS0071SMB	Sample Test Board (Includes 5 Samples)

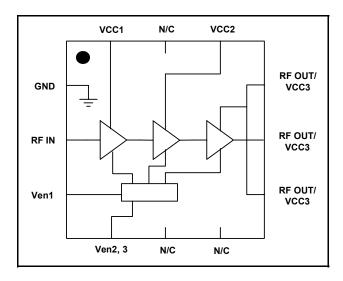
Note: Reference Application Note M513 for reel size information.

Absolute Maximum Ratings 1,2

Parameter	Absolute Maximum
Input Power	+ 5 dBm
Operating Supply Voltage	+4.0 Volts
Operating Control Voltage	+3.0 Volts
Operating Temperature	-20°C to +85°C
Channel Temperature	+150°C
Storage Temperature	-40°C to +150°C

- Exceeding any one or combination of these limits may cause permanent damage to this device.
- 2. M/A-COM does not recommend sustained operation near these survivability limits.

Functional Schematic



Pin Configuration

PIN No.	PIN Name	Description
1	GND	Ground
2	RF _{IN}	RF Input
3	V _{EN1}	Power Enable
4	V _{EN2,3}	Power Enable
5	N/C	No Connection
6	N/C	No Connection
7	RF _{OUT} / V _{CC3}	RF Output, 3rd Stage Supply
8	RF _{OUT} / V _{CC3}	RF Output, 3rd Stage Supply
9	RF _{OUT} / V _{CC3}	RF Output, 3rd Stage Supply
10	V _{CC2}	2nd Stage Supply
11	N/C	No Connection
12	V _{CC1}	1st Stage Supply
Pad ³	GND	RF & DC Ground

The exposed pad centered on the package bottom must be connected to RF and DC ground.

^{*} Restrictions on Hazardous Substances, European Union Directive 2002/95/EC.

[•] North America Tel: 800.366.2266 / Fax: 978.366.2266

[•] Europe Tel: 44.1908.574.200 / Fax: 44.1908.574.300

Asia/Pacific Tel: 81.44.844.8296 / Fax: 81.44.844.8298





MAAPSS0071 V2

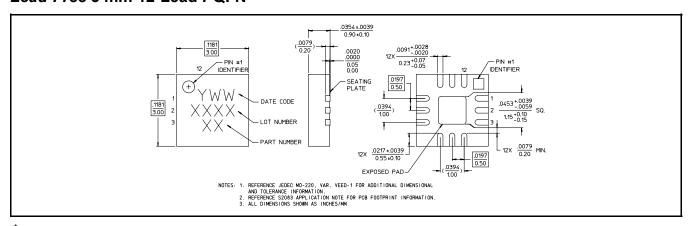
DECT Power Amplifier 1880 - 1930 MHz

Electrical Specifications:

Frequency = 1905 MHz, P_{IN} = -2 to 2 dBm, V_{CC} = 2.4 V, V_{EN} = 2.5 V, T_A = 25 °C, Z_0 = 50 Ω

Parameter	Test Conditions	Units	Min.	Тур.	Max
Input Return Loss	_	dB	_	15	_
Output Power	_	dBm	24	26	27
Power Flatness	2.0 < V _{CC} < 3.0 V	dB	_	3	_
PAE	_	%	_	45	_
Current	_	mA	_	400	500
Current, Off	V _{EN} = 0 V	μΑ	_	3	10
Pdiss	P _{OUT} = 26.0 dBm	W	_	0.5	_
Control Pins	V _{EN,} Low V _{EN,} High Current	V V mA	0 2.0 —	 2.0	0.5 2.5 4.0
Harmonics	2f 3f	dBc dBc	_	-35 -40	_
Forward Isolation	V _{EN} = 0 V	dB	_	39	_
Duty Cycle		%	_	_	100
Turn on/off time	Ton: RF burst to NTP-1 Toff: NTP-1 to off	μS μS	_	3 2	_
Stability	+1.5V < V_{CC} < +3.5 V, P_{IN} = -2 to 2 dBm, VSWR < 6:1 -20°C < T_{C} < +70°C, RBW = 3 MHz max hold		All spurs < -60 dBc		

Lead-Free 3 mm 12-Lead PQFN[†]



[†] Reference Application Note M538 for lead-free solder reflow recommendations.

Operating the MAAPSS0071

The MAAPSS0071 can be damaged by electrostatic discharge (ESD). Use proper ESD control techniques when handling this device. To operate the MAAPSS0071, turn on the $V_{\rm CC}$ before $V_{\rm EN}$ for power on and turn off $V_{\rm CC}$ after $V_{\rm EN}$ for shutdown.

[•] North America Tel: 800.366.2266 / Fax: 978.366.2266

[•] Europe Tel: 44.1908.574.200 / Fax: 44.1908.574.300

Asia/Pacific Tel: 81.44.844.8296 / Fax: 81.44.844.8298

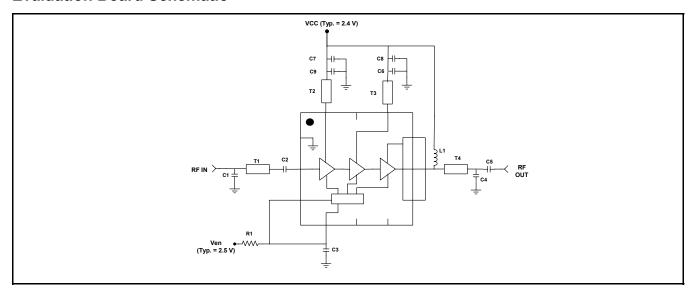




MAAPSS0071

DECT Power Amplifier 1880 - 1930 MHz

Evaluation Board Schematic



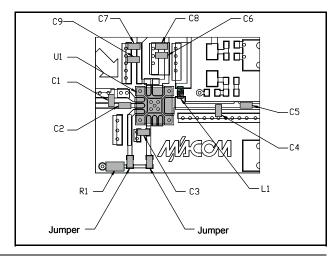
MAAPSS0071 External Parts List

Designator	Value	Footprint	Manufacturer	Part ID
C1	1 pF	0402	Murata	GRM1555C1H1R0CZ01B
C2, C4	3 pF	0402	Murata	GRM1555C1H3R0CZ01B
C3	22 nF	0402	Murata	GRM155R71C223KA01B
C5, C6	47 pF	0402	Murata	GRM1555C1H470JZ01B
C7, C8	100 nF	0402	Murata	GRM155F51C104ZA01B
C9	4 pF	0402	Murata	GRM155C1H4R0CZ01B
R1	475 Ohm	0402	Panasonic	ERJ-3EKF4750V
L1	10 nH	0402	Coilcraft	0402CS-10NXJB

Transmission Line Dimensions, 0.20 mm thick FR4

Designator	Length (mm) 4	Width (mm)
T1 ⁵	2.16	0.37
T2	2.54	0.37
ТЗ	3.05	0.37
T4	3.94	0.37

- 4. From package edge to center of component.
- 5. T1 is measured from package edge (not C2) to the center of C1.



- M/A-COM Inc. and its affiliates reserve the right to make changes to the product(s) or information contained herein without notice. M/A-COM makes
- no warranty, representation or guarantee regarding the suitability of its products for any particular purpose, nor does M/A-COM assume any liability whatsoever arising out of the use or application of any product(s) or
- North America Tel: 800.366.2266 / Fax: 978.366.2266
- Europe Tel: 44.1908.574.200 / Fax: 44.1908.574.300
- Asia/Pacific Tel: 81.44.844.8296 / Fax: 81.44.844.8298

information.



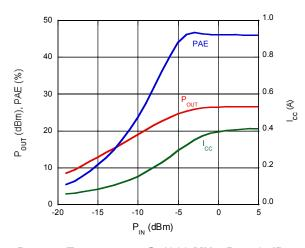


MAAPSS0071

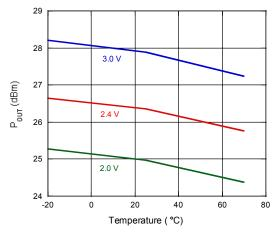
DECT Power Amplifier 1880 - 1930 MHz

Typical Characteristics (Using the supplied sample board BOM)

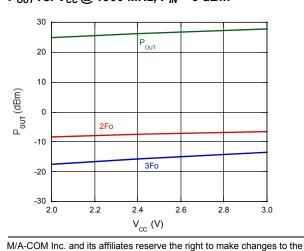
P_{OUT}, PAE, I_{CC} vs. P_{IN} @ 2.4 V, 1900 MHz



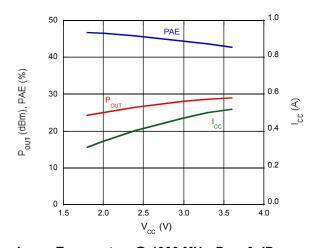
 P_{OUT} vs. Temperature @ 1900 MHz, P_{IN} = 0 dBm



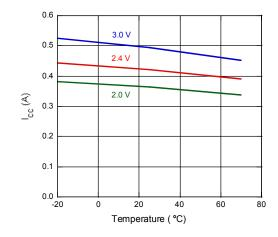
 P_{OUT} vs. V_{CC} @ 1900 MHz, P_{IN} = 0 dBm



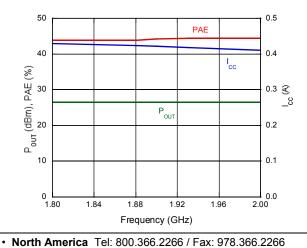
 P_{OUT} , PAE, I_{CC} vs. V_{CC} @ 1900 MHz, P_{IN} = 0 dBm



 I_{CC} vs. Temperature @ 1900 MHz, P_{IN} = 0 dBm



 P_{OUT} , PAE, I_{CC} vs. Frequency @ V_{CC} = 2.4 V, P_{IN} = 0 dBm



- - Asia/Pacific Tel: 81.44.844.8296 / Fax: 81.44.844.8298
 - Europe Tel: 44.1908.574.200 / Fax: 44.1908.574.300

information.



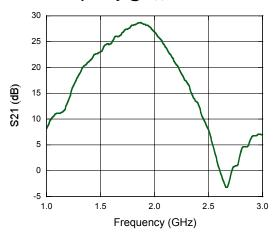


MAAPSS0071 V2

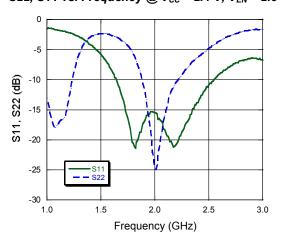
DECT Power Amplifier 1880 - 1930 MHz

Typical Characteristics (Using the supplied sample board BOM)

S21 vs. Frequency @ V_{CC} = 2.4 V, V_{EN} = 2.5 V



S22, S11 vs. Frequency @ $V_{CC} = 2.4 \text{ V}$, $V_{EN} = 2.5 \text{ V}$



- Europe Tel: 44.1908.574.200 / Fax: 44.1908.574.300
- Asia/Pacific Tel: 81.44.844.8296 / Fax: 81.44.844.8298