# Thick film thermal printhead (with thermal historical control)

# **KD2006-DC70A**

DC70 series has our own internally developed heat-history control function.

This product is best suited for applications which require 24 hours operation like factory production lines.

#### Applications

High speed label printer High speed bar code printer

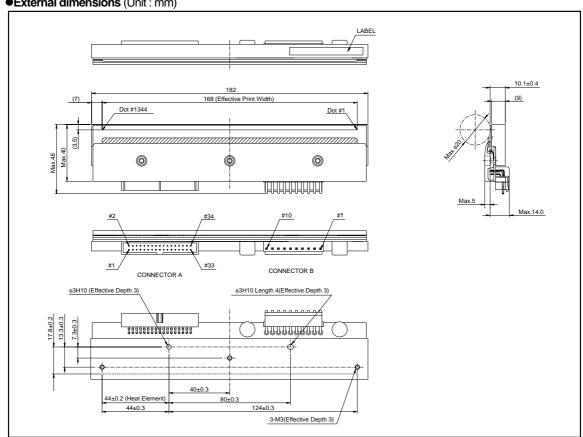
High speed ticket printer

Various high speed terminal printers

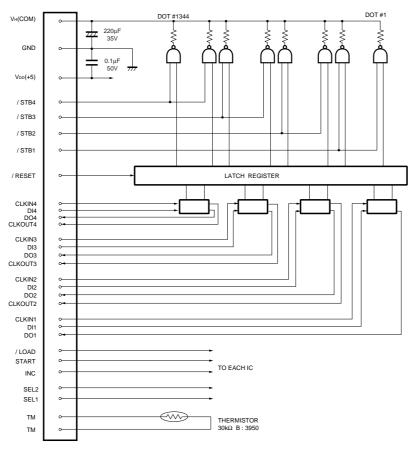
#### ● Features

- 1) Newly developed thick-film fast response thermal element and driver LSI with the function of thermal history control which is added the future history control are employed for this series. It is possible to print with super high speed of 10 inches/s or 250 mm/s.
- 2) 150km life realized by attributing durable new protection film.
- 3) New partial glaze construction makes it compatible with the thermal transfer application.

### ●External dimensions (Unit: mm)



#### ●Equivalent circuit



DI No.	DOT No.		
DI4	1344 to 961		
DI3	960 to 705		
DI2	704 to 321		
DI1	320 to 1		

/ STB No.	DOT No.		
/ STB4	1344 to 961		
/ STB3	960 to 705		
/ STB2	704 to 321		
/ STB1	320 to 1		

CLK No.	DOT No.		
CLKIN4	1344 to 961		
CLKIN3	960 to 705		
CLKIN2	704 to 321		
CLKIN1	320 to 1		

Fig.1

# ●Pin assignments

#### CONNECTOR A

No.	Circuit	No.	Circuit	
1	V <sub>DD</sub>	18	/ LOAD	
2	V <sub>DD</sub>	19	/ RESET	
3	NC	20	START	
4	NC	21	TM	
5	SEL2	22	TM	
6	6 SEL1		DI2	
7	CLKIN4 (CP)	24	DO2	
8	CLKOUT4	25	DI1	
9	CLKIN3	26	DO1	
10	CLKOUT3	27	/ STB2	
11	DI4	28	/ STB1	
12	DO4	29	CLKIN2	
13	13 DI3		CLKOUT2	
14	DO3 31 CLKIN		CLKIN1	
15	/ STB4 32		NC	
16	16 / STB3		NC	
17	INC	34	NC	

# CONNECTOR B

No.	Circuit	
1	V <sub>H</sub> (COM)	
2	V <sub>H</sub> (COM)	
3	V <sub>H</sub> (COM)	
4	VH (COM)	
5	V <sub>H</sub> (COM)	
6	GND	
7	GND	
8	GND	
9	GND	
10	GND	

## ● Characteristics

Parameter		Typical	Unit
Effective printing width		168	mm
Dot pitch		0.125	mm
Total dot number		1344	dots
Average resistance value	Rave	650	Ω
Applied voltage	Vн	24	V
Applied power	Po	0.75	W/dot
Print cycle	SLT	0.49	ms
Maximum number of dots energized simultaneously	_	1344	dots
Maximum clock frequency	_	8	MHz
Maximum roller diameter	_	ф20.0	mm
Running life / pulse life	_	150/(1×10 <sup>8</sup> )	km/pulses
Operating temperature	_	5 to 45	°C

## ●Data sheets

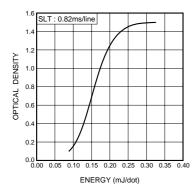


Fig.2 Representative density curve

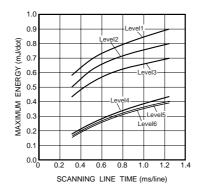


Fig.3 Maximum energy curve

#### Notes

- No technical content pages of this document may be reproduced in any form or transmitted by any
  means without prior permission of ROHM CO.,LTD.
- The contents described herein are subject to change without notice. The specifications for the
  product described in this document are for reference only. Upon actual use, therefore, please request
  that specifications to be separately delivered.
- Application circuit diagrams and circuit constants contained herein are shown as examples of standard
  use and operation. Please pay careful attention to the peripheral conditions when designing circuits
  and deciding upon circuit constants in the set.
- Any data, including, but not limited to application circuit diagrams information, described herein are intended only as illustrations of such devices and not as the specifications for such devices. ROHM CO.,LTD. disclaims any warranty that any use of such devices shall be free from infringement of any third party's intellectual property rights or other proprietary rights, and further, assumes no liability of whatsoever nature in the event of any such infringement, or arising from or connected with or related to the use of such devices.
- Upon the sale of any such devices, other than for buyer's right to use such devices itself, resell or
  otherwise dispose of the same, no express or implied right or license to practice or commercially
  exploit any intellectual property rights or other proprietary rights owned or controlled by
- ROHM CO., LTD. is granted to any such buyer.
- Products listed in this document are no antiradiation design.

The products listed in this document are designed to be used with ordinary electronic equipment or devices (such as audio visual equipment, office-automation equipment, communications devices, electrical appliances and electronic toys).

Should you intend to use these products with equipment or devices which require an extremely high level of reliability and the malfunction of with would directly endanger human life (such as medical instruments, transportation equipment, aerospace machinery, nuclear-reactor controllers, fuel controllers and other safety devices), please be sure to consult with our sales representative in advance.

#### About Export Control Order in Japan

Products described herein are the objects of controlled goods in Annex 1 (Item 16) of Export Trade Control Order in Japan.

In case of export from Japan, please confirm if it applies to "objective" criteria or an "informed" (by MITI clause) on the basis of "catch all controls for Non-Proliferation of Weapons of Mass Destruction.

