# **TOSHIBA**

TOSHIBA Photocoupler Photorelay

# TLP4206G

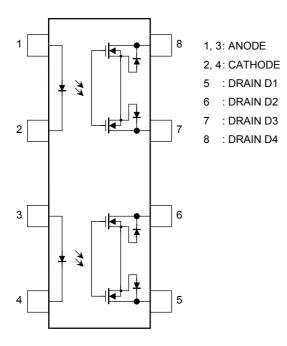
PBX Telecommunication Modem · FAX Cards, Modems In PC Measurement Instrumentation

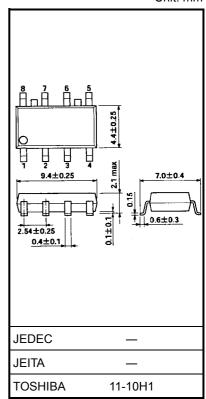
The TOSHIBA TLP4206G consists of an aluminum gallium arsenide infrared emitting diode optically coupled to a photo-MOSFET in a SOP, which is suitable for surface mount assembly.

The TLP4206GA is a 2-Form-A switch, which is suitable for replacement of mechanical relays in many applications.

- 8 pin SOP (2.54SOP8): 2.1 mm high, 2.54 mm pitch
- 2-form-B
- Peak off-state voltage: 350 V (min)
- Trigger LED current: 3 mA (max)
- On-state current: 120 mA (max)
- On-state resistance:  $25 \Omega$  (max)
- Isolation voltage: 1500 Vrms (min)

### Pin Configuration (top view)





Weight: 0.2 g (typ.)

Unit: mm

## Maximum Ratings (Ta = 25°C)

	Characteristics	Symbol	Rating	Unit
LED	Forward current	١ <sub>F</sub>	50	mA
	Forward current derating (Ta $\ge$ 25°C)	∆I <sub>F</sub> /°C	-0.5	mA/°C
	Peak forward current (100 μs pulse, 100 pps)	I <sub>FP</sub>	1	А
	Reverse voltage	V <sub>R</sub>	5	V
	Junction temperature	Tj	125	°C
Detector	Off-state output terminal voltage	V <sub>OFF</sub>	350	V
	On-state current	I <sub>ON</sub>	120	mA
	On-state current derating (Ta ≧ 25°C)	∆l <sub>ON</sub> /°C	-1.2	mA/°C
	Junction temperature	Tj	125	°C
Operating temperature range		T <sub>opr</sub>	-40 to 85	°C
Storage temperature range		T <sub>stg</sub>	-55 to 125	°C
Lead soldering temperature (10 s)		T <sub>sol</sub>	260	°C
Isolation voltage (AC, 1 min, R.H. $\leq$ 60%) (Note 1)		BVS	1500	Vrms

Note 1: Device considered a two-terminal device: LED side pins shorted together, and DETECTOR side pins shorted together.

#### **Recommended Operating Conditions**

Characteristics	Symbol	Min	Тур.	Max	Unit
Supply voltage	V <sub>DD</sub>	_	_	280	V
Forward current	١ <sub>F</sub>	5	_	25	mA
On-state current	I <sub>ON</sub>	_	_	120	mA
Operating temperature	T <sub>opr</sub>	-20		65	°C

### Individual Electrical Characteristics (Ta = 25°C)

Characteristics		Symbol	Test Condition	Min	Тур.	Max	Unit
LED	Forward voltage	VF	I <sub>F</sub> = 10 mA	1.0	1.15	1.3	V
	Reverse current	Ι <sub>R</sub>	$V_R = 5 V$		_	10	μA
	Capacitance	CT	V = 0, f = 1 MHz	_	30	_	pF
Detec- tor	Off-state current	I <sub>OFF</sub>	$V_{OFF} = 350 \text{ V}, \text{ I}_F = 5 \text{ mA}$		_	1	μA
	Capacitance	C <sub>OFF</sub>	V = 0, f = 1 MHz, I <sub>F</sub> = 5 mA		65	_	pF

## **Coupled Electrical Characteristics (Ta = 25°C)**

Characteristics	Symbol	Test Condition	Min	Тур.	Max	Unit
Trigger LED current	I <sub>FC</sub>	$I_{OFF} = 10 \ \mu A$	_	1	3	mA
Return LED current	I <sub>FT</sub>	I <sub>ON</sub> = 120 mA	0.1	_	_	mA
On-state resistance	R <sub>ON</sub>	I <sub>ON</sub> = 120 mA	_	15	25	Ω

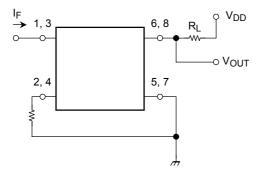
Isolation Characteristics (Ta = 25°C)

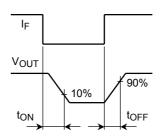
Characteristics	Symbol	Test Condition	Min	Тур.	Max	Unit
Capacitance input to output	CS	$V_S = 0, f = 1 MHz$	—	0.8	_	pF
Isolation resistance	R <sub>S</sub>	$V_S = 500 \text{ V}, \text{ R.H.} \leq 60\%$	$5\times 10^{10}$	10 <sup>14</sup>	_	Ω
		AC, 1 min	1500	_	_	Vrms
Isolation voltage	BVS	AC, 1 s, in oil	—	3000	_	VIIIIS
		DC, 1 min, in oil	—	3000	_	Vdc

## Switching Characteristics (Ta = 25°C)

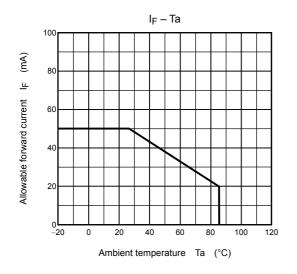
Characteristics	Symbol	Test Condition	Min	Тур.	Max	Unit
Turn-on time	t <sub>ON</sub>	$R_L = 200 \Omega$ (Note 2)			1	ms
Turn-off time	tOFF	$V_{DD} = 20 \text{ V}, \text{ I}_F = 5 \text{ mA}$		_	3	ms

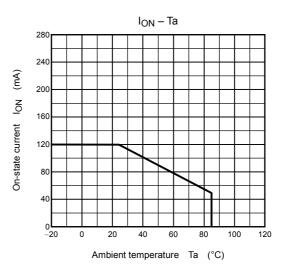
Note 2: Switching time test circuit

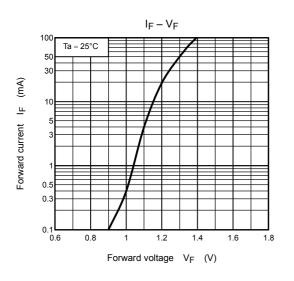


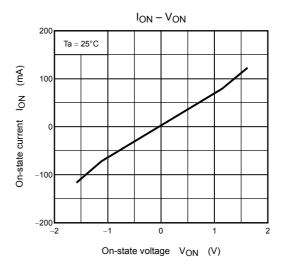


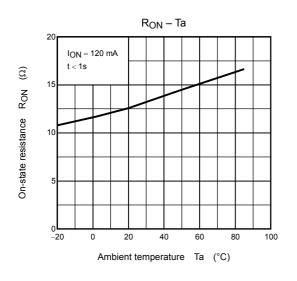
# **TOSHIBA**

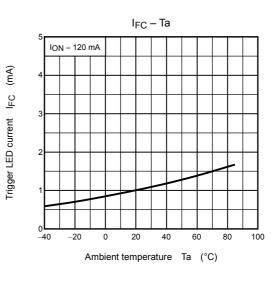




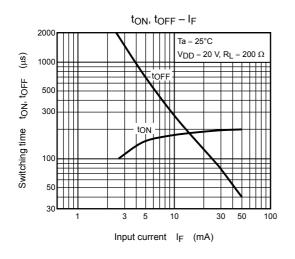


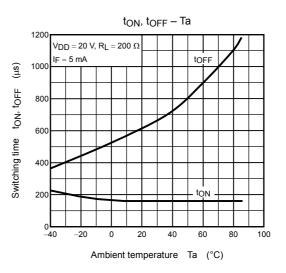


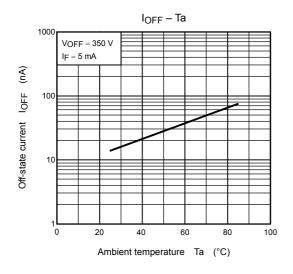




# **TOSHIBA**







#### **RESTRICTIONS ON PRODUCT USE**

000707EBC

- TOSHIBA is continually working to improve the quality and reliability of its products. Nevertheless, semiconductor devices in general can malfunction or fail due to their inherent electrical sensitivity and vulnerability to physical stress. It is the responsibility of the buyer, when utilizing TOSHIBA products, to comply with the standards of safety in making a safe design for the entire system, and to avoid situations in which a malfunction or failure of such TOSHIBA products could cause loss of human life, bodily injury or damage to property.
  In developing your designs, please ensure that TOSHIBA products are used within specified operating ranges as set forth in the most recent TOSHIBA products specifications. Also, please keep in mind the precautions and conditions set forth in the "Handling Guide for Semiconductor Devices," or "TOSHIBA Semiconductor Reliability Handbook" etc..
- The TOSHIBA products listed in this document are intended for usage in general electronics applications (computer, personal equipment, office equipment, measuring equipment, industrial robotics, domestic appliances, etc.). These TOSHIBA products are neither intended nor warranted for usage in equipment that requires extraordinarily high quality and/or reliability or a malfunction or failure of which may cause loss of human life or bodily injury ("Unintended Usage"). Unintended Usage include atomic energy control instruments, airplane or spaceship instruments, transportation instruments, traffic signal instruments, combustion control instruments, medical instruments, all types of safety devices, etc.. Unintended Usage of TOSHIBA products listed in this document shall be made at the customer's own risk.
- Gallium arsenide (GaAs) is a substance used in the products described in this document. GaAs dust and fumes are toxic. Do not break, cut or pulverize the product, or use chemicals to dissolve them. When disposing of the products, follow the appropriate regulations. Do not dispose of the products with other industrial waste or with domestic garbage.
- The products described in this document are subject to the foreign exchange and foreign trade laws.
- The information contained herein is presented only as a guide for the applications of our products. No responsibility is assumed by TOSHIBA CORPORATION for any infringements of intellectual property or other rights of the third parties which may result from its use. No license is granted by implication or otherwise under any intellectual property or other rights of TOSHIBA CORPORATION or others.
- The information contained herein is subject to change without notice.