



MAAMSS0042 **V2**

Broadband CATV Amplifier 50 - 1000 MHz

Features

- 75 Ω Input / Output Match
- -70 dBc CTB
- 3.0 dB Noise Figure
- 15 dB Gain
- Lead-Free SOT-89 Package
- 100% Matte Tin Plating over Copper
- Halogen-Free "Green" Mold Compound
- RoHS* Compliant and 260°C Reflow Compatible

Description

M/A-COM's MAAMSS0042 CATV amplifier is a GaAs MMIC which exhibits low distortion in a lead-free miniature surface mount plastic package. The MAAMSS0042 employs a monolithic single stage design featuring a convenient 75 Ω input/ output impedance that minimizes the number of external components required.

The MAAMSS0042 provides low noise and high linearity. It is ideally suited for set top boxes, home gateways, FTTX, Drop Amplifiers, and other broadband internet based appliances.

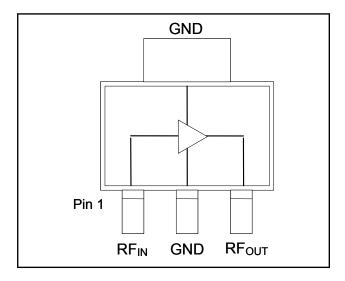
The MAAMSS0042 is fabricated using M/A-COM's PHEMT process to realize low noise and low distortion. The process features full passivation for robust performance and reliability.

Ordering Information¹

Part Number	Package
MAAMSS0042	Bulk Packaging
MAAMSS0042TR	1000 piece reel
MAAMSS0042TR-3000	3000 piece reel
MAAMSS0042SMB	Sample Test Board (Includes 5 Samples)

1. Reference Application Note M513 for reel size information.

Functional Schematic



Pin Configuration

Pin No.	Pin Name	Description	
1	RF _{IN}	RF Input	
2	GND	Ground	
3	RF _{OUT}	RF Output / Drain Supply	

Absolute Maximum Ratings ^{2,3}

Parameter	Absolute Maximum
RF Input Power	10 dBm
Voltage	10.0 volts
Operating Temperature	-20 °C to +85 °C
Storage Temperature	-65 °C to +150 °C

- 2. Exceeding any one or combination of these limits may cause permanent damage to this device.
- 3. M/A-COM does not recommend sustained operation near these survivability limits.

whatsoever arising out of the use or application of any product(s) or

information.

^{*} Restrictions on Hazardous Substances, European Union Directive 2002/95/EC.

Asia/Pacific Tel: 81.44.844.8296 / Fax: 81.44.844.8298





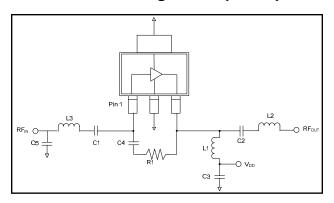
MAAMSS0042 V2

Broadband CATV Amplifier 50 - 1000 MHz

Electrical Specifications: $T_A = 25^{\circ}C$, Freq: 50 - 1000 MHz, $V_{DD} = 5$ Volts, $Z_0 = 75 \Omega$

Parameter	Test Conditions	Units	Min.	Тур.	Max.
Gain		dB	13.8	15	16.0
Gain Flatness		dB	_	0.8	1.2
Noise Figure		dB	_	3.0	4.0
Input Return Loss		dB	_	20	_
Output Return Loss		dB	_	18	_
Output IP3	6 MHz Spacing, -10 dBm output per tone	dBm	_	38	_
Composite Triple Beat, CTB	132 channels, +30 dBmV / channel at the output.	dBc	_	-70	_
Composite Second Order, CSO	132 channels, +30 dBmV / channel at the output.	dBc	_	-70	_
P1dB		dBm	_	21	_
I _{DD}	5 Volts	mA	_	110	130

Schematic Including Off-Chip Components

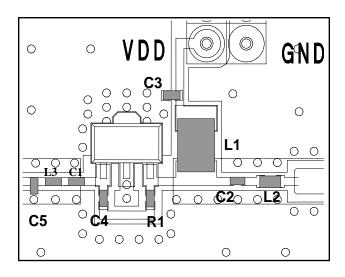


Off-Chip Component Values

Component	Value	Package
C1,C2,C3,C4	0.01 μF	0402
C5	0.8 pF	0402
L1 ⁴	1 μH	1210
L2	4.7 nH	0402
L3	6.8 nH	0402
R1	523 Ω	0402

4. L1 supplied from EPCOS, part number B82422A11022k100

Recommended Board Layout



²

[•] **Europe** Tel: 44.1908.574.200 / Fax: 44.1908.574.300

Asia/Pacific Tel: 81.44.844.8296 / Fax: 81.44.844.8298



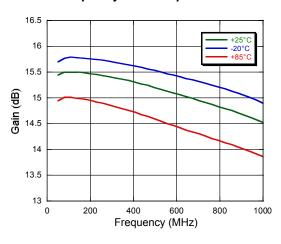


MAAMSS0042 V2

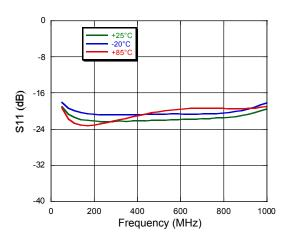
Broadband CATV Amplifier 50 - 1000 MHz

Typical Performance Curves

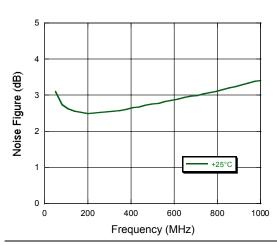
Gain vs. Frequency over Temperature to 1 GHz



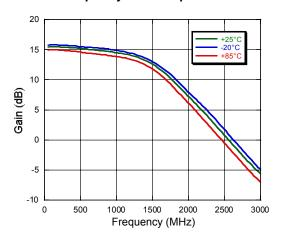
Input Return Loss vs. Frequency over Temperature



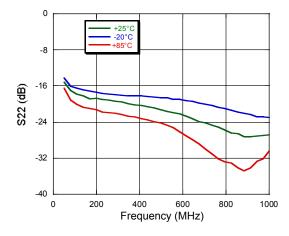
Noise Figure vs. Frequency



Gain vs. Frequency over Temperature to 3 GHz



Output Return Loss vs. Frequency over Temperature



[•] North America Tel: 800.366.2266 / Fax: 978.366.2266

[•] Europe Tel: 44.1908.574.200 / Fax: 44.1908.574.300

Asia/Pacific Tel: 81.44.844.8296 / Fax: 81.44.844.8298

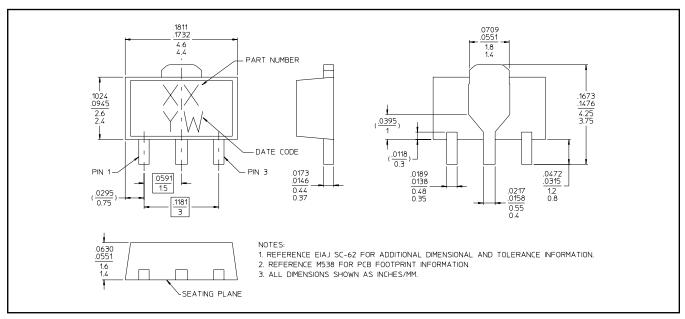




MAAMSS0042 V2

Broadband CATV Amplifier 50 - 1000 MHz

Lead Free SOT-89 Plastic Package



[†] Reference Application Note M538 for lead-free solder reflow recommendations.

[•] Europe Tel: 44.1908.574.200 / Fax: 44.1908.574.300

Asia/Pacific Tel: 81.44.844.8296 / Fax: 81.44.844.8298