

Continental Device India Limited

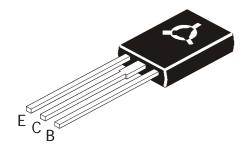
An ISO/TS 16949, ISO 9001 and ISO 14001 Certified Company



CD81



NPN SILICON POWER TRANSISTOR



TO126 Plastic Package

For High Current Driver Applications

ABSOLUTE MAXIMUM RATINGS (T_a=25°C)

DESCRIPTION	SYMBOL	VALUE	UNITS
Collector Base Voltage	V _{CBO}	30	V
Collector Emitter Voltage	V _{CEO}	10	V
Emitter Base Voltage	V _{EBO}	6.0	V
Collector Current	I _C	3.0	А
Collector Current (Pulse)	I _{CP}	5.0	А
Collector Power Dissipation	P _D	1.0	W
Junction Temperature	T _j	150	°C
Storage Temperature	T _{stg}	- 55 to +150	°C

ELECTRICAL CHARACTERISTICS (T_a=25°C unless specified otherwise)

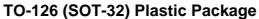
DESCRIPTION	SYMBOL		MIN	TYP	MAX	UNITS
DESCRIPTION	STWIDGE	TEST CONDITION	IVIIIA	HIF	IVIAA	UNITS
Collector Emitter Voltage	V_{CEO}	$I_C=1$ mA, $I_B=0$	10			V
Collector Base Voltage	V_{CBO}	$I_{C}=10\mu A, I_{E}=0$	30			V
Emitter Base Voltage	V_{EBO}	$I_{E}=10\mu A, I_{C}=0$	6.0			V
Collector Cut Off Current	I _{CBO}	$V_{CB} = 20V, I_{E} = 0$			0.1	μΑ
Emitter Cut Off Current	I _{EBO}	$V_{EB}=4V$, $I_C=0$			0.1	μΑ
DC Current Gain	h _{FE}	$I_C = 3A, V_{CE} = 2V$	140			

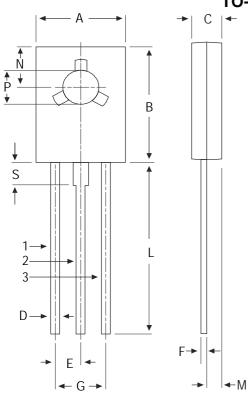
DYNAMIC CHARACTERISTICS

Transition Frequency	f _T	V_{CE} =10V, I_{C} =50mA		200	MHz
Output Capacitance	C _{ob}	V_{CB} =10V, I_E =0, f=1MHz	30		pF

CD81Rev240205E

TO126 Plastic Package





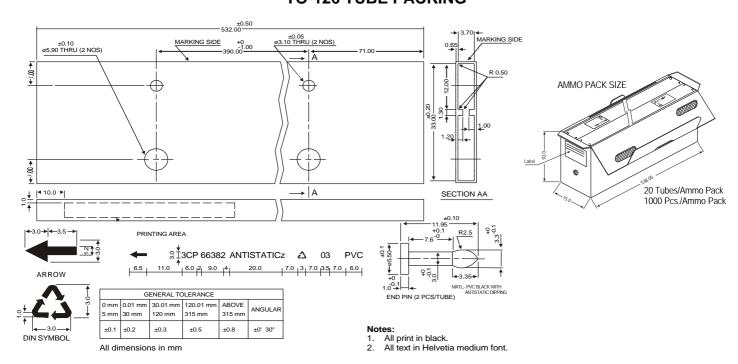
,				
MIN	MAX			
7.4	7.8			
10.5	10.8			
2.4	2.7			
0.7	0.9			
2.25 TYP.				
0.49	0.75			
4.5 TYP.				
15.7 TYP.				
1.27 TYP.				
3.75 TYP.				
3.0	3.2			
2.5 TYP.				
	7.4 10.5 2.4 0.7 2.25 0.49 4.5 T 15.7 1.27 3.75			

Pin Configuration

- 1. Emitter
- 2. Collector
- 3. Base

TO-126 TUBE PACKING

All dimensions in mm.



Packing Detail

PACKAGE	STANDARD PACK		INNER CARTON BOX		OUTER CARTON BOX		
	Details	Net Weight/Qty	Size	Qty	Size	Qty	Gr Wt
TO-126 Bulk	500 pcs/polybag	340 gm/500 pcs	3" x 7.5" x 7.5"	2K	17" x 15" x 13.5"	32K	31 kgs
TO-126 Tube	50 pcs/tube	73 gm/50 pcs	3" x 3.7" x 21.5"	1K	19" x 19" x 19"	10K	15 kgs

CD81Rev240205E

Customer Notes CD81

TO126
Plastic Package

Disclaimer

The product information and the selection guides facilitate selection of the CDIL's Discrete Semiconductor Device(s) best suited for application in your product(s) as per your requirement. It is recommended that you completely review our Data Sheet(s) so as to confirm that the Device(s) meet functionality parameters for your application. The information furnished in the Data Sheet and on the CDIL Web Site/CD are believed to be accurate and reliable. CDIL however, does not assume responsibility for inaccuracies or incomplete information. Furthermore, CDIL does not assume liability whatsoever, arising out of the application or use of any CDIL product; neither does it convey any license under its patent rights nor rights of others. These products are not designed for use in life saving/support appliances or systems. CDIL customers selling these products (either as individual Discrete Semiconductor Devices or incorporated in their end products), in any life saving/support appliances or systems or applications do so at their own risk and CDIL will not be responsible for any damages resulting from such sale(s).

CDIL strives for continuous improvement and reserves the right to change the specifications of its products without prior notice.



CDIL is a registered Trademark of
Continental Device India Limited
C-120 Naraina Industrial Area, New Delhi 110 028, India.
Telephone + 91-11-2579 6150, 5141 1112 Fax + 91-11-2579 5290, 5141 1119
email@cdil.com www.cdilsemi.com