

Spartan-II 2.5V FPGA Family: Introduction and Ordering Information

DS001-1 (v2.4) September 3, 2003

Product Specification

Introduction

The Spartan[™]-II 2.5V Field-Programmable Gate Array family gives users high performance, abundant logic resources, and a rich feature set, all at an exceptionally low price. The six-member family offers densities ranging from 15,000 to 200,000 system gates, as shown in Table 1. System performance is supported up to 200 MHz.

Spartan-II devices deliver more gates, I/Os, and features per dollar than other FPGAs by combining advanced process technology with a streamlined Virtex-based architecture. Features include block RAM (to 56K bits), distributed RAM (to 75,264 bits), 16 selectable I/O standards, and four DLLs. Fast, predictable interconnect means that successive design iterations continue to meet timing requirements.

The Spartan-II family is a superior alternative to mask-programmed ASICs. The FPGA avoids the initial cost, lengthy development cycles, and inherent risk of conventional ASICs. Also, FPGA programmability permits design upgrades in the field with no hardware replacement necessary (impossible with ASICs).

Features

- Second generation ASIC replacement technology
 - Densities as high as 5,292 logic cells with up to 200,000 system gates
 - Streamlined features based on Virtex architecture
 - Unlimited reprogrammability
 - Very low cost

- System level features
 - SelectRAM+™ hierarchical memory:
 - 16 bits/LUT distributed RAM
 - · Configurable 4K bit block RAM
 - Fast interfaces to external RAM
 - Fully PCI compliant
 - Low-power segmented routing architecture
 - Full readback ability for verification/observability
 - Dedicated carry logic for high-speed arithmetic
 - Dedicated multiplier support
 - Cascade chain for wide-input functions
 - Abundant registers/latches with enable, set, reset
 - Four dedicated DLLs for advanced clock control
 - Four primary low-skew global clock distribution nets
 - IEEE 1149.1 compatible boundary scan logic
- Versatile I/O and packaging
 - Low cost packages available in all densities
 - Family footprint compatibility in common packages
 - 16 high-performance interface standards
 - Hot swap Compact PCI friendly
 - Zero hold time simplifies system timing
- Fully supported by powerful Xilinx development system
 - Foundation ISE Series: Fully integrated software
 - Alliance Series: For use with third-party tools
 - Fully automatic mapping, placement, and routing

Table 1: Spartan-II FPGA Family Members

Device	Logic Cells	System Gates (Logic and RAM)	CLB Array (R x C)	Total CLBs	Maximum Available User I/O ⁽¹⁾	Total Distributed RAM Bits	Total Block RAM Bits
XC2S15	432	15,000	8 x 12	96	86	6,144	16K
XC2S30	972	30,000	12 x 18	216	132	13,824	24K
XC2S50	1,728	50,000	16 x 24	384	176	24,576	32K
XC2S100	2,700	100,000	20 x 30	600	196	38,400	40K
XC2S150	3,888	150,000	24 x 36	864	260	55,296	48K
XC2S200	5,292	200,000	28 x 42	1,176	284	75,264	56K

Notes

1. All user I/O counts do not include the four global clock/user input pins. See details in Table 3, page 3.

© 2003 Xilinx, Inc. All rights reserved. All Xilinx trademarks, registered trademarks, patents, and disclaimers are as listed at http://www.xilinx.com/legal.htm.
All other trademarks and registered trademarks are the property of their respective owners. All specifications are subject to change without notice.



General Overview

The Spartan-II family of FPGAs have a regular, flexible, programmable architecture of Configurable Logic Blocks (CLBs), surrounded by a perimeter of programmable Input/Output Blocks (IOBs). There are four Delay-Locked Loops (DLLs), one at each corner of the die. Two columns of block RAM lie on opposite sides of the die, between the CLBs and the IOB columns. These functional elements are interconnected by a powerful hierarchy of versatile routing channels (see Figure 1).

Spartan-II FPGAs are customized by loading configuration data into internal static memory cells. Unlimited reprogramming cycles are possible with this approach. Stored values in these cells determine logic functions and interconnections implemented in the FPGA. Configuration data can be read from an external serial PROM (master serial mode), or written into the FPGA in slave serial, slave parallel, or Boundary Scan modes.

Spartan-II FPGAs are typically used in high-volume applications where the versatility of a fast programmable solution adds benefits. Spartan-II FPGAs are ideal for shortening product development cycles while offering a cost-effective solution for high volume production.

Spartan-II FPGAs achieve high-performance, low-cost operation through advanced architecture and semiconductor technology. Spartan-II devices provide system clock rates up to 200 MHz. Spartan-II FPGAs offer the most cost-effective solution while maintaining leading edge performance. In addition to the conventional benefits of high-volume programmable logic solutions, Spartan-II FPGAs also offer on-chip synchronous single-port and dual-port RAM (block and distributed form), DLL clock drivers, programmable set and reset on all flip-flops, fast carry logic, and many other features.

The Xilinx XC17S00A PROM family is recommended for serial configuration of Spartan-II FPGAs. The In-System Programmable (ISP) XC18V00 PROM family is recommended for parallel or serial configuration.

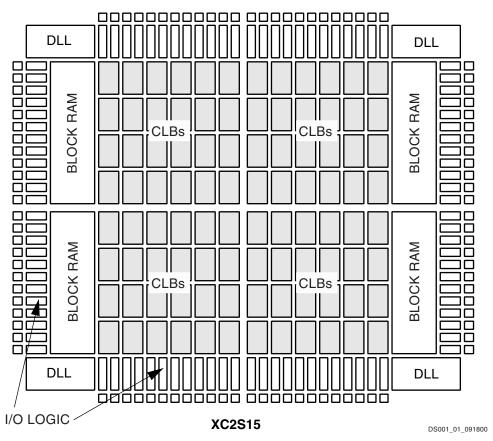


Figure 1: Basic Spartan-II Family FPGA Block Diagram



Spartan-II Product Availability

Table 2 shows the package and speed grades available for Spartan-II family devices. Table 3 shows the maximum user I/Os available on the device and the number of user I/Os available for each device/package combination. The four

global clock pins are usable as additional user I/Os when not used as a global clock pin. These pins are not included in user I/O counts.

Table 2: Spartan-II Package and Speed Grade Availability

	Pins	100	144	144	208	256	456
	Туре	Plastic VQFP	Plastic TQFP	Chip Scale BGA	Plastic PQFP	Fine Pitch BGA	Fine Pitch BGA
Device	Code	VQ100	TQ144	CS144	PQ208	FG256	FG456
XC2S15	-5	C, I	C, I	C, I	-	-	-
	-6	С	С	С	-	-	-
XC2S30	-5	C, I	C, I	C, I	C, I	-	-
	-6	С	С	С	С	-	-
XC2S50	-5	-	C, I	-	C, I	C, I	-
	-6	-	С	-	С	С	-
XC2S100	-5	-	C, I	-	C, I	C, I	C, I
	-6	-	С	-	С	С	С
XC2S150	-5	-	-	-	C, I	C, I	C, I
	-6	-	-	-	С	С	С
XC2S200	-5	-	-	-	C, I	C, I	C, I
	-6	-	-	-	С	С	С

Notes:

Table 3: Spartan-II User I/O Chart(1)

Device	Maximum User I/O	Available User I/O According to Package Type						
		VQ100	TQ144	CS144	PQ208	FG256	FG456	
XC2S15	86	60	86	86	-	-	-	
XC2S30	132	60	92	92	132	-	-	
XC2S50	176	-	92	-	140	176	-	
XC2S100	196	-	92	-	140	176	196	
XC2S150	260	-	-	-	140	176	260	
XC2S200	284	-	-	-	140	176	284	

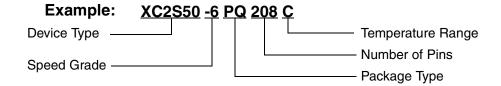
Notes:

1. All user I/O counts do not include the four global clock/user input pins.

^{1.} C = Commercial, $T_J = 0^\circ$ to $+85^\circ C$; I = Industrial, $T_J = -40^\circ C$ to $+100^\circ C$.



Ordering Information



Device Ordering Options

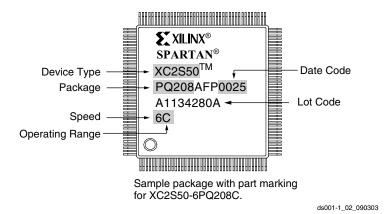
Device	
XC2S15	
XC2S30	
XC2S50	
XC2S100	
XC2S150	
XC2S200	

Speed Grade			
-5	Standard Performance		
-6	Higher Performance		

Number of Pins / Package Type				
VQ100	100-pin Plastic Very Thin QFP			
CS144	144-ball Chip-Scale BGA			
TQ144	144-pin Plastic Thin QFP			
PQ208	208-pin Plastic QFP			
FG256	256-ball Fine Pitch BGA			
FG456	456-ball Fine Pitch BGA			

Temperature Range (T _J)			
C = Commercial	0°C to +85°C		
I = Industrial	-40°C to +100°C		

Device Part Marking



Revision History

Date	Version No.	Description
09/18/00	2.0	Sectioned the Spartan-II Family data sheet into four modules. Added industrial temperature range information.
10/31/00	2.1	Removed Power down feature.
03/05/01	2.2	Added statement on PROMs.
11/01/01	2.3	Updated Product Availability chart. Minor text edits.
09/03/03	2.4	Added device part marking.



The Spartan-II Family Data Sheet

DS001-1, Spartan-II 2.5V FPGA Family: Introduction and Ordering Information (Module 1)

DS001-2, Spartan-II 2.5V FPGA Family: Functional Description (Module 2)

DS001-3, Spartan-II 2.5V FPGA Family: DC and Switching Characteristics (Module 3)

DS001-4, Spartan-II 2.5V FPGA Family: Pinout Tables (Module 4)