



Product Preview

Low Power Voltage Controlled Oscillator

The MC100EL1648 requires an external parallel tank circuit consisting of the inductor (L) and capacitor (C). A varactor diode may be incorporated into the tank circuit to provide a voltage variable input for the oscillator (VCO). This device may also be used in many other applications requiring a fixed frequency clock.

The MC100EL1648 is ideal in applications requiring a local oscillator. Systems include electronic test equipment and digital high–speed telecommunications.

The MC100EL1648 is based on the VCO circuit topology of the MC1648. The MC100EL1648 has been realized utilizing Motorola's MOSAIC III advanced bipolar process technology which results in a design which can operate at a much higher frequency than the MC1648 while utilizing half the current.

The ECL output circuitry of the MC100EL1648 is not a traditional open emitter output structure and instead has an on-chip termination resistor with a nominal value of 500 ohms. This facilitates direct ac-coupling of the output signal into a transmission line. Because of this output configuration, an external pull-down resistor is not required to provide the output with a dc current path. This output is intended to drive one ECL load. If the user needs to fanout the signal, an ECL buffer such as the MC10EL16 Line Receiver/Driver should be used.

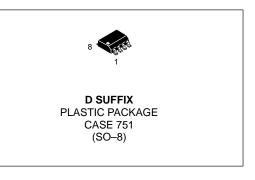
NOTE: The MC100EL1648 is NOT useable as a crystal oscillator.

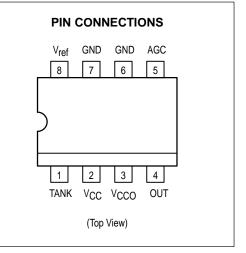
- Typical Operating Frequency Up to 1100 MHz
- Low-Power 20 mA at 5.0 Vdc Power Supply
- 8–Pin SOIC Package
- Phase Noise –90 dBc/Hz at 25 kHz Typical



LOW POWER VOLTAGE CONTROLLED OSCILLATOR

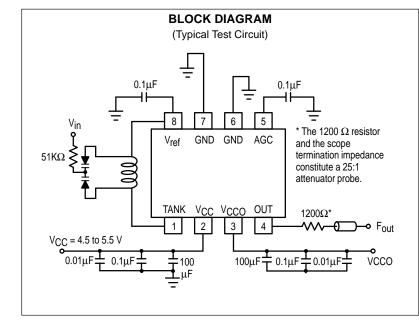
SEMICONDUCTOR TECHNICAL DATA





ORDERING INFORMATION

Device	Operating Temperature Range	Package	
MC100EL1648D	$T_A = -40$ to $85^{\circ}C$	SO–8	



This document contains information on a product under development. Motorola reserves the right to change or discontinue this product without notice.

MC100EL1648

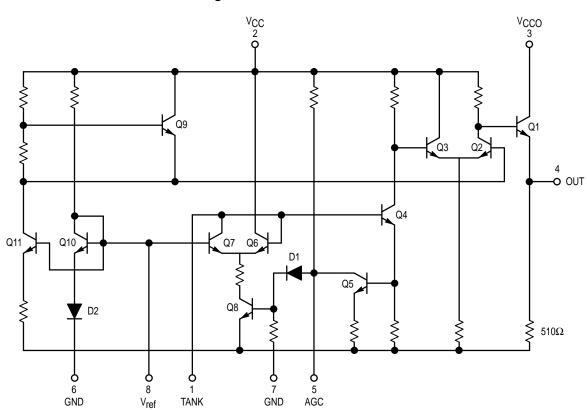
MAXIMUM RATINGS

Parameter	Symbol	Value	Unit
Power Supply Voltage, Pins 2, 3	VCC	-0.5 to 7.0	Vdc
Operating Temperature Range	Τ _Α	-40 to 85	°C
Storage Temperature Range	T _{stg}	-65 to 150	°C

NOTE: ESD data available upon request.

ELECTRICAL CHARACTERISTICS (V_{CC} = 5.0 V; T_A = -40 to 85°C, unless otherwise noted.)

Characteristic		Symbol	Min	Тур	Max	Unit
Supply Current Output Level HIGH (1.0 MΩ Impedance) Output Level LOW (1.0 MΩ Impedance) Output Level LOW (1.0 MΩ Impedance) CSR @ 25 kHz Offset, 1.0 Hz BW CSR @ 1.0 MHz Offset, 1.0 Hz BW SNR (Signal to Noise Ratio from Carrier) SNR (Signal to Noise Ratio from Carrier)		ICC	-	19	25	mA
		VOH	3.95	4.17	4.61	V
		VOL	3.04	3.41	3.60	V
		⊥(f)	-	-90	-	dBc/Hz
		ℒ(f)	-	-120	-	dBc/Hz
		SNR	-	40	-	dB
Frequency Stability	Supply Drift	Fsts	-	3.6	-	KHz/mV
	Thermal Drift	Fstt	-	0.1	-	KHz/°C
Second Harmonic (from Carrier)		H2	-	-25	-	dBc





MC100EL1648

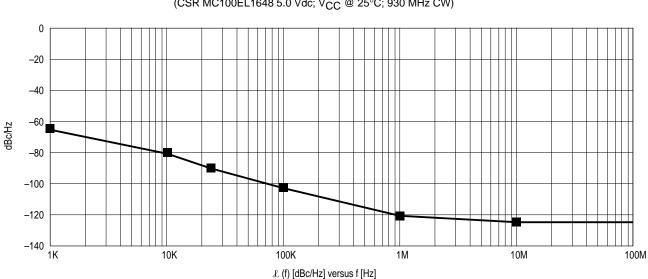


Figure 2. Typical Evaluation Results (CSR MC100EL1648 5.0 Vdc; V_{CC} @ 25°C; 930 MHz CW)

Tank Component Suppliers

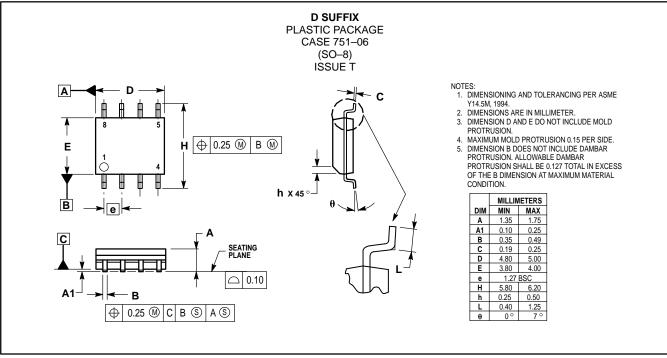
Below are suppliers who manufacture tuning varactors and inductors which can be used to build an external tank circuit. Motorola has used these varactors and inductors for evaluation purposes, however, there are other vendors who manufacture similar products.

Coilcraft Inductors A01T thru A05T Coilcraft–Coilcraft, Inc. 1102 Silver Lake Rd. Gary, Illinois 60013 708–639–6400 Loral Tuning Varactors GC1500 Series Loral 16 Maple Road Chelmsford, Massachusetts 01824 508–256–8101 or 508–256–4113 Alpha Tuning Diodes DVH6730 Series Alpha Semiconductor Devices Division 20 Sylvan Road Woburn, MA 01801 617–935–5150

* At 1.1 GHz, use a Coilcraft A0IT Springair coil at 2.5 nH and a Loral Varactor 3.0 to 8.0 pF at VIN = 1.0 to 5.0 V.

MC100EL1648

OUTLINE DIMENSIONS



Motorola reserves the right to make changes without further notice to any products herein. Motorola makes no warranty, representation or guarantee regarding the suitability of its products for any particular purpose, nor does Motorola assume any liability arising out of the application or use of any product or circuit, and specifically disclaims any and all liability, including without limitation consequential or incidental damages. "Typical" parameters which may be provided in Motorola data sheets and/or specifications can and do vary in different applications and actual performance may vary over time. All operating parameters, including "Typicals" must be validated for each customer application by customer's technical experts. Motorola does not convey any license under its patent rights on the rights or other applications intended to support or sustain life, or for any other application in which the failure of the Motorola product could create a situation where personal injury or death may occur. Should Buyer purchase or use Motorola products for any such unintended or unauthorized application, Buyer shall indemnify and hold Motorola and its officers, employees, subsidiaries, and distributors harmless against all claims, costs, damages, and expenses, and reasonable attorney fees arising out of, directly or indirectly, any claim of personal injury or death associated with such unintended or unauthorized use, even if such claim alleges that Motorola was negligent regarding the design or manufacture of the part. Motorola and **(A)** are registered trademarks of Motorola, Inc. is an Equal Opportunity/Affirmative Action Employer.

How to reach us:

USA/EUROPE/Locations Not Listed: Motorola Literature Distribution; P.O. Box 5405, Denver, Colorado 80217. 1–303–675–2140 or 1–800–441–2447

Customer Focus Center: 1-800-521-6274

1–800–441–2447 4–32–1 Nishi–Gotanda, Shinagawa–ku, Tokyo, Japan. 81–3–5487–8488

 Mfax™: RMFAX0@email.sps.mot.com
 - TOUCHTONE 1–602–244–6609

 Motorola Fax Back System
 - US & Canada ONLY 1–800–774–1848

 - http://sps.motorola.com/mfax/

HOME PAGE: http://motorola.com/sps/



ASIA/PACIFIC: Motorola Semiconductors H.K. Ltd.; Silicon Harbour Centre, 2, Dai King Street, Tai Po Industrial Estate, Tai Po, N.T., Hong Kong. 852–26668334

JAPAN: Motorola Japan Ltd.; SPD, Strategic Planning Office, 141,

Mfax is a trademark of Motorola, Inc.