

BIPOLAR ANALOG INTEGRATED CIRCUIT $\mu PC1675G$

GENERAL PURPOSE WIDE BNAD AMPLIFIER

DESCRIPTION

The μ PC1675G is a silicon monolithic integrated circuit employing small package (4pins mini mold) and designed for use as a wide bnad amplifier convers from HF band to UHF band.

FEATURES

- Excellent frequency response: 1.9 GHz TYP.
 @ 3 dB down below flat gain.
- · High isolation.
- · Super small package.
- Uni- and low voltage operation : Vcc = 5 V
- Input and output matching 50 Ω .

ABSOLUTE MAXIMUM RATINGS (TA = 25 °C)

Supply Voltage	Vcc	6	V
Total Power Dissipation	PT	200	mW
Operating Temperature	T_{opt}	-40 to +85	°C
Storage Temperature	Tstg	-55 to +150	°C

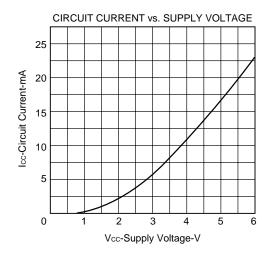
ELECTRICAL CHARACTERISTICS (TA = 25 °C, Vcc = 5 V)

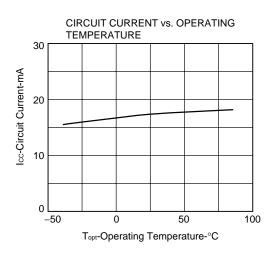
			,				
CHARACTERISTIC	SYMBOL	MIN.	TYP.	MAX.	UNIT	TEST CONDITIONS	
Circuit Current	Icc	12	17	22	mA	No Signal	
Power Gain	G₽	10	12	14	dB	f = 0.5 GHz	
Noise Figure	NF		5.5	7.0	dB	f = 0.5 GHz	
Upper Limit Operating Frequency	fu	1.6	1.9		GHz	3 dB down below flat gain	
Isolation	ISL	21	25		dB	f = 0.5 GHz	
Input Return Loss	RLin	9	12		dB	f = 0.5 GHz	
Output Return Loss	RLout	8	11		dB	f = 0.5 GHz	
Maximum Output Level	Po	2	4		dBm	f = 0.5 GHz, Pin = 0 dBm	

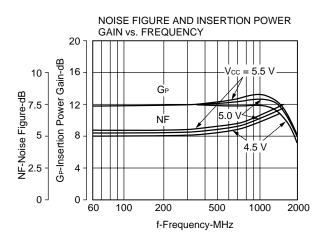
NEC cannot assume any responsibility for any circuits shown or represent that they are free from patent infringement.

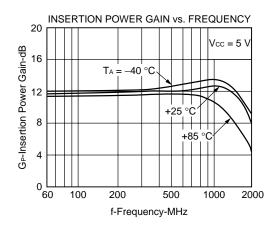


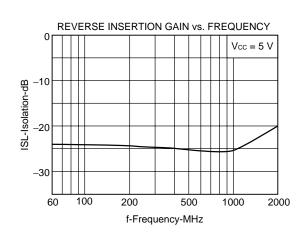
TYPICAL CHARACTERISTICS (TA = 25 °C)

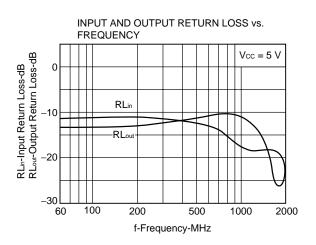




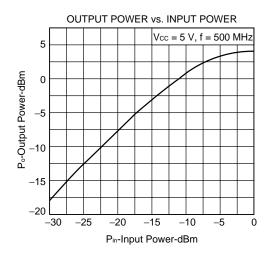


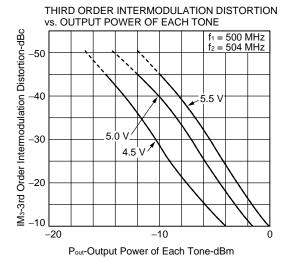












S-PARAMETER

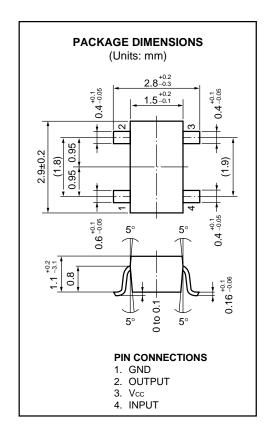
Vcc = 5 V, Zo = 50

f (MHz)	S ₁₁	∠ S ₁₁	S ₂₁	∠ S 21	S ₁₂	∠ S ₁₂	S ₂₂	∠ S ₂₂
100	0.284	-27.1	3.853	-33.8	0.065	-27.0	0.225	159.1
200	0.287	-55.4	3.877	-67.6	0.064	-51.4	0.235	95.7
400	0.270	-114.3	3.933	-135.5	0.059	-98.3	0.266	15.6
600	0.228	-173.0	4.039	155.7	0.054	-142.3	0.294	-60.1
800	0.178	132.5	4.167	85.3	0.052	177.3	0.305	-134.3
1000	0.136	85.8	4.239	12.8	0.053	138.4	0.283	151.9
1200	0.120	46.0	4.160	-61.0	0.060	97.5	0.229	80.2
1400	0.122	3.6	3.894	-135.0	0.068	53.3	0.156	13.3
1600	0.124	-45.4	3.512	152.1	0.078	6.4	0.084	-40.9
1800	0.114	-98.5	3.083	81.2	0.088	-42.4	0.048	-56.1
2000	0.085	-55.6	2.661	12.1	0.098	-92.6	0.067	-75.0

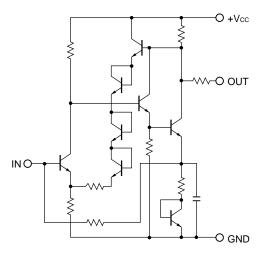
3



PACKAGE DIMENSIONS



EQUIVALENT CIRCUIT



[MEMO]

[MEMO]

[MEMO]

No part of this document may be copied or reproduced in any form or by any means without the prior written consent of NEC Corporation. NEC Corporation assumes no responsibility for any errors which may appear in this document.

NEC Corporation does not assume any liability for infringement of patents, copyrights or other intellectual property rights of third parties by or arising from use of a device described herein or any other liability arising from use of such device. No license, either express, implied or otherwise, is granted under any patents, copyrights or other intellectual property rights of NEC Corporation or others.

While NEC Corporation has been making continuous effort to enhance the reliability of its semiconductor devices, the possibility of defects cannot be eliminated entirely. To minimize risks of damage or injury to persons or property arising from a defect in an NEC semiconductor device, customers must incorporate sufficient safety measures in its design, such as redundancy, fire-containment, and anti-failure features.

NEC devices are classified into the following three quality grades:

"Standard", "Special", and "Specific". The Specific quality grade applies only to devices developed based on a customer designated "quality assurance program" for a specific application. The recommended applications of a device depend on its quality grade, as indicated below. Customers must check the quality grade of each device before using it in a particular application.

Standard: Computers, office equipment, communications equipment, test and measurement equipment, audio and visual equipment, home electronic appliances, machine tools, personal electronic equipment and industrial robots

Special: Transportation equipment (automobiles, trains, ships, etc.), traffic control systems, anti-disaster systems, anti-crime systems, safety equipment and medical equipment (not specifically designed for life support)

Specific: Aircrafts, aerospace equipment, submersible repeaters, nuclear reactor control systems, life support systems or medical equipment for life support, etc.

The quality grade of NEC devices is "Standard" unless otherwise specified in NEC's Data Sheets or Data Books. If customers intend to use NEC devices for applications other than those specified for Standard quality grade, they should contact an NEC sales representative in advance.

Anti-radioactive design is not implemented in this product.

M4 96.5