MECL PLL COMPONENTS

÷126/128, ÷254/256

LOW POWER



1.1 GHz Low Power Dual Modulus Prescaler

The MC12058 is a low power ÷126/128, ÷254/256 dual modulus prescaler. Motorola's advanced Bipolar MOSAIC™ V technology is utilized to achieve low power dissipation of 3.0 mW at a minimum supply voltage of 2.7 V. The MC12058 can be operated down to a minimum supply voltage of 2.7 V required for battery operated portable systems.

On-chip output termination provides 250 µA (typical) output current to drive a 8.0 pF (typical) high impedance load. The Divide Ratio Control input, SW, permits selection of divide ratio as desired. A HIGH on SW selects ÷126/128; an OPEN on SW selects ÷254/256. The Modulus Control input, MC, selects the proper divide number after SW has been biased to select the desired divide ratio.

- 1.1 GHz Toggle Frequency
- Supply Voltage 2.7 to 5.5 V
- Low Power 1.1 mA Typical at V_{CC} = 3.0 V
- Operating Temperature Range of -40 to 85°C
- On–Chip Output Termination

MOSAIC V is a trademark of Motorola

FUNCTIONAL TABLE

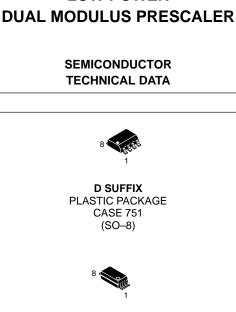
SW	МС	Divide Ratio
н	н	126
Н	L	128
L	н	254
L	L	256

NOTES: 1. SW: $H = V_{CC}$, L = Open. A logic L can also be applied by grounding this pin, but this is not recommended due to increased power consumption. 2. MC: H = 2.0 V to V_{CC}, L = GND to 0.8 V.

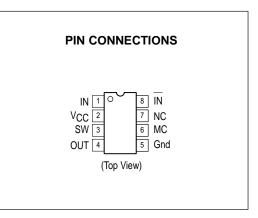
MAXIMUM RATINGS

Characteristic	Symbol	Range	Unit
Power Supply Voltage, Pin 2	VCC	-0.5 to 7.0	Vdc
Operating Temperature Range	TA	-40 to 85	°C
Storage Temperature Range	T _{stg}	-65 to 150	°C
Modulus Control Input, Pin 6	MC	–0.5 to V _{CC}	Vdc
Maximum Output Current, Pin 4	IO	4.0	mA

NOTE: ESD data available upon request.



SD SUFFIX PLASTIC PACKAGE CASE 940 (SSOP-8)



ORDERING INFORMATION

Device	Operating Temp Range	Package	
MC12058D	T _A = – 40° to +85°C	SO–8	
MC12058SD	$ A = 40 \ 10 \ 405 \ C$	SSOP-8	

Characteristic		Symbol	Min	Тур	Max	Unit
Toggle Frequency (Sine Wave Input)		ft	0.1	1.4	1.1	GHz
Supply Current Output (Pin 2)		ICC	-	1.1	2.0	mA
Modulus Control Input HIGH (MC)		V _{IH1}	2.0	-	V _{CC} + 0.5	V
Modulus Control Input LOW (MC)		VIL1	Gnd	-	0.8	V
Divide Ratio Control Input HIGH (SW)		V _{IH2}	V _{CC} - 0.5	VCC	V _{CC} + 0.5	V
Divide Ratio Control Input LOW (SW)		V _{IH2}	Open	Open	Open	-
Output Voltage Swing (Note 1)		Vout	0.8	1.1	-	V _{pp}
Modulus Setup Time MC to OUT at 1100 MHz		tset	-	11	16	ns
Input Voltage Sensitivity	250–1100 MHz 100–250 MHz	V _{in}	100 400	-	1000 1000	mVpp

NOTE: Assumes 8.0 pF high impedance load.



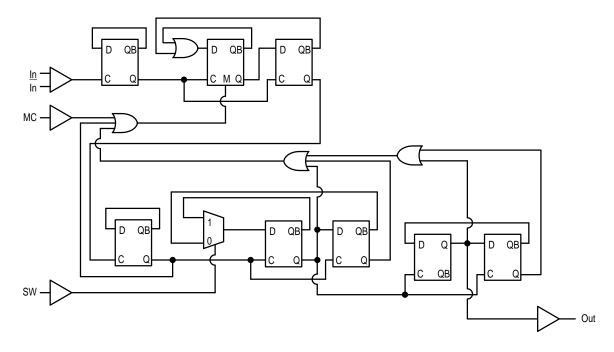
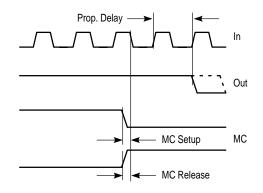
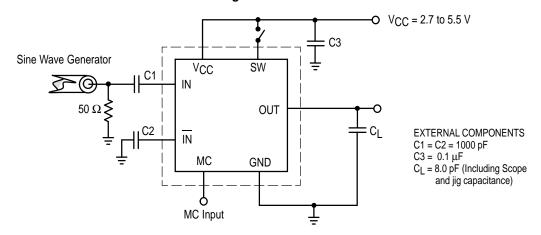


Figure 2. Modulus Setup Time



Modulus setup time MC to out is the MC setup or MC release plus the prop delay.





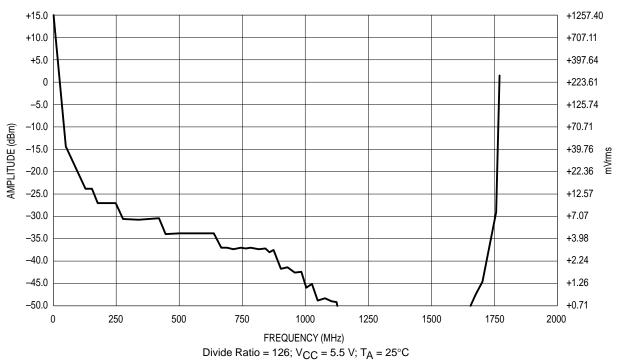
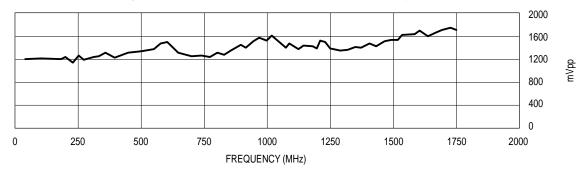


Figure 4. Input Signal Amplitude versus Input Frequency





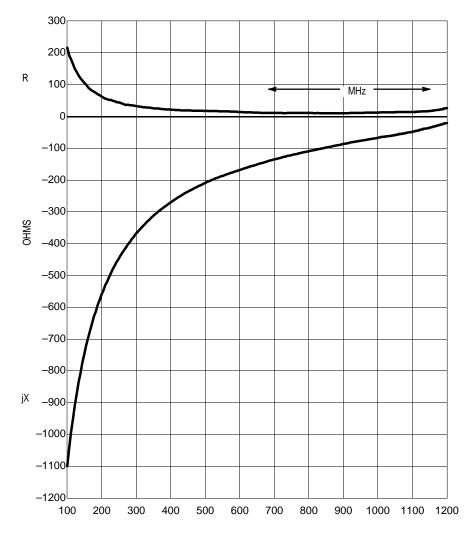
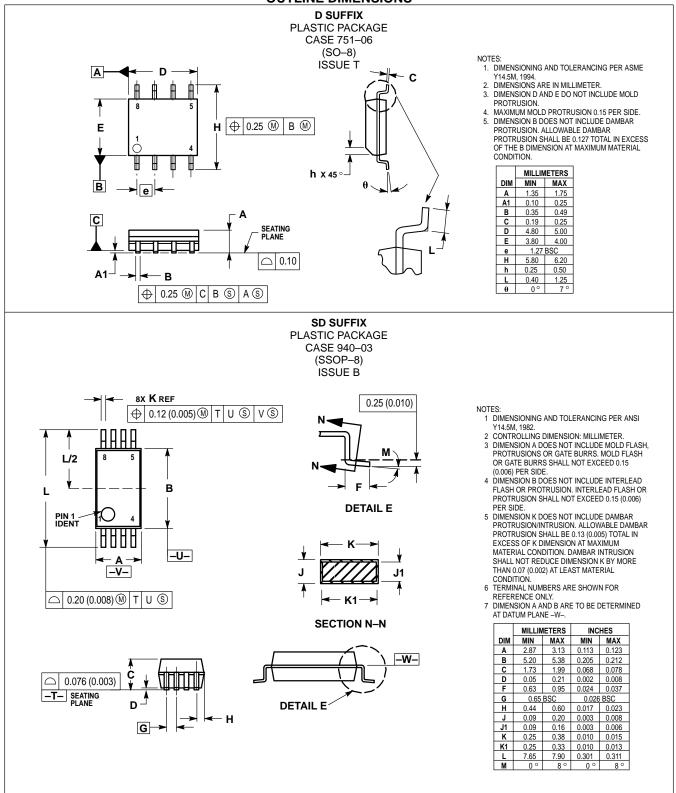


Figure 6. Typical Input Impedance versus Input Frequency





Motorola reserves the right to make changes without further notice to any products herein. Motorola makes no warranty, representation or guarantee regarding the suitability of its products for any particular purpose, nor does Motorola assume any liability arising out of the application or use of any product or circuit, and specifically disclaims any and all liability, including without limitation consequential or incidental damages. "Typical" parameters which may be provided in Motorola data sheets and/or specifications can and do vary in different applications and actual performance may vary over time. All operating parameters, including "Typicals" must be validated for each customer application by customer's technical experts. Motorola does not convey any license under its patent rights nor the rights of others. Motorola products are not designed, intended, or authorized for use as components in systems intended for surgical implant into the body, or other applications intended to support or sustain life, or for any other application in which the failure of the Motorola product cate a situation where personal injury or death may occur. Should Buyer purchase or use Motorola products for any such unintended or unauthorized application, Buyer shall indemnify and hold Motorola and its officers, employees, subsidiaries, affiliates, and distributors harmless against all claims, costs, damages, and expenses, and reasonable attorney fees arising out of, directly or indirectly, any claim of personal injury or death associated with such unintended or unauthorized use, even if such claim alleges that Motorola was negligent regarding the design or manufacture of the part. Motorola and (A) are registered trademarks of Motorola, Inc. is an Equal Opportunity/Affirmative Action Employer.

How to reach us: USA/EUROPE/Locations Not Listed: Motorola Literature Distribution; P.O. Box 5405, Denver, Colorado 80217. 1–303–675–2140 or 1–800–441–2447

Customer Focus Center: 1-800-521-6274

-2447 4–32–1 Nishi–Gotanda, Shagawa–ku, Tokyo, Japan. 03–5487–8488

JAPAN: Nippon Motorola Ltd.: SPD, Strategic Planning Office, 141,

 Mfax™: RMFAX0@email.sps.mot.com
 - TOUCHTONE 1–602–244–6609

 Motorola Fax Back System
 - US & Canada ONLY 1–800–774–1848

 - http://sps.motorola.com/mfax/

HOME PAGE: http://motorola.com/sps/



ASIA/PACIFIC: Motorola Semiconductors H.K. Ltd.; 8B Tai Ping Industrial Park, 51 Ting Kok Road, Tai Po, N.T., Hong Kong. 852–26629298

 \diamond

Mfax is a trademark of Motorola, Inc.