
Crimping Contact Directly Mounted on Board

MDF12,MDF27 Series



■Features

1. Cable Direct Mounting Service Improved

The existing cable core soldered directly on the board is remade into the crimping contact, which can enhance the service efficiency and the reliability.

- Achieves pre-soldering fixation according to the board pre-fixed style, and enhances the service efficiency.
- Accepts a load to the cable at the contact, and prevents contact wire cutting.

2. Cable Lateral Unreeling Possible

The cable can be unreeled lateral to the board by using the angle type MDF27.

3. Current Capacity Secured Corresponding to Thick Cable

The cable size corresponds to AWG22 to 14, while AWG14 secures 15A current capacity. In addition, since the contacts are provided corresponding to UL1007 and UL1015 jackets, the contact can be chosen according to applications.

■Applications

Various kinds of electronic equipment power supplies, etc.

■Product Specifications

Destin a	Current rating Note 1	AWG 14:15A AWG 16:10A AWG 18:9A	Operating Temperature Range Operating Moisture Range	-35 to +85°C(Note 2) 20 to 80%
Rating		AWG 20: 5A	Storago Tomporaturo Pongo	-10 to ⊥60°C
		AWG 22: 5A	Storage Temperature Range	
	Voltage rating	300V AC	Storage Moisture Range	40 to 70%

Item	Specification	Condition	
1. Contact Resistance	15m ohms max.	100mA	
2. Vibration	No damage, cracks, or parts looseness.	Frequency: 10 to 55 Hz, single amplitude of 0.75 mm, 2 hours in each of the 3 directions.	
3. Humidity (Steady state)	No damage, cracks, or parts looseness.	96 hours at temperature of 40°C and humidity of 90% to 95%	
4. Temperature Cycle	No damage, cracks, or parts looseness.	(-55°C: 30 minutes-> 5 to 35°C: 10 minutes-> 85°C: 30 minutes-> 5 to 35°C: 10 minutes) 5cycles	
E. Danistanas ta Caldarina haat	No. defendation of a constant official and formation	Flow: 250°C for 10 seconds	
5. Resistance to Soldering heat	No deformation of components affecting performance.	Manual soldering: 300℃ for 3 seconds	

Note 1: Includes temperature rise caused by current flow.

Note 2: The term "storage" refers to products stored for long period of time prior to mounting and use. Operating Temperature Range and Humidity range covers non conducting condition of installed connectors in storage, shipment or during transportation.

■Material

Product	Part	Material	Finish	
Crimping Contact for Plug	Terminal	Brass	Tin plated	

Note: The whisker method is implemented for the tin plating.

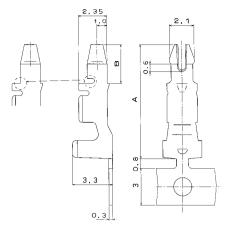
■Ordering Information

●Contact

 $\frac{\mathsf{MDF}}{\mathbf{0}} \; \frac{12}{\mathbf{0}} \; \frac{\mathsf{A}}{\mathbf{0}} \; - \; \frac{1822}{\mathbf{0}} \; \frac{\mathsf{PCF}}{\mathbf{0}}$

Series Name: MDF	Applicable Cable Size
2 Series No.	1822: AWG18 to 22
12: Vertical type	1416: AWG14 to 16
27: Horizontal type	Packaging Type
3 Cable Type	PCF : Plug contact / reel
Blank : UL1007	PC : Plug contact / bag
A : UL1015	

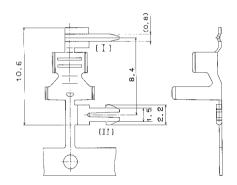
■MDF12 Series



Nista.	A 1 A	101	4 4	\sim
Note:	AV	v G I	4- I	O

Part Number	CL No.	Applicable Cable		Packaging Type	A Size	B Size
Fait Number	OL IVO.	AWG	Jacket Diameter	rackaging Type	A SIZE	D SIZE
MDF12 -1822PCF	547-0196-9	AWG 18	1.5mm to	5,000		
MDF12 -1822PC	547-0221-4	to	2.2mm	100	9.4	3.2
MDF12A-1822PCF	547-0208-6	AWG 22	2.1mm to	3,500	3.4	3.2
MDF12A-1822PC	547-0222-7	AWG 22	2.9mm	100		
MDF12 -1416PCF	547-0209-9	AWG 14	2.4mm to	2,500		
MDF12 -1416PC	547-0223-0	to	2.7mm	100	11.2	3.6
MDF12A-1416PCF	547-0210-8	AWG 16	2.6mm to	2,500	111.2	3.6
MDF12A-1416PC	547-0224-2	AVVG 16	3.6mm	100		

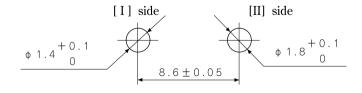
■MDF27 Series



Part Number	OL No	Applicable Cable		De de die Terre	
Part Number	CL No.	AWG	Jacket Diameter	Packaging Type	
MDF27 -1822PCF	547-0286-0	AWG 18	1.5mm to	5000	
MDF27 -1822PC		to	2.2mm	100	
MDF27A-1822PCF	547-0288-5	AWG 22	2.1mm to	3500	
MDF27A-1822PC		AVVG 22	2.9mm	100	
MDF27 -1416PCF	547-0294-8	AWG 14	2.4mm to	2500	
MDF27 -1416PC			2.7mm	100	
MDF27A-1416PCF	547-0296-3	to AWG 16	2.6mm to	2500	
MDF27A-1416PC		AVVG 16	3.6mm	100	

● Applicable Board Thickness: 1.6

PCB mounting pattern



● Applicable Cable (Tin Plating Annealed Copper Wire)

Strip Length 3.3 to 4.2mm

Conductor Size (Wire Construction)
AWG 14 (41 cores./0.25mm)
AWG 16 (41 cores./0.254mm)
AWG 18 (34 cores./0.18mm)
AWG 20 (21 cores./0.18mm)
AWG 22 (17 cores./0.16mm)

Note: If other cables are used instead of the applicable cable, contact Hirose sales department.

●Applicable Crimping Tool

• •	. •		
Туре	Part Number	CL No.	Applicable Contact
	AP105-MDF12-1822P	901-4514-0	MDF12 -1822PCF
	AP105-MDF12A-1822P	901-4515-2	MDF12A-1822PCF
	AP105-MDF12-1416P		MDF12 -1416PCF
Applicator	AP105-MDF12A-1416P	901-4533-4	MDF12A-1416PCF
Арріісатої	AP105-MDF27-1822P		MDF27 -1822PCF
	AP105-MDF27A-1822P		MDF27A-1822PCF
	AP105-MDF27-1416P		MDF27 -1416PCF
	AP105-MDF27A-1416P		MDF27A-1416PCF
Pres Main Unit	CM-105	901-0005-4	
	MDF12 -TA1822HC	550-0238-0	MDF12 -1822PC
	MDF12A-TA1822HC	550-0239-2	MDF12A-1822PC
	MDF12 -TA1416HC		MDF12 -1416PC
Manual Crimping Tool	MDF12A-TA1416HC	550-0237-7	MDF12A-1416PC
Manual Crimping Tool	HT104/MDF27-1822P		MDF27 -1822PC
	MDF27A-TA1822HC		MDF27A-1822PC
	MDF27 -TA1416HC		MDF27 -1416PC
	MDF27A-TA1416HC		MDF27A-1416PC

Note 1. If a trouble has occurred due to other tools, which are not designated by Hirose, Hirose won't guarantee any product. Note 2. If products with no CL No. are ordered, consult HRS sales department.

● Precautions

1. Recommended Soldering Condition (DIP) Flow: 250°C for 3 seconds	
	Manual soldering: 290℃ for 3 seconds
	■ After the soldering process, if a load is applied to the cable where the connector and the cable
	contains heat, the jacket retaining area will be easily loosened. Be sure to carry out the post-
	soldering operation after the connector returns to the room temperature.
2. Cleaning Condition	Refer to Nylon Connector Use Hand book.
	Don't use a solvent such as trichloroethane, which degrades the cable jacket.In addition, avoid heat cleaning by solvent.
3. Connection Condition	Refer to Nylon Connector Use Hand book.